# APPENDIX II RESULTS OF THE ONLINE CONSULTATION

# TABLE OF CONTENTS

Introduction25
Respondents' profile
Graphic presentation of the results27
Question 1
Question 2
Question 3
Question 4
Question 5
Question 6
Question 7
Question 8
Question 945
Question 10
Question 11
Question 11b52
Question 12
Question 13
Question 14
Question 15

## **INTRODUCTION**

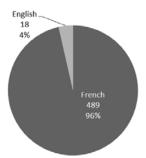
This document presents the results of the online consultation conducted by the Committee on Citizen Relations as part of a self-initiated order on women's place in politics.<sup>1</sup> The Québec public was invited to participate in the consultation held from November 9 to December 31, 2017. In all, 507 persons completed the entire questionnaire.

## RESPONDENTS' PROFILE



#### NUMBER AND DISTRIBUTION OF RESPONDENTS BY SEX

NUMBER AND DISTRIBUTION OF RESPONDENTS BY LANGUAGE USED TO COMPLETE THE QUESTIONNAIRE



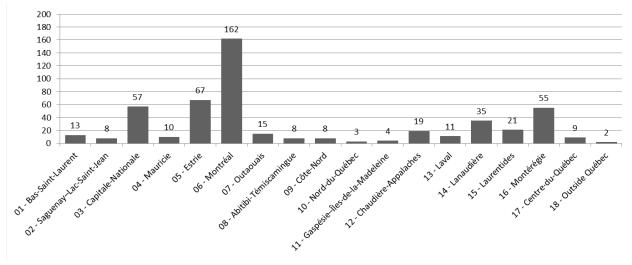
		French	English	Total
Deenendente	Number	489	18	507
Respondents	%	96.0	4.0	100.0

<sup>1</sup> The information and documents related to the self-initiated order are available online at <u>http://www.assnat.qc.ca/en/travaux-parlementaires/commissions/crc/mandats/Mandat-34995/index.html</u>.

		Under 18	18 to 29	30 to 39	40 to 49	50 to 59	60 and older	Total
Women	Number	0	98	101	91	70	85	445
	%	0.0	22.0	22.7	20.4	15.7	19.1	100.0
Men	Number	1	18	14	10	8	11	62
	%	1.6	29.0	22.6	16.1	12.9	17.7	100.0

## NUMBER AND DISTRIBUTION OF RESPONDENTS BY SEX AND AGE GROUP

## NUMBER OF RESPONDENTS BY REGION



## ASPIRING WOMEN CANDIDATES' PROFILE

The participants in the online consultation were invited to indicate whether they were considering running for office in an election (see Question 3).

Women respondents who chose the provincial electoral level are considered to be potential candidates for elections in Québec. In the analysis of the results, their answers have been included in the comparative benchmarks.

		Under 18	18 to 29	30 to 39	40 to 49	50 to 59	60 and older	Total
Aspiring women candidates	Number	0	31	28	21	9	1	90
	%	0.0	34.4	31.1	23.3	10.0	1.1	100.0

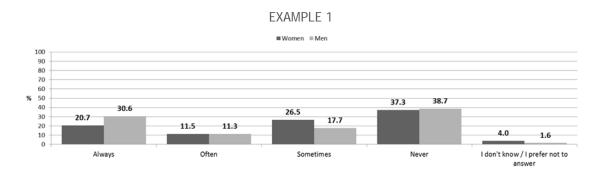
		NOMEN CANDIDATES	
	/ 10/ 11/11/0 /	COMEN COMPLEXIES	DI MOL ONOOI

# GRAPHIC PRESENTATION OF THE RESULTS

Below is an overview of the graphic presentation of the results of the online consultation.

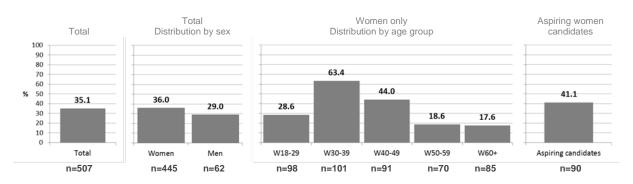
For each question, the answers of the women are compared with those of the men. For instance, Example 1 shows that

- 20.7% of the 445 women answered "always";
- 30.6% of the 62 men answered "always".



For certain questions, the results have been presented by statement and according to the respondents' profile. For instance, Example 2 shows that

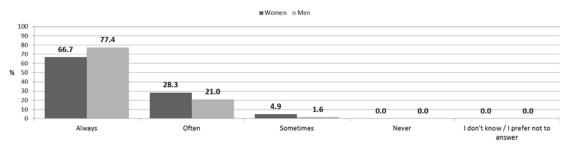
- 35.1% of all 507 respondents selected statement X;
- 29% of the 62 men selected statement X;
- 63.4% of the 101 women between 30 and 39 years old selected statement X;
- 41.1% of the 90 aspiring women candidates selected statement X.



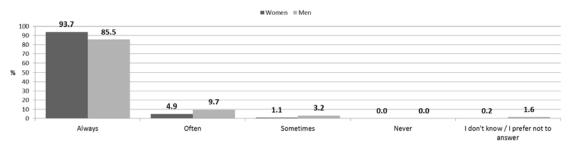
## EXAMPLE 2 RESULTS FOR STATEMENT X

Indicate whether the following statements apply to you.

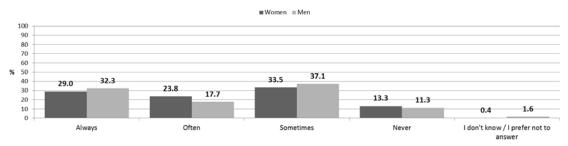
## a) I'm interested in political news



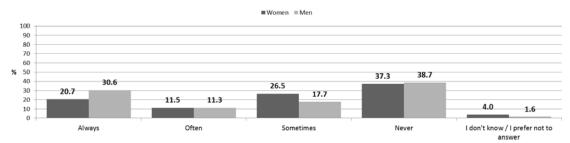
## b) I vote in elections or I will vote once I have the right to do so



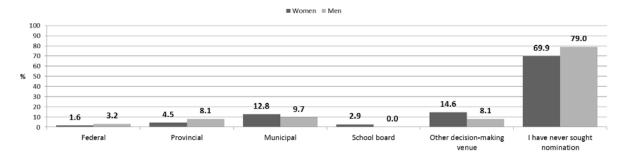
## c) I participate in political activities (meetings, conferences, collective action, etc.)



#### d) I am involved in a political party (member, activist, etc.)

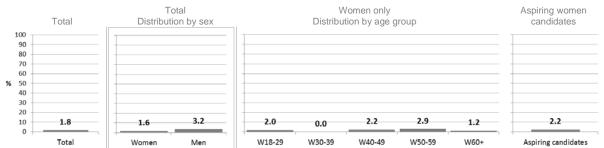


I have run for nomination or been a candidate in an election. Check all applicable electoral levels.

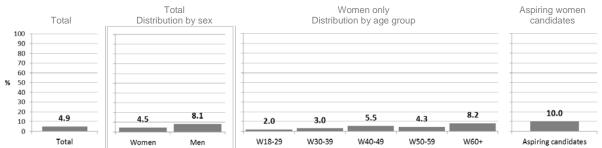


# QUESTION 2 - RESULTS BY ELECTORAL LEVEL AND PROFILE

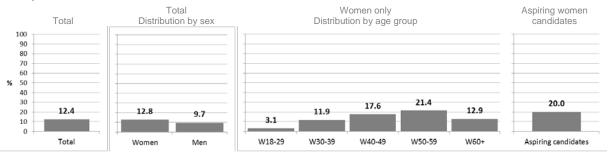
Federal



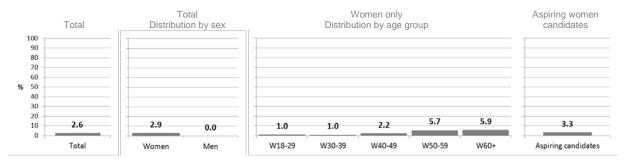
#### Provincial



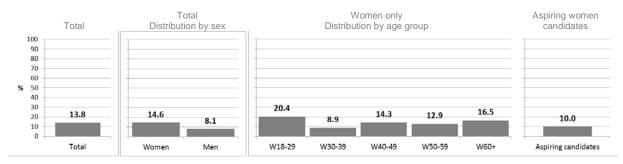
### Municipal



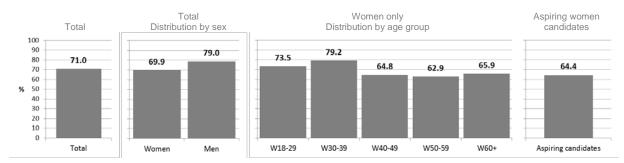
## School board



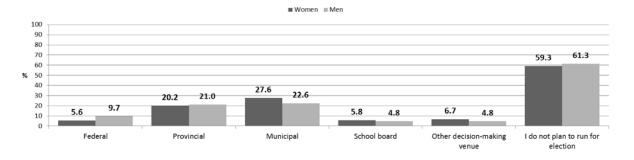
Other decision-making venue



I have never sought nomination

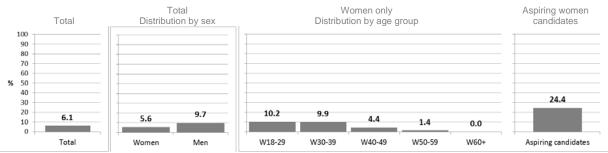


I plan to run for election in the short, medium or long term. Check all applicable electoral levels.

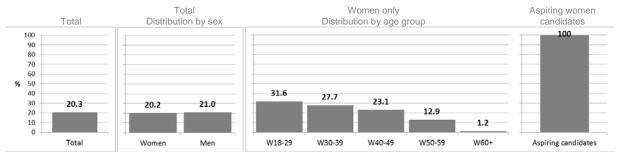


# QUESTION 3 - RESULTS BY ELECTORAL LEVEL AND PROFILE

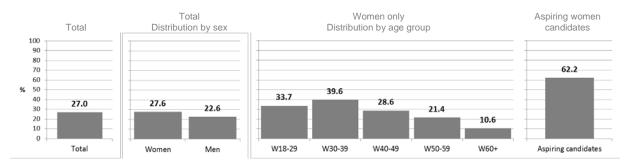
Federal



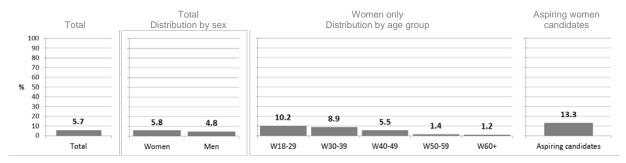
### Provincial



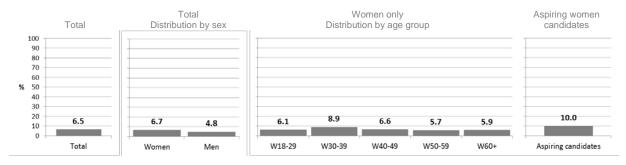
#### Municipal



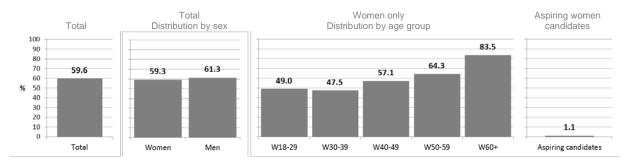
## School board



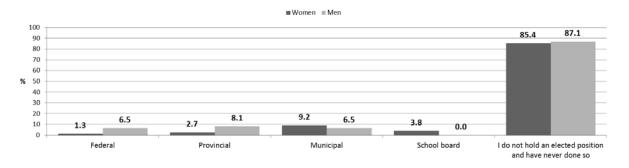
## Other decision-making venue



I do not plan to run for election

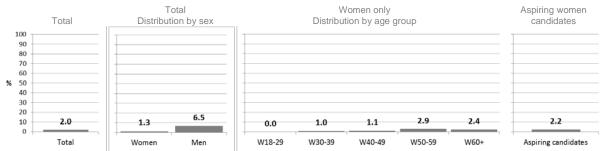


I currently hold an elected position or have done so in the past. Check all applicable electoral levels.

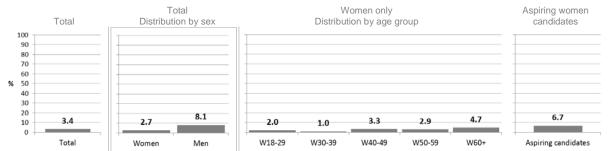


# QUESTION 4 - RESULTS BY ELECTORAL LEVEL AND PROFILE

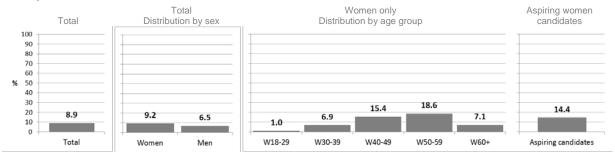
Federal



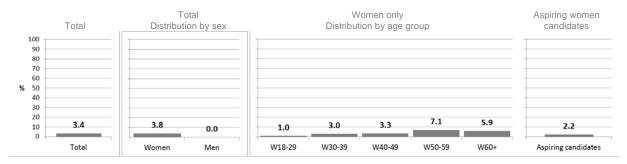
#### Provincial



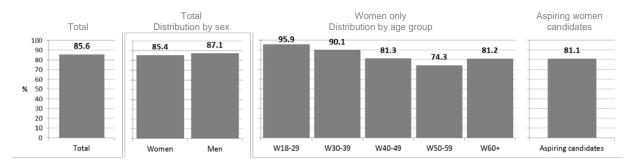
#### Municipal



## School board

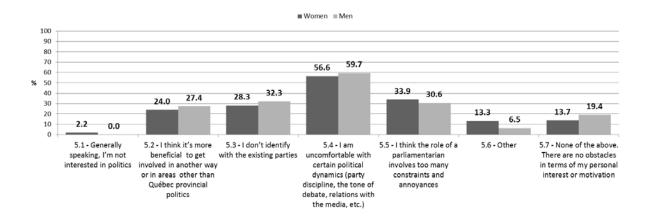


### I do not hold an elected position and have never done so

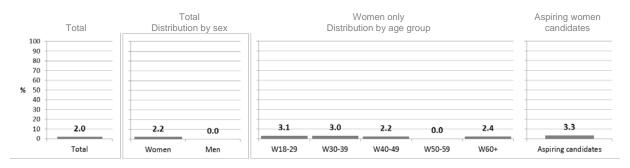


In terms of your personal interest and motivation:

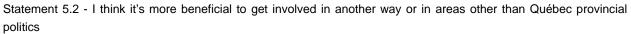
What deters you from or makes you hesitant about entering provincial politics in Québec? Check all statements that apply to you.

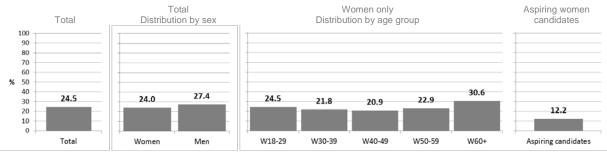


# QUESTION 5 - RESULTS BY STATEMENT AND PROFILE

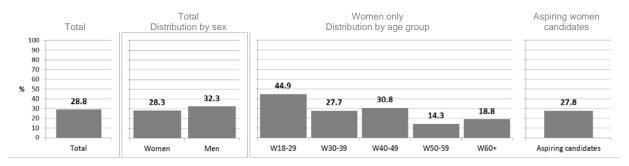


#### Statement 5.1 - Generally speaking, I'm not interested in politics

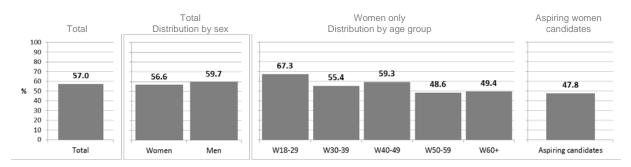




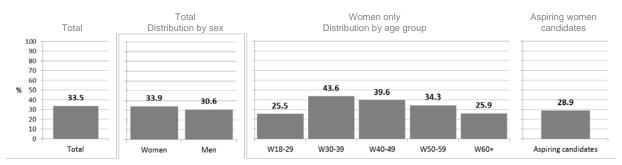
### Statement 5.3 - I don't identify with the existing parties



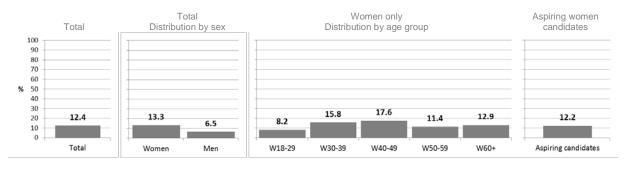
Statement 5.4 - I am uncomfortable with certain political dynamics (party discipline, the tone of debate, relations with the media, etc.)



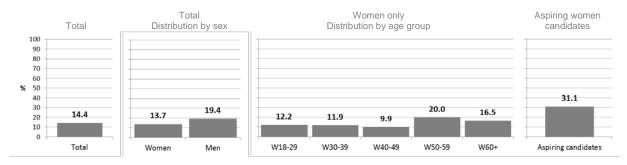
#### Statement 5.5 - I think the role of a parliamentarian involves too many constraints and annoyances



## Statement 5.6 - Other

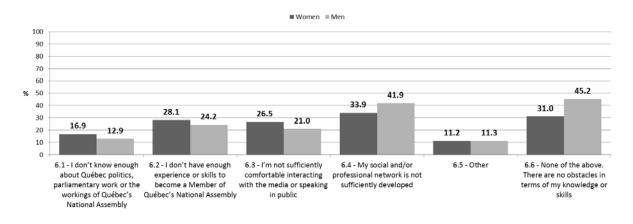


## Statement 5.7 - None of the above. There are no obstacles in terms of my personal interest or motivation

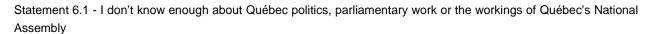


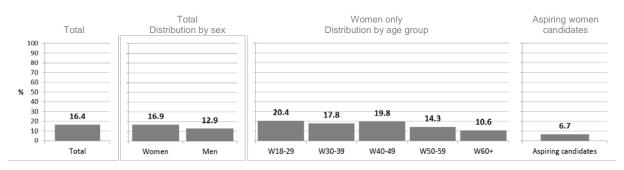
In terms of knowledge and abilities:

What would prevent you from or make you hesitant about entering provincial politics in Québec? Check all statements that apply to you.

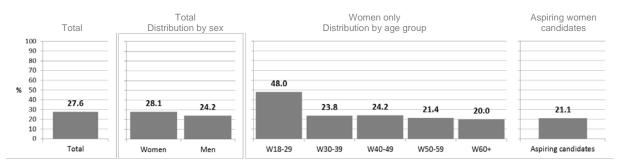


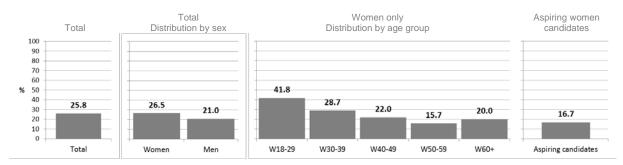
# QUESTION 6 - RESULTS BY STATEMENT AND PROFILE





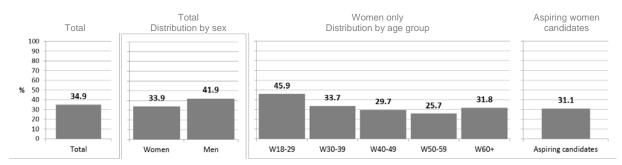
#### Statement 6.2 - I don't have enough experience or skills to become a Member of Québec's National Assembly



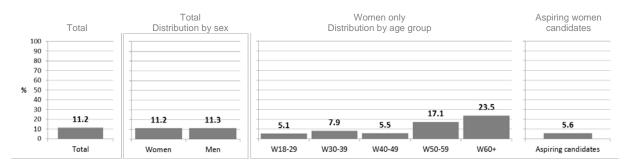


### Statement 6.3 - I'm not sufficiently comfortable interacting with the media or speaking in public

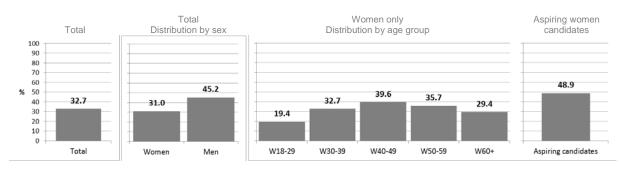




#### Statement 6.5 - Other

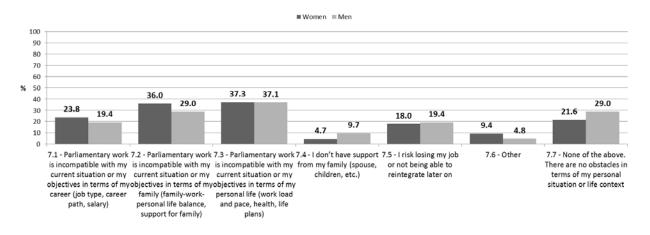


#### Statement 6.6 - None of the above. There are no obstacles in terms of my knowledge or skills



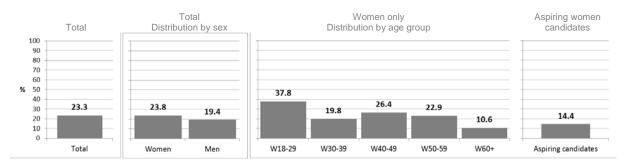
In terms of your personal situation and life context:

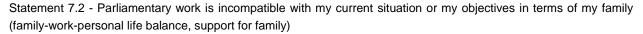
What would prevent you from or make you hesitant about entering provincial politics in Québec? Check all statements that apply to you.

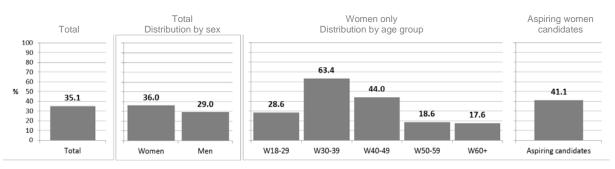


# QUESTION 7 - RESULTS BY STATEMENT AND PROFILE

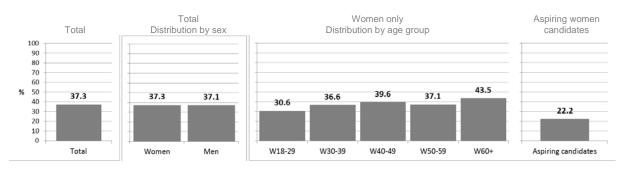
Statement 7.1 - Parliamentary work is incompatible with my current situation or my objectives in terms of my career (job type, career path, salary)



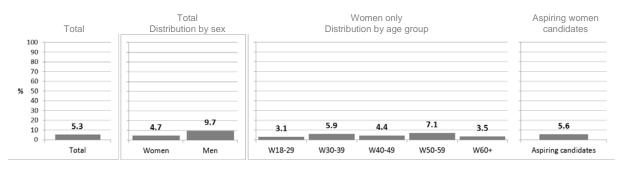




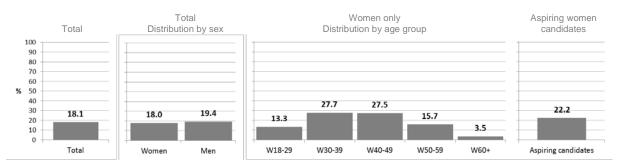
# Statement 7.3 - Parliamentary work is incompatible with my current situation or my objectives in terms of my personal life (work load and pace, health, life plans)



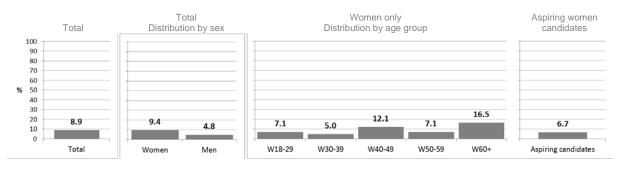
#### Statement 7.4 - I don't have support from my family (spouse, children, etc.)

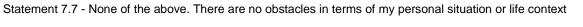


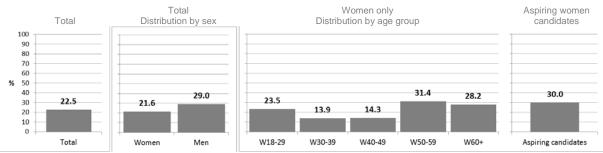
#### Statement 7.5 - I risk losing my job or not being able to reintegrate later on



#### Statement 7.6 - Other

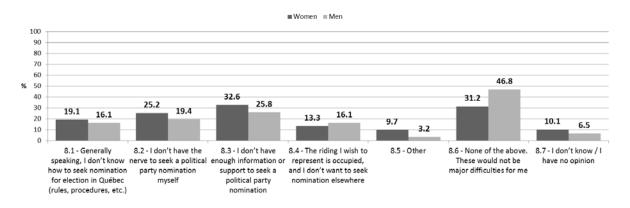






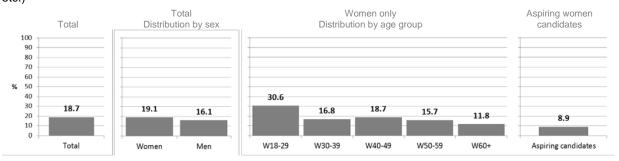
T

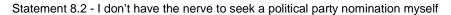
If you entered provincial politics in Québec: What difficulties do you think you would encounter in seeking nomination? Check all statements that apply to you.

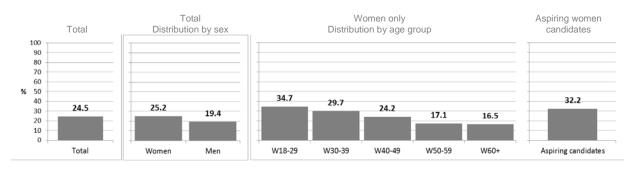


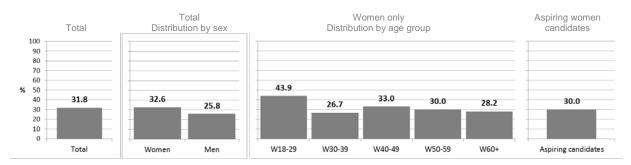
# QUESTION 8 - RESULTS BY STATEMENT AND PROFILE

Statement 8.1 - Generally speaking, I don't know how to seek nomination for election in Québec (rules, procedures, etc.)



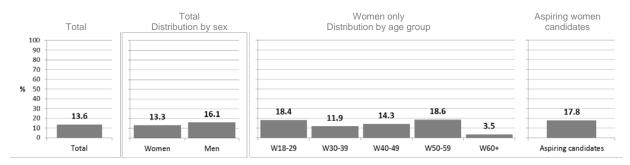




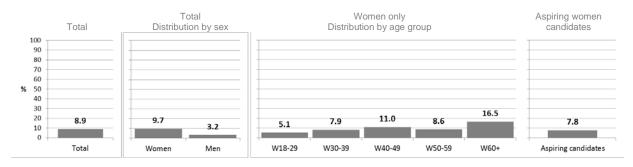


## Statement 8.3 - I don't have enough information or support to seek a political party nomination

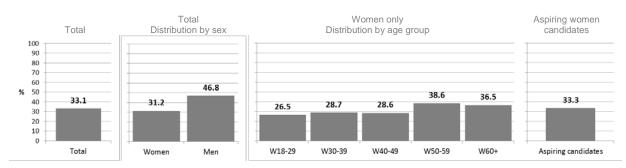
## Statement 8.4 - The riding I wish to represent is occupied, and I don't want to seek nomination elsewhere



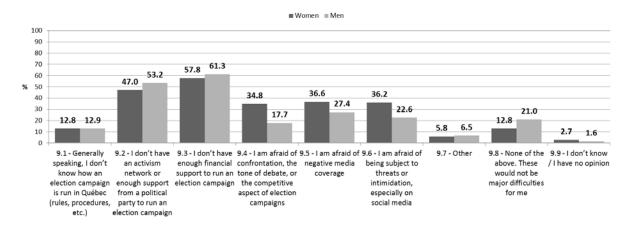
#### Statement 8.5 - Other



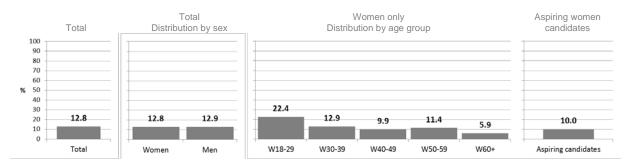
#### Statement 8.6 - None of the above. These would not be major difficulties for me



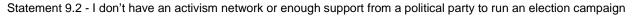
If you entered provincial politics in Québec: What difficulties do you think you would encounter during the election campaign? Check all statements that apply to you.

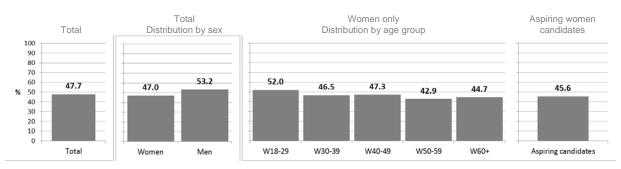


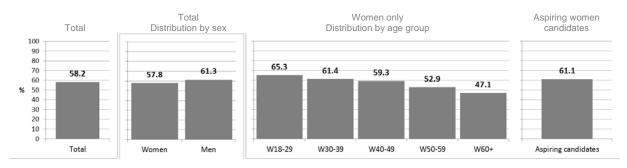
# QUESTION 9 - RESULTS BY STATEMENT AND PROFILE



## Statement 9.1 - Generally speaking, I don't know how an election campaign is run in Québec (rules, procedures, etc.)

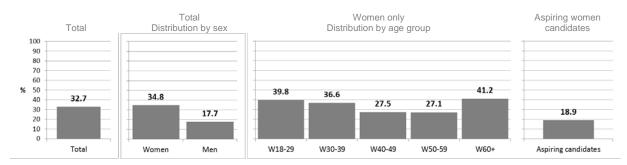




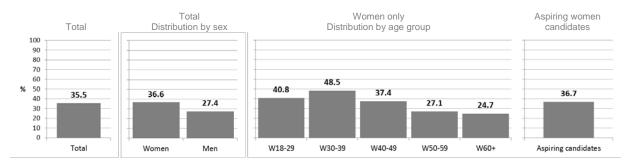


## Statement 9.3 - I don't have enough financial support to run an election campaign

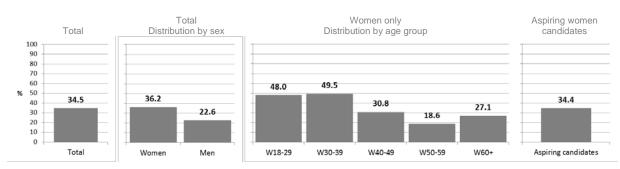
## Statement 9.4 - I am afraid of confrontation, the tone of debate, or the competitive aspect of election campaigns



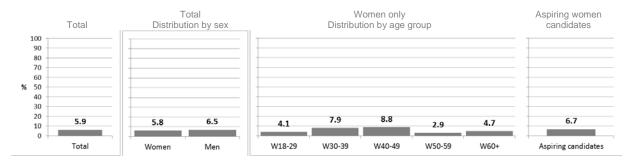
#### Statement 9.5 - I am afraid of negative media coverage

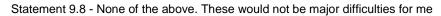


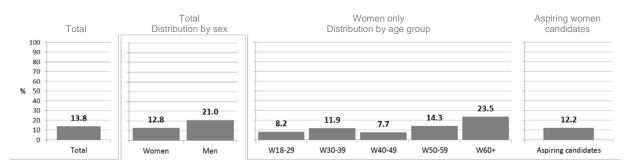
#### Statement 9.6 - I am afraid of being subject to threats or intimidation, especially on social media



## Statement 9.7 - Other



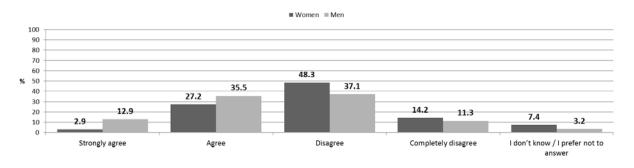




L

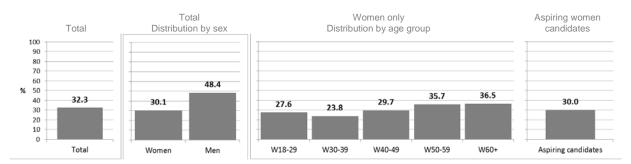
Check your level of agreement with the following statement:

"The National Assembly of Québec provides an environment that fosters gender equality."

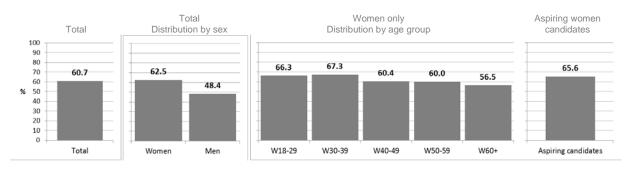


# QUESTION 10 - RESULTS BY RESPONSE CATEGORY AND PROFILE

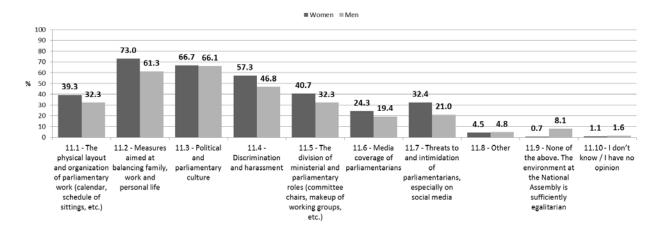
Persons who "strongly agree" or "agree" with the statement "The National Assembly of Québec provides an environment that fosters gender equality."



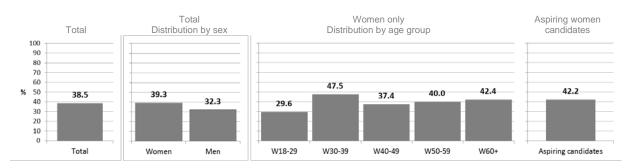
Persons who "completely disagree" or "disagree" with the statement "The National Assembly of Québec provides an environment that fosters gender equality."

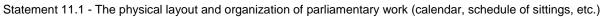


What should be looked at to strengthen gender equality in the National Assembly of Québec? Check a maximum of three priorities.

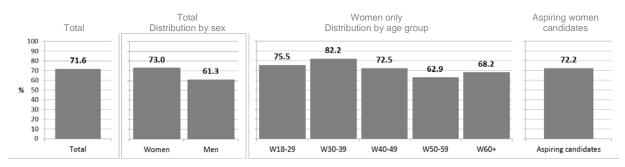


# QUESTION 11 - RESULTS BY STATEMENT AND PROFILE

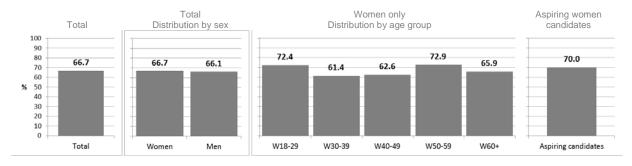




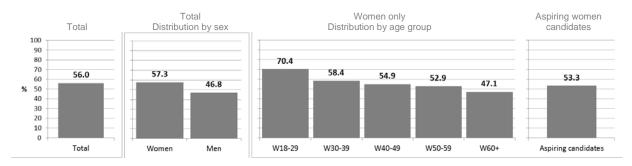
#### Statement 11.2 - Measures aimed at balancing family, work and personal life

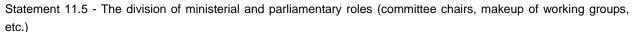


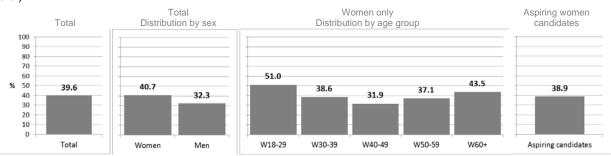
## Statement 11.3 - Political and parliamentary culture



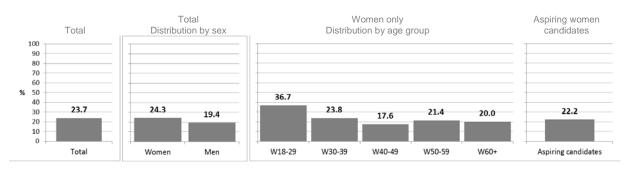


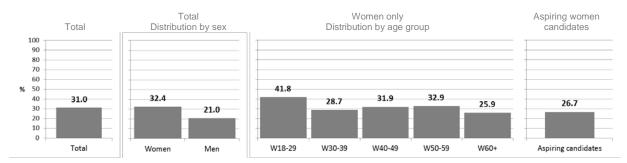






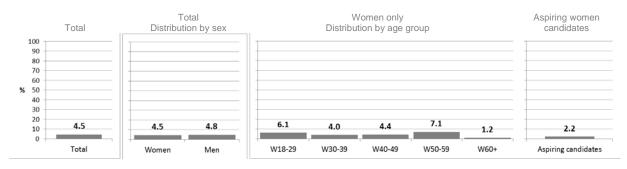
Statement 11.6 - Media coverage of parliamentarians



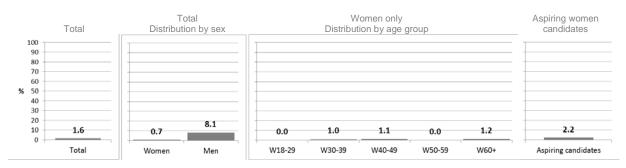


## Statement 11.7 - Threats to and intimidation of parliamentarians, especially on social media

#### Statement 11.8 - Other



#### Statement 11.9 - None of the above. The environment at the National Assembly is sufficiently egalitarian



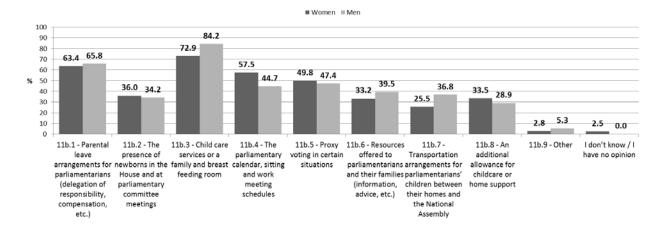
NOTE: Question 11b appeared only for persons who answered "Measures aimed at balancing family, work and personal life" to Question 11. The number of respondents was therefore lower.



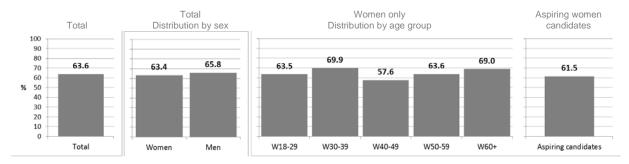
## **QUESTION 11B**

You say that family-work-life balance should be a priority for increasing gender equality at Québec's National Assembly.

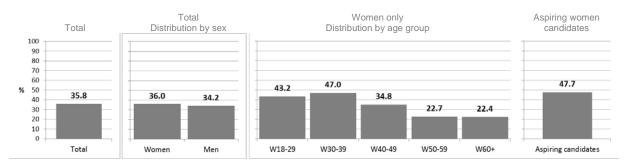
What issues should be looked at to improve the family-work-life balance at the National Assembly? Check a maximum of three priorities.



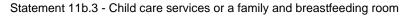
# QUESTION 11B - RESULTS BY STATEMENT AND PROFILE

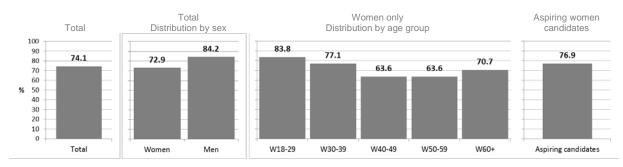


#### Statement 11b.1 - Parental leave arrangements for parliamentarians (delegation of responsibility, compensation, etc.)

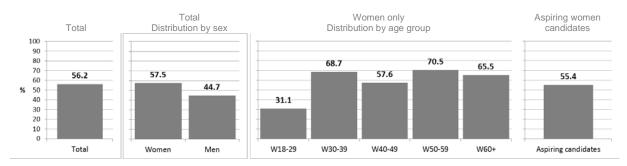


## Statement 11b.2 - The presence of newborns in the House and at parliamentary committee meetings

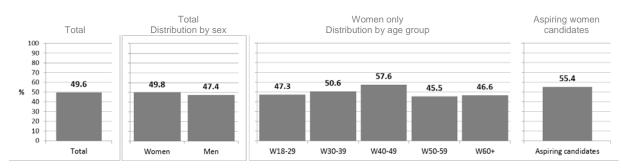


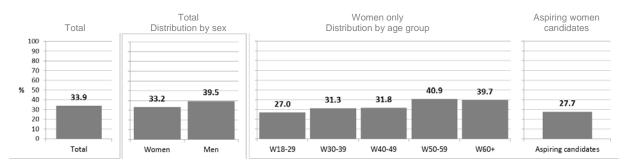


## Statement 11b.4 - The parliamentary calendar, sitting and work meeting schedules



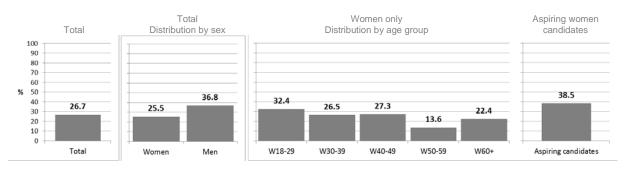
## Statement 11b.5 - Proxy voting in certain situations



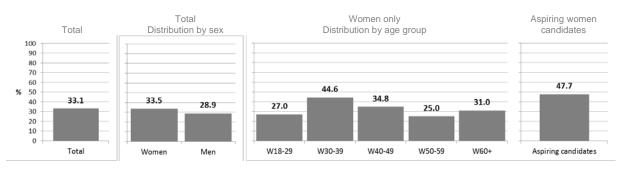


#### Statement 11b.6 - Resources offered to parliamentarians and their families (information, advice, etc.)

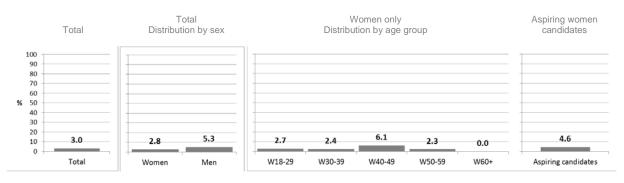
Statement 11b.7 - Transportation arrangements for parliamentarians' children between their homes and the National Assembly



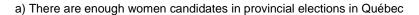
#### Statement 11b.8 - An additional allowance for child care or home support

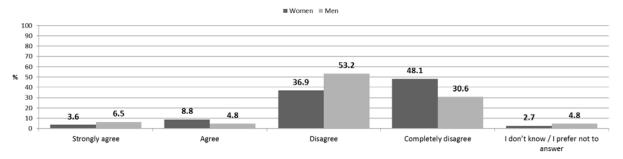


## Statement 11b.9 - Other

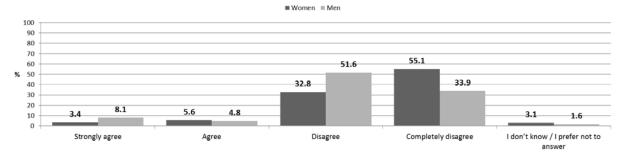


Check your level of agreement with the following statements:

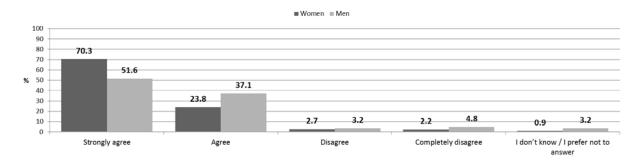


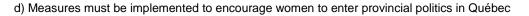


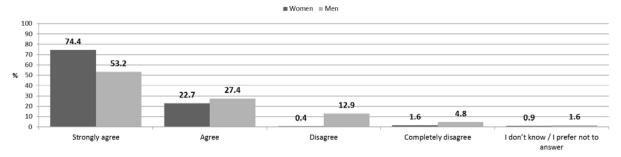
b) There are enough women Members in the National Assembly of Québec



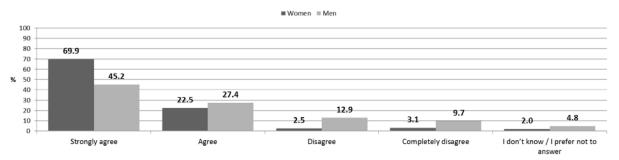
c) The representation of women in provincial politics in Québec must be treated as an important issue





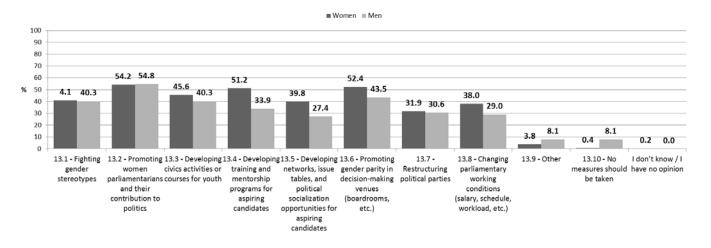


e) Targeted measures must be implemented to encourage women with diverse profiles (Aboriginal women, ethnocultural minorities, sexual minorities, young women, etc.) to enter provincial politics in Québec

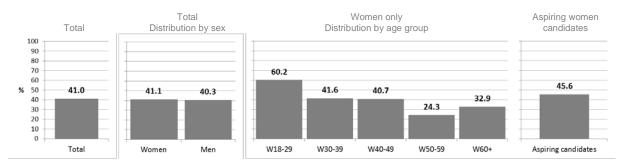


L

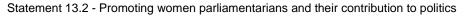
Based on your own personal experience and observations, indicate the measures that would stimulate women's interest or help develop their abilities with regard to politics in Québec. Check a maximum of three priority measures.

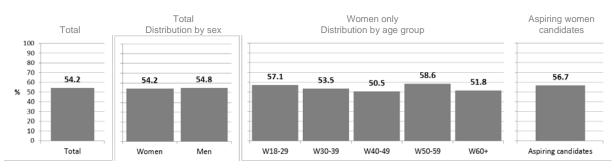


# QUESTION 13 - RESULTS BY STATEMENT AND PROFILE

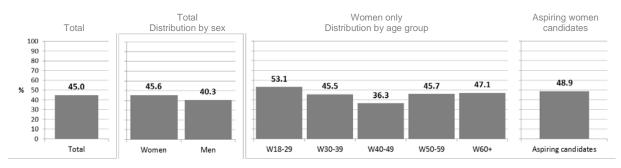


## Statement 13.1 - Fighting gender stereotypes

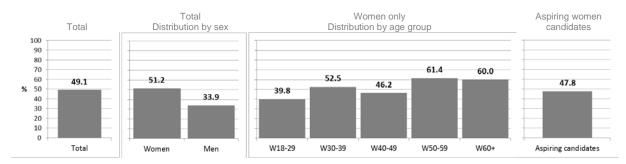




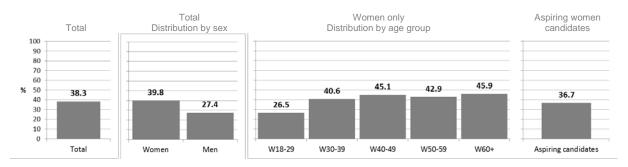
### Statement 13.3 - Developing civics activities or courses for youth

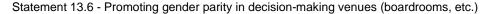


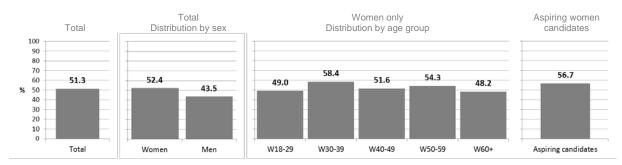
#### Statement 13.4 - Developing training and mentorship programs for aspiring candidates



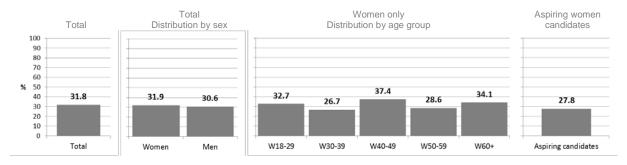
#### Statement 13.5 - Developing networks, issue tables, and political socialization opportunities for aspiring candidates



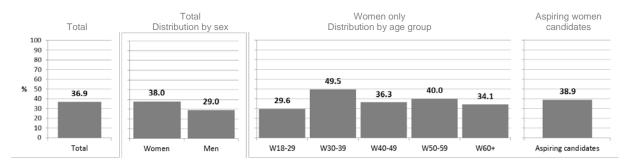




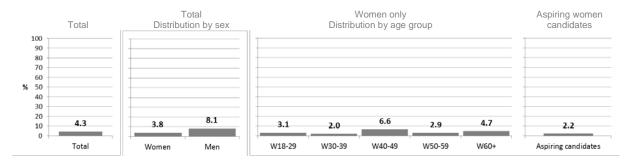
## Statement 13.7 - Restructuring political parties



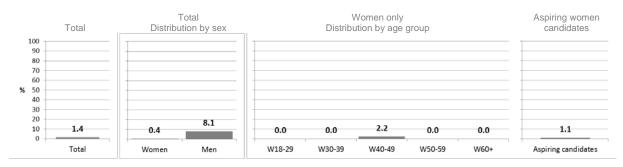
### Statement 13.8 - Changing parliamentary working conditions (salary, schedule, workload, etc.)



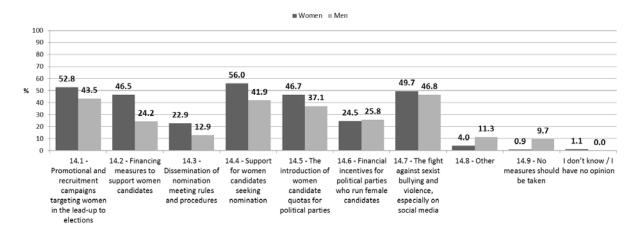
#### Statement 13.9 - Other



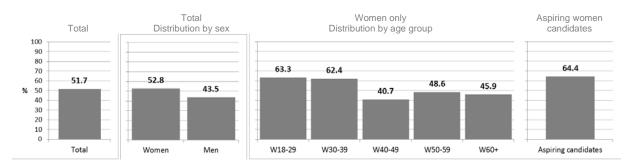
#### Statement 13.10 - No measures should be taken



Based on your own personal experience and observations, indicate the measures that would encourage or help women to seek nomination in provincial elections in Québec. Check a maximum of three priority measures.

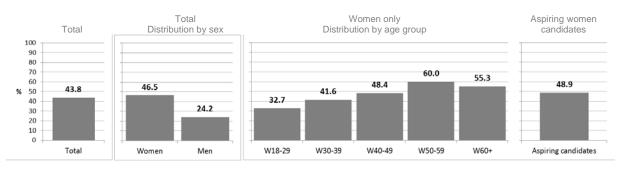


# QUESTION 14 - RESULTS BY STATEMENT AND PROFILE

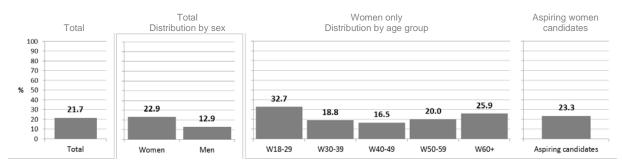


#### Statement 14.1 - Promotional and recruitment campaigns targeting women in the lead-up to elections

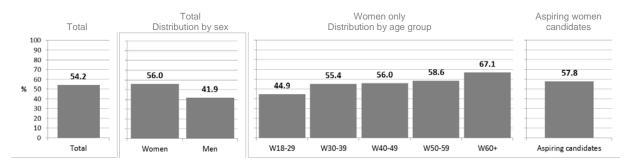




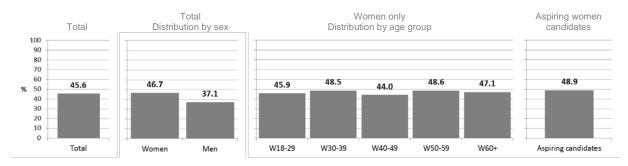
#### Statement 14.3 - Dissemination of nomination meeting rules and procedures

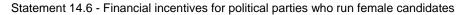


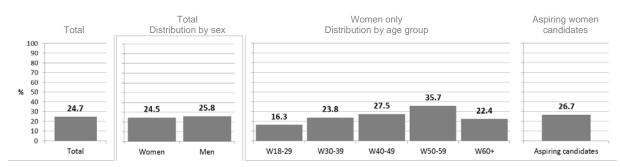


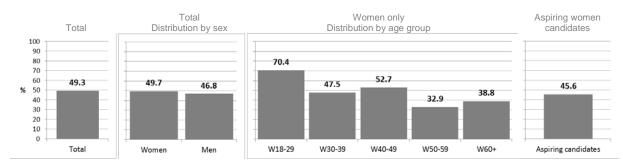


#### Statement 14.5 - The introduction of women candidate quotas for political parties



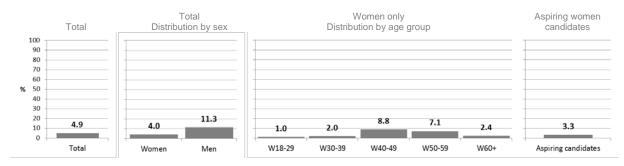




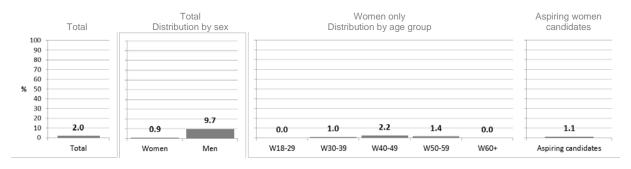


## Statement 14.7 - The fight against sexist bullying and violence, especially on social media

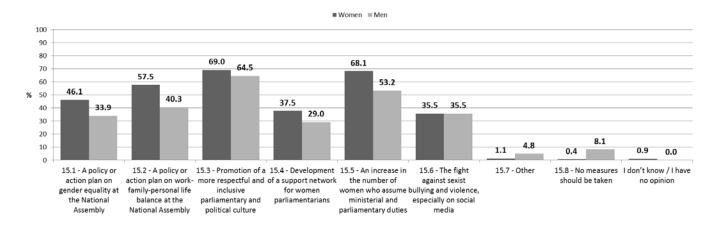
Statement 14.8 - Other



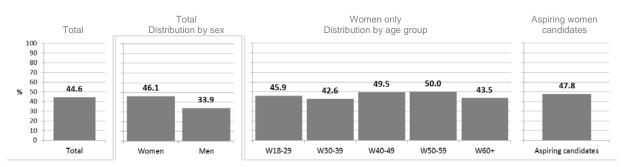
#### Statement 14.9 - No measures should be taken



Based on your personal experience and observations, indicate the measures that would improve the situation for women elected to the National Assembly of Québec. Check a maximum of three priority measures.

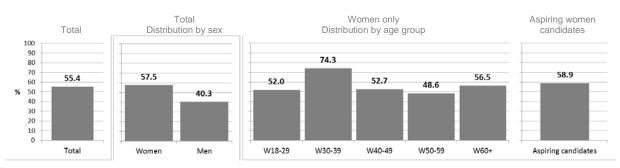


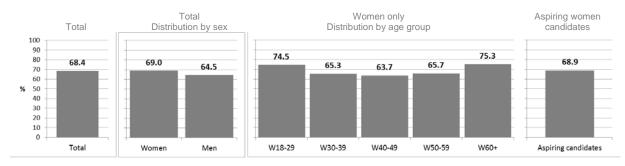
# QUESTION 15 - RESULTS BY STATEMENT AND PROFILE



## Statement 15.1 - A policy or action plan on gender equality at the National Assembly

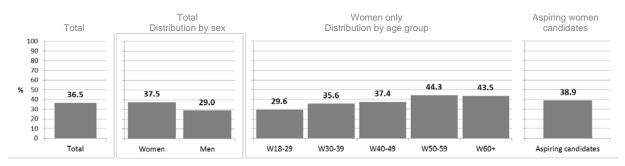
#### Statement 15.2 - A policy or action plan on work-family-personal life balance at the National Assembly



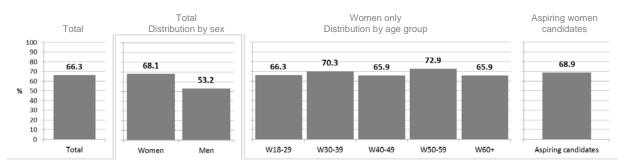


## Statement 15.3 - Promotion of a more respectful and inclusive parliamentary and political culture

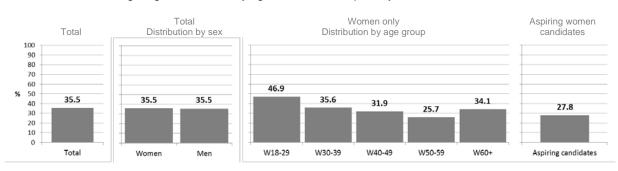




Statement 15.5 - An increase in the number of women who assume ministerial and parliamentary duties (committee chairs, leader, whip, composition of working committees, etc.)



#### Statement 15.6 - The fight against sexist bullying and violence, especially on social media



## Statement 15.7 - Other

