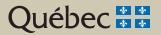


FINANCIAL INFORMATION ON THE CONSOLIDATE REVENUE FUND : GENERAL FUND AND SPECIAL FUNDS

Fiscal year ended March 31, 2014



PUBLIC ACCOUNTS 2013-2014 VOLUME 2

FINANCIAL INFORMATION ON THE CONSOLIDATED REVENUE FUND:

GENERAL FUND AND SPECIAL FUNDS

Fiscal year ended March 31, 2014

Published in accordance with section 86 of the *Financial Administration Act* (CQLR, chapter A-6.001)



Public Accounts 2013-2014 – Volume 2

Legal Deposit - Bibliothèque et Archives nationales du Québec November 2014

ISSN 0706-2850 (Print) ISSN 1925-1823 (PDF) © Gouvernement du Québec, 2014

TABLE OF CONTENTS

FOREWORD	7
DEFINITIONS	10

PART A: GENERAL FUND

1. REPORT OF EXCESS EXPENDITURE AND OTHER COSTS OVER APPROPRIATIONS

REPORT OF EXCESS EXPENDITURE AND OTHER COSTS OVER APPROPRIATIONS	. 19
VARIANCE IN AUTHORIZED AND EXPENDED APPROPRIATIONS	. 21

2. SUMMARY INFORMATION ON REVENUE AND EXPENDITURE

29
30
32
40
42
44
45

3. REVENUE, APPROPRIATIONS, EXPENDITURE AND OTHER COSTS BY PORTFOLIO

NATIONAL ASSEMBLY	49
PERSONS APPOINTED BY THE NATIONAL ASSEMBLY	61
AFFAIRES MUNICIPALES, RÉGIONS ET OCCUPATION DU TERRITOIRE	73
AGRICULTURE, PÊCHERIES ET ALIMENTATION	89
CONSEIL DU TRÉSOR ET ADMINISTRATION GOUVERNEMENTALE	101
Conseil exécutif	117

CULTURE ET COMMUNICATIONS	137
DÉVELOPPEMENT DURABLE, ENVIRONNEMENT, FAUNE ET PARCS	149
ÉDUCATION, LOISIR ET SPORT	161
EMPLOI ET SOLIDARITÉ SOCIALE	175
ENSEIGNEMENT SUPÉRIEUR, RECHERCHE, SCIENCE ET TECHNOLOGIE	189
FAMILLE	205
FINANCES ET ÉCONOMIE	217
IMMIGRATION ET COMMUNAUTÉS CULTURELLES	
JUSTICE	251
RELATIONS INTERNATIONALES, FRANCOPHONIE ET COMMERCE EXTÉRIEUR	
RESSOURCES NATURELLES	279
Revenu	291
SANTÉ ET SERVICES SOCIAUX	293
SÉCURITÉ PUBLIQUE	311
TRANSPORTS	323
TRAVAIL	335

4. SPECIFIED PURPOSE ACCOUNTS

REVENUE FOR SPECIFIED PURPOSE ACCOUNTS	347
EXPENDITURES BY MISSION FOR SPECIFIED PURPOSE ACCOUNTS	350
EXPENDITURES BY SUPERCATEGORY FOR SPECIFIED PURPOSE ACCOUNTS	356

PART B: SPECIAL FUNDS

1.	REPORT OF SPECIAL FUNDS' EXCESS EXPENDITURE AND INVESTMENTS OVER AMOUNTS APPROVED	
	REPORT OF SPECIAL FUNDS' EXCESS EXPENDITURE AND INVESTMENTS OVER AMOUNTS APPROVED	367
2.	INFORMATION ON REVENUE, EXPENDITURE AND INVESTMENTS BY SPECIAL FUND	
	AFFAIRES MUNICIPALES, RÉGIONS ET OCCUPATIONS DU TERRITOIRE Regional Development Fund	372
	CONSEIL DU TRÉSOR ET ADMINISTRATION GOUVERNEMENTALE	
	Natural Disaster Assistance Fund	374
	CULTURE ET COMMUNICATIONS	
	Québec Cultural Heritage Fund	376
	Développement durable, Environnement, Faune et Parcs	
	Green Fund	378
	ÉDUCATION, LOISIR ET SPORT	
	Sports and Physical Activity Development Fund	380
	Emploi et Solidarité sociale	
	Assistance Fund for Independent Community Action	382
	Labour Market Development Fund	383
	Goods and Services Fund	384
	Information Technology Fund of the Ministère de l'Emploi et de la Solidarité sociale	385
	Fonds québécois d'initiatives sociales (Québec Social Initiatives Fund)	386
	ENSEIGNEMENT SUPÉRIEUR, RECHERCHE, SCIENCE ET TECHNOLOGIE University Excellence and Performance Fund	388
	FAMILLE	200
	Early Childhood Development Fund	

FINANCES ET ÉCONOMIE	
Financing Fund	392
Tourism Partnership Fund	393
Generations Fund	394
Fund of the Bureau de décision et de révision	395
Fonds du centre financier de Montréal (Montreal International Financial Centre Fund)	396
Economic Development Fund	397
Northern Development Fund	398
Tax Administration Fund	399
JUSTICE	
Access to Justice Fund	402
Fonds d'aide aux victimes d'actes criminels	403
Register Fund of the Ministère de la Justice	404
Fund of the Administrative Tribunal of Québec	405
RESSOURCES NATURELLES	
Natural Resources Fund	408
Territorial Information Fund	409
SANTÉ ET SERVICES SOCIAUX	
Fund to Finance Health and Social Services Institutions	412
Caregiver Support Fund	413
Health and Social Services Information Resources Fund	414
Fund for the Promotion of a Healthy Lifestyle	415
SÉCURITÉ PUBLIQUE	
Police Services Fund	418
TRANSPORTS	
Rolling Stock Management Fund	420
Highway Safety Fund	421
Land Transportation Network Fund	422
Travail	
Fund of the Commission des lésions professionnelles	424
Fund of the Commission des relations du travail	
SPECIAL FUNDS SUMMARY FINANCIAL STATEMENTS	130
OF LOUIS FOUND DURINING FUNCTION DIATEMENTO	

3.

FOREWORD

The Public Accounts for the fiscal year ended March 31, 2014 have been prepared by the Comptroller of Finance for the Minister of Finance pursuant to the provisions of section 86 of the Financial Administration Act (CQLR, chapter A-6.001). They are published in two volumes.

Volume 1 – Consolidated Financial Statements of the Gouvernement du Québec

Volume 1 presents the consolidated financial statements of the Gouvernement du Québec, as well as a financial analysis that facilitates understanding of the transactions carried out in fiscal 2013-2014.

Volume 2 – Financial Information on the Consolidated Revenue Fund: General Fund and Special Funds

Volume 2 presents financial information on the Consolidated Revenue Fund, which comprises a general fund and special funds. This volume is divided into two parts. The first part presents the revenues of Government departments and Government budget-funded bodies, their authorized appropriations and the expenditure and other costs charged against each of these appropriations and, finally, the financial operations of the specified purpose accounts they administer. The second part presents the revenues of the special funds, their approved/actual expenditures and their approved/actual investments.

Contents of Volume 2

Part A: General Fund

This part reports on the operations of entities whose revenue is paid into the Consolidated Revenue Fund or the Health Services Fund and entities which operate with funding allocated to them by the Parliament of Québec. These entities are:

- the National Assembly;
- persons designated by the National Assembly;
- Government departments and Government budget-funded bodies.

This part also reports on General Fund revenue linked to the application or administration of any legislation for which the Minister of Revenue¹ is responsible. The administration of these revenues are managed by the Agence du revenu du Québec.

The information is presented by portfolio, a term that designates the National Assembly, the persons designated by it, all of the programs of a Government department or Government budget-funded body for which a minister is responsible, and the revenue administered by the Agence du revenu du Québec (under "Revenu").

The General Fund reports on its financial operations in accordance with the accounting policies adopted by the Conseil du trésor, which are mentioned in Note 1 of the Government's Consolidated Financial Statements.

¹ The Minister of Finance performs the duties of the Minister of Revenue.

FOREWORD (cont'd)

For the purposes of this volume, the revenue administered by the Agence du revenu du Québec has been reduced by the related bad debts in keeping with section 69 of the *Act respecting the Agence du revenu du Québec* (CQLR, chapter A-7.003). Further, revenue from income taxes and taxes on goods have been reduced by the refundable tax credits stipulated in the Taxation Act (CQLR, chapter I-3), given that, under this Act, these credits are an advance on income tax payable, i.e. an overpayment on income tax payable.

Certain 2013 data have been restated or reclassified to comply with the structure of ministerial portfolios and government programs of the 2013-2014 Expenditure Budget. This structure, in turn, reflects the program structure resulting from the composition of the Cabinet announced on September 19, 2012. The main changes to the structure of programs are presented in pages 9, 10 and 11 of the Expenditure Budget 2013-2014 – Estimates of the Departments and Agencies.

Part A is divided into four sections.

Section 1, pursuant to the provisions of section 86 of the *Financial Administration Act*, presents the report of excess expenditure and other costs of the Government departments and Government budget-funded bodies over the appropriations authorized by Parliament.

Section 2 presents summary information on revenue and expenditures for each portfolio.

Section 3 presents the detail of revenues, authorized appropriations, expenditures and other costs for each portfolio.

More specifically, it contains:

- revenue by category, subcategory and sub-subcategory;
- authorized appropriations, expenditures and other costs by program, program element and supercategory;
- change in initial appropriations by program;
- transfers by financial assistance and recipient category;
- transfers and amounts allotted to a special fund by category.

Section 4 presents a summary of the operations carried out in the specified purpose accounts administered by the National Assembly, the Government departments and the Government budget-funded bodies.

Specified purpose accounts are a financial management mechanism, provided for in sections 6 and 7 of the *Financial Administration Act*, that allows using a separate account to report money received, from a third party and paid into the General Fund, under a contract or an agreement that provides for the money to be allocated to financing a specific activity. This allows the entity responsible to effect expenditure up to the amount received without having to obtain or expend appropriations.

FOREWORD (cont'd)

Part B: Special funds

This part reports on the operations of the special funds. A special fund is a fund established by a Act to provide for certain financial commitments of a minister, a budget funded body or a body other than a budget-funded body exercising an adjudicative function.

Special fund-related information is presented under the Government department responsible for the fund. The funds' financial data is accounted for in accordance with the *Directive sur les conventions comptables du gouvernement* adopted by the Conseil du trésor.

Certain 2013 data have been reclassified to reflect the 2013-2014 Expenditure Budget presentation structure.

Part B is divided into three sections.

Section 1 pursuant to the provisions of section 86 of the *Financial Administration Act*, presents the report of excess expenditure and investments of special funds over the amounts approved by Parliament.

Section 2 presents information on revenues, expenditure, investments and forecasts under these different headings. It also include a follow-up on changes in the fund's cumulated surplus and deficit for each special fund.

Section 3 presents summary financial statements of the special funds and conciliates this information with the sector-specific information related to each fund presented in Section 1 of Volume 1 of the Public Accounts 2013-2014.

Rounding

The amounts indicated in the tables have been rounded to thousands of dollars. As a result, the sum of the amounts shown may not correspond to the totals.

Other information

Information on remuneration, suppliers of goods and services, beneficiaries of transfers and allocations to a special fund is available for consultation on the Ministère des Finances website (www.finances.gouv.qc.ca).

DEFINITIONS

APPROPRIATIONS

♦ *Authorized appropriations*

Authorized appropriations include voted and permanent appropriations. They allow Government departments and Government budget-funded bodies to use the General Fund to engage in expenditures, fixed asset acquisitions, loans, investments and advances, and to assume other costs.

♦ *Permanent appropriations*

Permanent appropriations are appropriation that have already been authorized, by specific legislation, and that Parliament need not vote annually. Generally speaking, each piece of legislation specifies that the amounts required for the activities contemplated by these statutes are paid for out of the Consolidated Revenue Fund's General Fund. For these appropriations, the annual authorized amounts correspond to those stipulated in that year's *Expenditure Budget* adjusted upwards, if need be, to cover additional expenditures and other costs.

♦ *Voted appropriations*

Voted appropriations represent appropriations for the fiscal year authorized by annual legislation over appropriations adopted by Parliament. They correspond to the portion of expenditures and investments estimated for a given fiscal year and not covered by previously voted legislation.

SUPERCATEGORIES¹

◊ Remuneration

This supercategory includes expenditures incurred in the course of carrying out Government departments' and Government budget-funded bodies' programs for normal remuneration, overtime and certain other indemnities paid directly by the Government to permanent, part-time employees and temporary employees including students and seasonal personnel, the salaries and indemnities paid to members of the National Assembly, judges and members of the Sûreté du Québec. It also includes employee benefits and other contributions paid by the Government as an employer, notably contributions to retirement plans, the Quebec Pension Plan, the Health Services Fund, employment insurance and the Québec Parental Insurance Plan.

SECRÉTARIAT DU CONSEIL DU TRÉSOR, *Recueil des politiques de gestion*, Volume 9, Chapter 2; Directive concernant la classification des dépenses et des déboursés.

DEFINITIONS (cont'd)

◊ Operating

This supercategory includes expenditures incurred in the course of carrying out Government departments' and Government budget-funded bodies' programs, excluding expenses for remuneration, transfers and amounts allotted to special funds, doubtful accounts and other allowances, and debt service. It includes estimated costs linked to reassessment and the Government's new obligations related to contaminated property rehabilitation and fixed asset amortization.

♦ Doubtful accounts and other allowances

This supercategory includes expenditures resulting from changes in the allowance for doubtful accounts, the allowance for losses on financial initiatives guaranteed by the Government and the valuation allowance for loans, investments and advances.

♦ Transfer

This supercategory includes expenditures that are paid out to provide beneficiaries with various forms of financial support. These expenditures do not constitute direct acquisitions of goods and services for the Government or funds granted for the purpose of obtaining a return, as in the case of an investment.

♦ Allocation to a special fund

This supercategory includes expenditures incurred for a special fund whose costs are covered partly or fully by the Government department or Government budget-funded body administering it. It includes the special fund's payroll expenditures, operating expenses and debt service charges.

♦ *Debt service*

This supercategory includes debt service charges, amortization of discounts and premiums, amortization of deferred expenses and unrealized exchange gains and losses, foreign exchange expenditures, and other costs associated with debt management. It also includes interest on the retirement plans account, interest on the surviving spouses' pension plan and interest on accumulated sick leave in addition to interest related to public-private sector partnership agreements signed by Government departments and Government budget-funded bodies.

♦ *Fixed assets*

This supercategory is included in the capital budget. It includes costs incurred for acquiring, building, developing and improving fixed assets, including those related to public-private sector partnerships and amounts related to the "Remuneration," "Operating" and "Debt service" supercategories when they apply to fixed assets.

DEFINITIONS (cont'd)

♦ Loans, investments, advances and others

This supercategory is included in the capital budget. It includes capital contributions and advances to Government agencies and enterprises, acquisition of Government or other enterprise shares or bonds, and loans granted to municipalities, non-profit organizations or natural/legal persons in the private sector. This supercategory also includes advances for the establishment or operation of local funds, advances to Government employees, sales taxes paid/payable (QST, GST/HST) posted when goods/services are acquired, inventory recording, prepaid expenses and, where applicable, commitments for previous years posted to the net debt.

CATEGORIES¹

The **categories** "Remuneration," "Operating," "Debt service," "Doubtful accounts and other allowances," "Fixed assets" and "Loans, investments, advances and others" are the sole components of the supercategories of the same name and have the same definitions.

The "Transfer" and "Allocation to a special fund" supercategories break down as follows:

- ♦ Transfer *Remuneration* includes transfers for the remuneration of employees of Government agencies, including those in the education and health and social services networks. It also includes the remuneration of health professionals.
- ♦ Transfer *Operating* includes transfers for operating expenditure, other than remuneration, of Government agencies and agencies in the education and health and social services networks.
- ♦ Transfer *Capital* includes transfers for the acquisition of subsidized fixed assets, including repayment of the principal on loans contracted for fixed assets.
- ♦ Transfer *Interest* includes transfers for interest payments on loans contracted for fixed assets, when the debt service of a recipient Government agency, institution or establishment is wholly or partially assumed by the Government.
- ◊ Transfer Support includes transfers for the financial support paid to recipients other than those indicated in the "Transfer Remuneration," "Transfer Operating," "Transfer Capital" and "Transfer Interest" categories.

SECRÉTARIAT DU CONSEIL DU TRÉSOR, *Recueil des politiques de gestion,* Volume 9, Chapter 2; Directive concernant la classification des dépenses et des déboursés.

DEFINITIONS (cont'd)

- ♦ Allocation to a special fund *Remuneration* includes allocations for remuneration of the employees assigned to a special fund.
- ♦ Allocation to a special fund *Operating* includes allocations for operating expenditure, other than remuneration, of a special fund.
- ♦ Allocation to a special fund *Capital* includes allocations for amortization of fixed assets posted to a special fund.
- ♦ Allocation to a special fund *Interest* includes allocations for interest and other debt-related charges posted to a special fund.
- Allocation to a special fund *Support* includes allocations for payments used to provide beneficiaries with a program managed through a special fund and financial support of various types. It does not constitute direct acquisition of goods and services for the Government.

SPECIAL FUND INVESTMENTS

Special fund investments concern amounts incurred for acquiring, building, developing and improving fixed assets, including information assets.



GENERAL FUND

1. REPORT OF EXCESS EXPENDITURE AND OTHER COSTS OVER APPROPRIATIONS

REPORT OF EXCESS EXPENDITURE AND OTHER COSTS OVER APPROPRIATIONS

Fiscal year ended March 31, 2014

By annually adopting legislation respecting appropriations (voted appropriations) and by adopting provisions in other legislation (permanent appropriations), Parliament authorizes the Government to acquire fixed assets, loans and investments, and pay expenditures, advances and other costs out of the General Fund.

All programs of the National Assembly, persons designated by the National Assembly or other portfolios, comprise voted appropriations and/or permanent appropriations. Authorization to incur expenditures using permanent appropriations is not restricted to the amount provided for in the 2013-2014 Expenditure Budget. Voted appropriations that are unexpended at fiscal year end lapse with the exception of balances carried over to fiscal 2014-2015 authorized in keeping with the conditions described in the 2013-2014 Expenditure Budget. Excess expenditure and other costs over voted appropriations must be entered in the year-end statement and paid out of the following year's appropriations. Where applicable, a report on the excess must be included in the Public Accounts pursuant to section 86 of the Financial Administration Act (CQLR, chapter A-6.001).

The statement of use of appropriations for the fiscal year ended March 31, 2014 shows that no excess expenditure or other Government cost was recorded in the accounts for voted appropriations. The voted appropriations were sufficient for charging all expenditure and other costs incurred.

Luc Monty Deputy Minister, Finance

Québec, October 16, 2014

Schon Men Fr laclos

Simon-Pierre Falardeau, CPA, CA Comptroller of Finance

VARIANCE IN AUTHORIZED AND EXPENDED APPROPRIATIONS

Fiscal year ended March 31, 2014 (in thousands of dollars)

APPROPRIATION USE	AUTHORIZED APPROPRIA- TIONS (table 1)	EXPENDED APPROPRIA - TIONS - (table 2) -	OTHER RULINGS LINKED TO COMMITTING APPROPRIATIONS			= EXCESS
			Suspension of right to commit	Carry- overs	Lapsed	
National Assembly	128 950	118 948			10 002	
Persons Appointed by the National Assembly	137 459	132 272	414	598	4 175	
Affaires municipales, Régions et Occupation du territoire	1 629 836	1 597 460	1 130	2 003	29 243	
Agriculture, Pêcheries et Alimentation	1 093 000	1 052 666	50	5 231	35 053	
Conseil du trésor et Administration gouvernementale	1 604 068	962 562	30		641 476	
Conseil exécutif	561 859	525 693	12 714	518	22 934	
Culture et Communications (excluding debt service)	633 731	632 850			880	
Développement durable, Environnement, Faune et Parcs	365 324	323 734	1 626	168	39 797	
Éducation, Loisir et Sport	10 481 594	10 314 743	6 228	3 552	157 071	
Emploi et Solidarité sociale	4 350 116	4 338 919	271	209	10 717	
Enseignement supérieur, Recherche, Science et Technologie	6 611 101	6 557 780	118	18	53 187	
Famille	2 485 091	2 451 779	1 270	1 447	30 595	
Finances et Économie (excluding debt service)	681 181	653 083	7 521	1 988	18 588	
Immigration et Communautés culturelles	213 684	193 125	1 788	2 893	15 878	
Justice	854 223	849 183	550	180	4 310	
Relations internationales, Francophonie et Commerce extérieur	146 703	139 155	172		7 376	
Ressources naturelles	468 277	401 811	14 593	3 048	48 824	
Santé et Services sociaux	31 706 483	31 173 783	11 655	473	520 573	
Sécurité publique	1 363 886	1 338 421		1 085	24 379	
Transports	936 491	714 848	1 967	3 047	216 629	
Travail	40 551	36 214	. <u> </u>	551	3 787	
	66 493 608	64 509 030	62 096	27 008	1 895 474	-
Culture et Communications (debt service)	3 757	3 757				
Finances et Économie (debt service)	8 634 887	8 448 434			186 453	
Total	75 132 252	72 961 222	62 096	27 008	2 081 926	-
Voted Permanent	50 675 497 24 456 755	48 825 022 24 136 200	62 096	27 008	1 761 371 320 555	
Total	75 132 252	72 961 222	62 096	27 008	2 081 926	-
Expenditure Loans, investments, advances and other	73 777 478 959 889	72 630 658 150 589	61 151	27 008	1 058 661 809 301	
Fixed assets	394 885	179 974	945		213 965	
Total	75 132 252	72 961 222	62 096	27 008	2 081 926	-

TABLE 1 : AUTHORIZED APPROPRIATIONS

Fiscal year ended March 31, 2014 (in thousands of dollars)

(in thousands of dollars)					
	INITIAL APPROPRI- ATIONS (table 1.1)	SUPPLEMENTARY APPROPRIATIONS (table 1.2)	TRANSFERS AND JURISDICTION +,(-) CHANGES	ADDITIONAL PERMANENT + APPROPRIATIONS	= TOTAL
National Assembly	126 750	2 200			128 950
Persons Appointed by the National Assembly	87 221			50 239	137 459
Affaires municipales, Régions et Occupation du territoire	1 585 455	2 179	42 202		1 629 836
Agriculture, Pêcheries et Alimentation	1 084 354	8 151	396	100	1 093 000
Conseil du trésor et Administration gouvernementale	1 755 369		(192 811)	41 511	1 604 068
Conseil exécutif	553 493		7 087	1 279	561 859
Culture et Communications (excluding debt service)	632 258		1 472		633 731
Développement durable, Environnement, Faune et Parcs	324 769	10 147	30 394	15	365 324
Éducation, Loisir et Sport	10 201 753		75 356	204 485	10 481 594
Emploi et Solidarité sociale	4 267 105	7 250	75 744	17	4 350 116
Enseignement supérieur, Recherche, Science et Technologie	6 476 316		109 812	24 973	6 611 101
Famille	2 485 025		(105)	171	2 485 091
Finances et Économie (excluding debt service)	719 028		(38 018)	172	681 181
Immigration et Communautés culturelles	342 425	45 492	(174 233)	1	213 684
Justice	828 515	930	3 098	21 680	854 223
Relations internationales, Francophonie et Commerce extérieur	137 757		8 459	487	146 703
Ressources naturelles	447 424	109	(15 895)	36 638	468 277
Santé et Services sociaux	31 277 723	13 285	20 665	394 811	31 706 483
Sécurité publique	1 279 257	4 390	34 387	45 852	1 363 886
Transports	936 601		(110)		936 491
Travail	33 994		6 558		40 551
	65 582 589	94 132	(5 544)	822 430	66 493 608
Culture et Communications (debt service)	3 757				3 757
Finances et Économie (debt service)	8 621 000		5 544	8 343	8 634 887
Total	74 207 346	94 132		830 773	75 132 252
Voted	50 600 938	74 559			50 675 497
Permanent	23 606 408	19 573		830 773	24 456 755
Total	74 207 346	94 132		830 773	75 132 252
Expenditure	72 591 456	94 037	261 211	830 773	73 777 478
Loans, investments, advances and other	1 186 893		(227 004)		959 889
Fixed assets	428 997	95	(34 208)		394 885
Total	74 207 346	94 132		830 773	75 132 252

TABLE 1.1 : INITIAL APPROPRIATIONS

Fiscal year ended March 31, 2014 (in thousands of dollars)

	(1) VOTED +	(1 PERMANENT +	,,,,,,,	DY VOTED =	TOTAL
			Carry- overs	Voted on over ⁽¹⁾ more than one year	
National Assembly		126 750			126 750
Persons Appointed by the National Assembly	47 011	39 796	414		87 221
Affaires municipales, Régions et Occupation du territoire	1 585 445	10			1 585 455
Agriculture, Pêcheries et Alimentation	1 084 344	10			1 084 354
Conseil du trésor et Administration gouvernementale	1 404 058	351 157	155		1 755 369
Conseil exécutif	551 215	1 105	1 173		553 493
Culture et Communications (excluding debt service)	631 906	10	343		632 258
Développement durable, Environnement, Faune et Parcs	324 465	110	194		324 769
Éducation, Loisir et Sport	9 339 669	857 250	4 834		10 201 753
Emploi et Solidarité sociale	3 967 988	5 510	14 607	279 000	4 267 105
Enseignement supérieur, Recherche, Science et Technologie	6 318 196	158 053	68		6 476 316
Famille	2 283 645	110	1 270	200 000	2 485 025
Finances et Économie (excluding debt service)	710 254	6 372	2 403		719 028
Immigration et Communautés culturelles	340 627	10	1 788		342 425
Justice	642 345	186 170			828 515
Relations internationales, Francophonie et Commerce extérieur	137 475	110	172		137 757
Ressources naturelles	442 395	5 030			447 424
Santé et Services sociaux	18 027 804	13 246 264 (2	3 655		31 277 723
Sécurité publique	1 274 809	4 448			1 279 257
Transports	936 080	137	384		936 601
Travail	33 993	1			33 994
	50 083 723	14 988 408	31 458	479 000	65 582 589
Culture et Communications (debt service)	3 757				3 757
Finances et Économie (debt service)	3 000	8 618 000			8 621 000
Total	50 090 480 ⁽³⁾	23 606 408	31 458	479 000	74 207 346
Expenditure	48 490 151	23 590 847	31 458	479 000	72 591 456
Loans, investments, advances and other	1 185 288	1 605	000		1 186 893
Fixed assets	415 041	13 957			428 997
Total	50 090 480	23 606 408	31 458	479 000	74 207 346

(1) These appropriations appear in the 2013-2014 Expenditure Budget.

(2) This amount includes permanent appropriations valued at \$6 752 000K on the basis of Health Services Fund contribution estimates.

(3) The voted appropriations were authorized by Appropriation Act No. 1, 2013-2014 (Q.S., 2013, chapter 1).

TABLE 1.2 : SUPPLEMENTARY APPROPRIATIONS

Fiscal year ended March 31, 2014 (in thousands of dollars)

	ASSOCIATED WITH NET VOTED		ASSOCIATED WITH PROCEEDS		ALLOTTED BY (1)	
	APPROPRIATIONS	+	FROM SALES	+	RULINGS =	TOTAL
National Assembly					2 200	2 200
Persons Appointed by the National Assembly						
Affaires municipales, Régions et Occupation du territoire	2 179					2 179
Agriculture, Pêcheries et Alimentation	8 138		13			8 151
Conseil du trésor et Administration gouvernementale						
Conseil exécutif						
Culture et Communications (excluding debt service)						
Développement durable, Environnement, Faune et Parcs	10 065		82			10 147
Éducation, Loisir et Sport						
Emploi et Solidarité sociale	7 250					7 250
Enseignement supérieur, Recherche, Science et Technologie						
Famille						
Finances et Économie (excluding debt service)						
Immigration et Communautés culturelles	45 492					45 492
Justice	930					930
Relations internationales, Francophonie et Commerce extérieur						
Ressources naturelles	109					109
Santé et Services sociaux					13 285	13 285
Sécurité publique	397				3 993	4 390
Transports						
Travail						
Total	74 559		95		19 478	94 132
Voted	74 559					74 559
Permanent	11000		95		19 478	19 573
	74 550				40.470	04.400
Total	74 559		95		19 478	94 132
Expenditure	74 559				19 478	94 037
Loans, investments, advances and other						
Fixed assets			95			95
Total	74 559		95		19 478	94 132
IUlai	14 000				10 470	54 152

The supplementary appropriations "Allotted by rulings" represent appropriations authorized under:

 appropriations legislation targeting an additional expenditure budget;
 a ruling by the Office of the National Assembly or the Government;
 a provision of specific legislation stipulating the use of certain revenue received;
 new legislation authorizing the Government to take the amounts required from the Consolidated Revenue Fund.

Fiscal year ended March 31, 2014 (in thousands of dollars)

				(1)
			EXPENDITURES	(1)
	INVEST	MENTO	+ REQUIRING	= TOTAL
	Loans, investments,			TOTAL
	advances and other	Fixed assets		
National Assembly	15	3 465	115 468	118 948
Persons Appointed by the National Assembly		4 062	128 210	132 272
Affaires municipales, Régions et Occupation du territoire	75 077	4 633	1 517 750	1 597 460
Agriculture, Pêcheries et Alimentation	1	20 155	1 032 509	1 052 666
Conseil du trésor et Administration gouvernementale		2 523	960 039	962 562
Conseil exécutif	3	496	525 194	525 693
Culture et Communications (excluding debt service)		1 283	631 566	632 850
Développement durable, Environnement, Faune et Parcs	12	35 766	287 956	323 734
Éducation, Loisir et Sport		5 099	10 309 644	10 314 743
Emploi et Solidarité sociale	16	93	4 338 811	4 338 919
Enseignement supérieur, Recherche, Science et Technologie	75 095	79	6 482 606	6 557 780
Famille		2 046	2 449 734	2 451 779
Finances et Économie (excluding debt service)		759	652 324	653 083
Immigration et Communautés culturelles	14	4 934	188 177	193 125
Justice	11	9 815	839 357	849 183
Relations internationales, Francophonie et Commerce extérieur	324	11 369	127 462	139 155
Ressources naturelles	1	5 638	396 173	401 811
Santé et Services sociaux	3	14 717	31 159 064	31 173 783
Sécurité publique	16	23 438	1 314 967	1 338 421
Transports		29 302	685 546	714 848
Travail		303	35 911	36 214
	150 589	179 974	64 178 467	64 509 030
Culture et Communications (debt service)			3 757	3 757
Finances et Économie (debt service)			8 448 434	8 448 434
Total	150 589	179 974	72 630 658	72 961 222
Voted	150 574	174 215	48 500 233	48 825 022
Voted Permanent	150 574	174 215 5 760	48 500 233 24 130 425	48 825 022 24 136 200
Total	150 589	179 974	72 630 658	72 961 222

(1) These expenditures exclude expenditures not requiring appropriations (amortization of fixed assets, inventory consumption and use of prepaid expenses), downward changes in provisions and revenue charged to the related debt service.

2. SUMMARY INFORMATION ON REVENUE AND EXPENDITURE

PORTFOLIO REVENUE AND EXPENDITURE SUMMARY

Fiscal year ended March 31, 2014 (in thousands of dollars)

	REVENUE	EXPENDITURE
	NEVENOL	EXIENDITORE
National Assembly	101	121 627
Persons Appointed by the National Assembly	1 121	129 746
Affaires municipales, Régions et Occupation du territoire	16 476	1 521 965
Agriculture, Pêcheries et Alimentation	19 403	1 049 120
Conseil du trésor et Administration gouvernementale	1 874	945 593
Conseil exécutif	341	525 706
Culture et Communications	1 805	639 734
Développement durable, Environnement, Faune et Parcs	45 330	306 990
Éducation, Loisir et Sport	131 254	10 326 577
Emploi et Solidarité sociale	874 891	4 341 051
Enseignement supérieur, Recherche, Science et Technologie	31 360	6 482 620
Famille	1 803	2 456 929
Finances et Économie	27 720 145	9 084 114
Immigration et Communautés culturelles	373 617	191 151
Justice	228 345	853 650
Relations internationales, Francophonie et Commerce extérieur	409	130 754
Ressources naturelles	69 952	404 198
Revenu	40 043 682	
Santé et Services sociaux	105 684	31 167 534
Sécurité publique	55 813	1 332 670
Transports	47 371	708 445
Travail	54	36 045
	69 770 829	72 756 219
Voted appropriations expended		48 500 233
Permanent appropriations expended		24 130 425
Total expenditures requiring appropriations		72 630 658

	72 756 219
Total expenditures not requiring appropriations	125 560
Downward changes in provisions	(19 412)
Revenue posted against debt service	(18 335)
Inventory consumption	4 615
Use of prepaid expenses	2 153
Amortization of fixed assets	156 539

Fiscal year ended March 31, 2014 (in thousands of dollars)

	Detail page		Income and property taxes +	Consumption taxes +	Duties and permits
1	49	National Assembly			
2	61	Persons Appointed by the National Assembly			
3	73	Affaires municipales, Régions et Occupation du territoire			4 779
4	89	Agriculture, Pêcheries et Alimentation			15 130
5	101	Conseil du trésor et Administration gouvernementale			
6	117	Conseil exécutif			
7	137	Culture et Communications			
8	149	Développement durable, Environnement, Faune et Parcs			39 413
9	161	Éducation, Loisir et Sport			1
10	175	Emploi et Solidarité sociale			
11	189	Enseignement supérieur, Recherche, Science et Technologie			
12	205	Famille			93
13	217	Finances et Économie	6 779 900		1 824
14	239	Immigration et Communautés culturelles			50 983
15	251	Justice			1 497
16	269	Relations internationales, Francophonie et Commerce extérieur			
17	279	Ressources naturelles			43 798
18	291	Revenu	22 652 947	16 607 388	63 751
19	293	Santé et Services sociaux			15 110
20	311	Sécurité publique			38 615
21	323	Transports			38 545
22	335	Travail			
			29 432 847	16 607 388	313 539

Note : The financial information contained in this summary excludes amounts recorded in specified purpose accounts (See Part A, Point 4).

(1) These revenues represent the government's share in its enterprises' results. Of this amount, dividends of \$4 265 356K were paid into the General Fund.

	Total revenue 2013	Total revenue 2014	Federal government transfers =	Total own-source revenues +	Revenue ⁽¹⁾ from Government enterprises =	Miscellaneous revenue +
1	194	101		101		101
2	773	1 121		1 121		1 121
3	14 364	16 476		16 476		11 697
4	21 631	19 403		19 403		4 273
5	2 377	1 874		1 874		1 874
6	336	341		341		341
7	1 876	1 805		1 805		1 805
8	42 767	45 330		45 330		5 917
9	140 560	131 254	129 549	1 704		1 703
10	853 523	874 891	756 142	118 750		118 750
11	30 412	31 360		31 360		31 360
12	4 582	1 803		1 803		1 710
13	24 513 898	27 720 145	15 215 149	12 504 996	5 430 517	292 756
14	327 963	373 617	319 967	53 650		2 667
15	216 117	228 345	26 853	201 491		199 995
16	590	409		409		409
17	224 493	69 952		69 952		26 154
18	39 077 822	40 043 682		40 043 682		719 596
19	115 653	105 684	75 609	30 076		14 965
20	54 881	55 813	4 820	50 993		12 378
21	46 000	47 371	53	47 319		8 774
22	26	54		54		54
	65 690 839	69 770 829	16 528 142	53 242 688	5 430 517	1 458 397

PORTFOLIO EXPENDITURE BY PROGRAM AND MISSION

Fiscal year ended March 31, 2014

(in thousands of dollars)

	Detail page		HEALTH AND SOCIAL SERVICES +	EDUCATION AND CULTURE	+ ECONOMY AND + ENVIRONMENT
		NATIONAL ASSEMBLY			
1	52	General Secretariat and parliamentary affairs			
2	52	Associate General Secretariat, informational and institutional affairs and security			
3	54	Statutory Services for Parliamentarians			
		Total for the portfolio			
		PERSONS APPOINTED BY THE NATIONAL ASSEMBLY			
4	64	The Public Protector			
5	64	The Auditor General			
6	64	Administration of the Electoral System			
7	66	The Lobbyists Commissioner			
8	66	The Ethics Commissioner			
		Total for the portfolio			
		AFFAIRES MUNICIPALES, RÉGIONS ET OCCUPATION DU TERRITOIRE			
9	76	Regional Development and Rurality			100 055
10	76	Municipal Infrastructure Modernization			390 479
11	76	Compensation in Lieu of Taxes and Financial Assistance to Municipalities			
12	78	General Administration			
13	78	Commission municipale du Québec			
14	78	Housing			331 807
15	80	Régie du logement			
		Total for the portfolio			822 341
		AGRICULTURE, PÊCHERIES ET ALIMENTATION			
16	92	Bio-food Business Development, Training and Food Quality			429 188
17	92	Government Agencies			619 932
		Total for the portfolio			1 049 120
		CONSEIL DU TRÉSOR ET ADMINISTRATION GOUVERNEMENTALE			
18	104	Secrétariat du Conseil du trésor			
19	104	Government Operations			
20	106	Commission de la fonction publique			
21	108	Retirement and Insurance Plans			
22	110	Contingency Fund			
22					

(1) The decrease is due primarily to the cost of the April 7, 2014 election, which is posted over two fiscal years—2013-2014 and 2014-2015—while the cost of the September 4, 2012 election is posted solely to fiscal 2012-2013.

(2) The increase is due primarily to the rise in costs linked to repaying debt service following the most recent investments forecast under the Québec Infrastructure Plan for the Québec Municipalities Infrastructure Program (PIQM), Program for the Gas Tax Fund and a contribution from Québec (TECQ) and Building Canada Fund-Québec (BCFQ).

(3) The decrease is due primarily to the decline in the balancing subsidy paid to the Société d'habitation du Québec (SHQ) after the latter used a portion of its 2012-2013 cumulated surplus.

(4) The variation is due primarily to the posting of a provision for the costs linked to the tragedy that occurred on July 6, 2013 in Lac-Mégantic, to the variation in the provision for pay equity and to the variation in the provision for environmental liabilities.

(5) The increase is due primarily to the new actuarial valuations tabled at March 31, 2013 for the Government and Public Employees Retirement Plan (RREGOP), Pension Plan of Management Personnel (PPMP) and Civil Service Superannuation Plan (CSSP). These new valuations have generated an increase in the cost of the benefits acquired and an expenditure for amortizing actuarial gains and losses.

SUPPORT FOR INDIVIDUALS AND FAMILIES +	ADMINISTRATION AND JUSTICE +	DEBT SERVICE	=	TOTAL 2014	TOTAL 2013	
	7 239 53 587			7 239 53 587	8 599 51 664	1 2
	00 007			00001	01001	
	60 801			60 801	58 796	3
	121 627			121 627	119 059	
	14 463			14 463	14 271	4
	26 465			26 465	27 067	5
	85 009			85 009 (1)	105 943	6
	3 130			3 130	3 043	7
	678			678	753	8
	129 746			129 746	151 077	
				400.055	444.040	
				100 055 390 479 ⁽²⁾	114 649 352 727	9 10
	621 979			621 979	615 823	10
				50.000	50.047	10
	52 360			52 360	50 247	12
	3 125			3 125 331 807 ⁽³⁾	2 650 399 862	13 14
	22 161			22 161	20 416	15
	699 624	-		1 521 965	1 556 373	
				429 188	426 838	16
				619 932	643 451	17
	<u> </u>			1 049 120	1 070 289	
	76 064			76 064	81 384	18
	486 219			486 219 (4)	159 951	19
	4 017			4 017	3 850	20
	379 293			379 293 (5)	300 789	21 22

PORTFOLIO EXPENDITURE BY PROGRAM AND MISSION (cont'd)

Fiscal year ended March 31, 2014 (in thousands of dollars)

	Detail page		HEALTH AND SOCIAL SERVICES +	EDUCATION AND CULTURE +	ECONOMY AND ENVIRONMENT +
		CONSEIL EXÉCUTIF			
23	120	Lieutenant-Governor's Office			
24	120	Support Services for the Premier and the Conseil exécutif			
25	122	Canadian Intergovernmental Affairs			
26 27	122 124	Aboriginal Affairs			
27 28	124	Youth Democratic Institutions and Active Citizenship			
20 29	124	Promotion and Development of the Metropolitan Region			117 623
30	126	Promotion and Development of the Capitale-Nationale			44 318
31	126	Northern Development			
		Total for the portfolio	<u> </u>		161 941
		CULTURE ET COMMUNICATIONS			
32	140	Internal Management, Centre de conservation du Québec and Conseil du patrimoine culturel du Québec		56 066	
33	140	Support for Culture, Communications and Government Corporations		579 911	
		Total for the portfolio		635 977	
		DÉVELOPPEMENT DURABLE, ENVIRONNEMENT, FAUNE ET PARCS			
34	152	Environmental Protection and Parks Management			301 535
35	152	Bureau d'audiences publiques sur l'environnement			5 456
		Total for the portfolio			306 990
		ÉDUCATION, LOISIR ET SPORT			
36	164	Administration		123 252	
37	166	Preschool, Primary and Secondary Education		9 081 490	
38	166	Development of Recreation and Sports		67 781	
39	168	Retirement Plans		1 054 054	
		Total for the portfolio		10 326 577	
		EMPLOI ET SOLIDARITÉ SOCIALE			
40	178	Employment Assistance Measures			841 134
41	178	Financial Assistance Measures			
42	180	Administration			
43	180	Status of Women			<u> </u>
		Total for the portfolio		-	841 134

The decrease is due primarily to the fact that the Secrétariat à la Capitale Nationale (SCN) has not paid the Ville de Québec the amounts provided for in the initial budget. (6)

The increase is due primarily to the new actuarial valuations tabled at March 31, 2013 for the Government and Public Employees Retirement Plan (RREGOP), Pension Plan of Management Personnel (PPMP) and Teachers Pension Plan (TPP). These new valuations have generated an increase in the cost of the benefits acquired and an expenditure for amortizing actuarial gains and losses. (7)

SUPPORT FOR INDIVIDUALS AND FAMILIES +	ADMINISTRATION AND JUSTICE	+ DEBT SERVICE	= TOTAL 2014	TOTAL 2013	
	749		749	738	23
	57 258		57 258	52 504	24
	14 170		14 170	13 649	25
	237 083		237 083	235 628	26
	45 232		45 232	46 238	27
	9 274		9 274	8 215	28
			117 623	132 928	29
			44 318 (6)	64 715	30
					31
-	363 765	-	525 706	554 615	
		3 757	59 823	55 323	32
			579 911	568 734	33
		3 757	639 734	624 057	
			301 535	301 194	34
			5 456	4 933	35
			306 990		
				306 127	
			123 252	125 166	36
			9 081 490	8 961 223	37
			67 781	65 538	38
			1 054 054 (7)	842 427	39
			10 326 577	9 994 354	
			841 134	871 541	40
3 016 525			3 016 525	2 998 018	41
472 773			472 773	511 889	42
10 619			10 619	9 373	43
3 499 917			4 341 051	4 390 822	

PORTFOLIO EXPENDITURE BY PROGRAM AND MISSION (cont'd)

Fiscal year ended March 31, 2014 (in thousands of dollars)

Detail page		HEALTH AND SOCIAL SERVICES +	EDUCATION AND CULTURE +	ECONOMY AND ENVIRONMENT
	ENSEIGNEMENT SUPÉRIEUR, RECHERCHE, SCIENCE ET TECHNOLOGIE			
192	Administration		56 947	
192	Organizations involved with Specialized Training Programs		26 718	
194	Financial Assistance for Education		612 205	
194	Higher Education		5 321 722	
196	Support for Science, Research and Innovation			143 582
196	Research and Innovation Agencies			174 097
198	Retirement Plans		147 349	
	Total for the portfolio	<u> </u>	6 164 940	317 680
	FAMILLE			
208 208	Planning, Research and Administration Assistance Measures for Families			
	Total for the portfolio	<u> </u>	<u> </u>	-
	FINANCES ET ÉCONOMIE			
224	Department Administration			
224	Budget and Taxation Policies, Economic Analysis and Administration of Government Financial and Accounting Activities			
226	Debt Service			
228	Technical and Financial Support for Economic Development			171 660
230	Economic Development Fund Interventions			221 277
230	Promotion and Development of Tourism			135 937
	Total for the portfolio	<u> </u>	<u> </u>	528 875
	IMMIGRATION ET COMMUNAUTÉS CULTURELLES			
242	Immigration, Integration and Cultural Communities		165 042	
242	Charter of the French Language		26 109	
	Total for the portfolio		191 151	-
	JUSTICE			
256	Judicial Activity			
256	Administration of Justice			
258	Administrative Justice			
258	Justice Accessibility			
258	Agencies Reporting to the Minister			
260	Criminal and Penal Prosecutions			
260	Compensation and Recognition		<u> </u>	
	Total for the portfolio		-	-

(8) The decrease is due primarily to a decline in subsidies resulting from the end of the 2010-2013 Québec Research and Innovation Strategy.

(9) The increase is due primarily to a rise in expenditure related to losses on guaranteed financial interventions.

SUPPORT FOR INDIVIDUALS AND FAMILIES +	ADMINISTRATION AND JUSTICE +	DEBT SERVICE =	TOTAL = 2014	TOTAL 2013	
			56 947	52 297	44
			26 718	25 086	45
			612 205	571 138	46
			5 321 722	5 039 617	47
			143 582 ⁽⁸⁾	167 420	48
			174 097 ⁽⁸⁾ 147 349	193 137 143 939	49 50
			147 349	145 959	50
	<u> </u>		6 482 620	6 192 633	
53 967			53 967	53 479	51
2 402 962			2 402 962	2 316 973	52
2 456 929		-	2 456 929	2 370 452	
	73 935		73 935	69 044	53
	51 206		51 206	49 500	54
		8 430 099	8 430 099	7 762 148	55
			171 660	160 571	56
			221 277 (9)	70 431	57
			135 937	129 668	58
	125 141	8 430 099	9 084 114	8 241 361	
			165 042	159 758	59
			26 109	25 495	60
		_	191 151	185 253	
	110 331		110 331	104 820	61
	305 267		305 267	288 705	62
	13 043		13 043	12 311	63
163 378			163 378	170 484	64
	24 551		24 551	24 017	65
113 897	123 183		123 183 113 897	113 467 107 143	66 67
					07
277 275	576 375	-	853 650	820 948	

PORTFOLIO EXPENDITURE BY PROGRAM AND MISSION (cont'd)

Fiscal year ended March 31, 2014

(in thousands of dollars)

RELATIONS INTERNATIONALES, FRANCOPHONIE ET COMMERCE EXTÉRIEUR International Affairs Total for the portfolio RESSOURCES NATURELLES Management of Natural Resources Total for the portfolio SANTÉ ET SERVICES SOCIAUX Québec-wide Operations			130 754 130 754 404 198
International Affairs Total for the portfolio RESSOURCES NATURELLES Management of Natural Resources Total for the portfolio SANTÉ ET SERVICES SOCIAUX			130 754
RESSOURCES NATURELLES Management of Natural Resources Total for the portfolio SANTÉ ET SERVICES SOCIAUX			
Management of Natural Resources Total for the portfolio SANTÉ ET SERVICES SOCIAUX	·		404 198
Total for the portfolio SANTÉ ET SERVICES SOCIAUX	·		404 198
SANTÉ ET SERVICES SOCIAUX			
			404 198
Québec-wide Operations			
	363 621		
Regional Operations	21 627 169		
Office des personnes handicapées du Québec	12 147		
Régie de l'assurance maladie du Québec	9 085 192		
Public Curator			
Total for the portfolio	31 088 129	<u> </u>	
SÉCURITÉ PUBLIQUE			
Security, Prevention and Internal Management			
Sûreté du Québec			
Agencies Reporting to the Minister			
Total for the portfolio	<u> </u>		-
TRANSPORTS			
			630 384 78 067
·			708 44
Labour	·	<u> </u>	
Total for the portfolio	<u> </u>		
TOTAL AS AT MARCH 31, 2014	31 088 129	17 318 645	5 271 47
	 Condition of Seniors Public Curator Total for the portfolio SÉCURITÉ PUBLIQUE Security, Prevention and Internal Management Sûreté du Québec Agencies Reporting to the Minister Total for the portfolio TRANSPORTS Infrastructures and Transportation Systems Administration and Corporate Services Total for the portfolio TRAVAIL Labour Total for the portfolio 	Condition of Seniors Public Curator Total for the portfolio 31 088 129 SÉCURITÉ PUBLIQUE Security, Prevention and Internal Management Sûreté du Québec Agencies Reporting to the Minister Total for the portfolio TRANSPORTS Infrastructures and Transportation Systems Administration and Corporate Services Total for the portfolio TRAVAIL Labour Total for the portfolio -	Condition of Seniors Public Curator Total for the portfolio SécURITÉ PUBLIQUE Security, Prevention and Internal Management Sûreté du Québec Agencies Reporting to the Minister Total for the portfolio - TAI for the portfolio - Total for the portfolio - TRANSPORTS Infrastructures and Transportation Systems Administration and Corporate Services Total for the portfolio - TRAVAIL Labour Total for the portfolio - - Total for the portfolio - - TRAVAIL Labour - - - - - - - - - - - - - - - - -

(10) The decrease is due primarily to the budgetary constraint measures announced in the 2013-2014 Budget Speech.

TOTAL AS AT MARCH 31, 2013

(11) The decrease is due primarily to a decline in allotments to the Natural Resources Fund. As compensation, revenue from forest resource fees and permits were transferred to the fund (Ref.: Orders in Council 708-2012, 613-2013, 327-2014).

30 105 422

16 631 674

5 394 850

(12) The decrease is due to elimination of the prescription drug insurance plan's "15-year rule" announced in the 2013-2014 Budget Speech.

(13) The increase is due to the upturn in medical services (\$725 188K), pharmaceutical services and prescription drugs (\$82 709K) and optometric, dental and other services (\$27 254K).

TOTAL 2013	TOTAL 2014	DEBT SERVICE =	ADMINISTRATION AND JUSTICE +	SUPPORT FOR INDIVIDUALS AND FAMILIES +
153 608	130 754 (¹⁰)			
153 608	130 754			
493 687	404 198 (11)			
493 687	404 198	-		
487 006	363 621 (12)			
21 356 444	21 627 169			
11 930	12 147			
8 250 041 20 220	9 085 192 (¹³) 23 054			23 054
55 259	56 351			56 351
30 180 901	31 167 534			79 405
619 230 652 458 35 690	636 537 657 684 38 448		636 537 657 684 38 448	
1 307 378	1 332 670		1 332 670	<u> </u>
625 185	630 384			
88 307	78 061			
713 492	708 445			
40 648	36 045		36 045	
40 648	36 045		36 045	_
	72 756 219	8 433 856	4 330 586	6 313 527

6 242 840	3 872 108	7 766 213	70 013 107

PORTFOLIO EXPENDITURE BY SUPERCATEGORY

Detail page		REMUNERATION +	OPERATING +	DOUBTFUL ACCOUNTS AND OTHER ALLOWANCES
P=3=				///////////////////////////////////////
1 52	National Assembly	86 544	35 063	
2 64	Persons Appointed by the National Assembly	76 344	35 828	
3 76	Affaires municipales, Régions et Occupation du territoire	52 711	27 806	
4 92	Agriculture, Pêcheries et Alimentation	124 476	69 539	(710)
5 104	Conseil du trésor et Administration gouvernementale	492 875	413 280	
6 120	Conseil exécutif	66 167	20 815	382
7 140	Culture et Communications	28 130	27 936	397
8 152	Développement durable, Environnement, Faune et Parcs	156 547	91 381	99
9 164	Éducation, Loisir et Sport	60 031	60 553	
) 178	Emploi et Solidarité sociale	174 191	83 272	5 500
192	Enseignement supérieur, Recherche, Science et Technologie	45 048	7 388	32 643
2 208	Famille	29 318	24 192	202
3 224	Finances et Économie	86 507	44 801	130 341
4 242	Immigration et Communautés culturelles	96 947	52 445	1
5 256	Justice	368 994	188 142	8 152
6 272	Relations internationales, Francophonie et Commerce extérieur	62 093	30 781	
7 282	Ressources naturelles	104 065	92 271	2 849
3 296	Santé et Services sociaux	108 539	89 653	30
9 314	Sécurité publique	636 313	307 280	19
326	Transports	111 987	346 677	32
1 338	Travail	15 164	7 352	
		2 982 992	2 056 456	179 937

Downward changes in provisions			(968)
Inventory comsumption Revenue posted against debt service		1 059	
Use of prepaid expenses		2 153	
Amortization of fixed assets		156 539	
Total expenditures requiring appropriations	2 982 992	1 896 705	180 905
Permanent appropriations	579 909	129 069	45 156
Voted appropriations	2 403 083	1 767 635	135 749

	TOTAL 2013	TOTAL 2014	DEBT SERVICE =	ALLOCATION TO A SPECIAL FUND +	TRANSFER +
1	119 059	121 627			20
2	151 077	129 746			17 574
3	1 556 373	1 521 965		41 096	1 400 353
4	1 070 289	1 049 120			855 814
5	545 973	945 593		(17 864)	57 302
6	554 615	525 706		2 980	435 362
7	624 057	639 734	3 757		579 514
8	306 127	306 990			58 963
9	9 994 354	10 326 577			10 205 994
10	4 390 822	4 341 051		1 085 361	2 992 726
11	6 192 633	6 482 620		25 000	6 372 540
12	2 370 452	2 456 929			2 403 218
13	8 241 361	9 084 114	8 430 099	156 377	235 988
14	185 253	191 151			41 757
15	820 948	853 650		25 717	262 645
16	153 608	130 754			37 880
17	493 687	404 198		198 450	6 562
18	30 180 901	31 167 534		15 535	30 953 777
19	1 307 378	1 332 670		275 413	113 644
20	713 492	708 445		3 147	246 602
21	40 648	36 045		6 813	6 715
	70 013 107	72 756 219	8 433 856	1 818 025	57 284 952

42 345 007	1 836 458	12 300	48 500 233	47 900 731
14 936 390	11	8 439 891	24 130 425	22 097 255
57 281 396	1 836 469	8 452 191	72 630 658	69 997 986
			156 539	152 035
			2 153	25
3 556			4 615	342
		(18 335)	(18 335)	(16 112)
	(18 444)		(19 412)	(121 169)
3 556	(18 444)	(18 335)	125 560	15 121
57 284 952	1 818 025	8 433 856	72 756 219	70 013 107

PORTFOLIO TRANSFER EXPENDITURE BY BENEFICIARY AND CATEGORY

Fiscal year ended March 31, 2014

(in thousands of dollars)

BENEFICIARY (1)		
	REMUNERATION	+ OPERATING +
Enterprises	178	
Health and social services institutions	13 406 507	5 727 855
School boards and educational establishments	12 474 865	1 739 172
Municipalities and municipal bodies		
Non-profit organizations	1	1 009
Individuals:		
Income security		
Health insurance		
Other		
Government enterprises and agencies	7 529 801	358 861
	33 411 353	7 826 897
BREAKDOWN :		

1 National Assembly 2 Persons Appointed by the National Assembly 3 Affaires municipales, Régions et Occupation du territoire 19 022 5 523 4 Agriculture, Pêcheries et Alimentation 45 500 10 000 31 476 5 Conseil du trésor et Administration gouvernementale 24 814 7 386 6 Conseil exécutif 3 500 7 Culture et Communications 120 711 66 834 8 Développement durable, Environnement, Faune et Parcs 8 413 709 928 375 9 Éducation, Loisir et Sport 10 Emploi et Solidarité sociale 1 796 803 4 059 022 809 597 11 Enseignement supérieur, Recherche, Science et Technologie 12 Famille 31 015 13 Finances et Économie 39 630 14 188 14 Immigration et Communautés culturelles 81 224 19 490 15 Justice 16 Relations internationales, Francophonie et Commerce extérieur 999 2 843 17 Ressources naturelles 18 Santé et Services sociaux 20 544 557 5 853 890 19 Sécurité publique 6 589 20 Transports 43 969 45 359 21 Travail 6 237 191 33 411 353 7 826 897

(1) The beneficiaries identified are the final transfer beneficiaries. When the financial assistance is paid by an intermediary, the beneficiary identified for this financial assistance is this intermediary if the final beneficiary cannot be identified through a reasonable effort.

(2) « Principal » capital transfers are subsidized for repaying borrowings contracted for capital expenditures while « Other » capital transfers concern the other capital expenditures subsidized.

CAPI" Principal	TAL (2)	+ INTEREST	+ <u>SUPPORT</u>	= TOTAL = 2014	TOTAL 2013
9 534	37 516	3 013	1 762 996	1 813 238	1 801 545
596 004	178 419	273 200	144 499	20 326 484	20 128 423
911 659	40 730	445 988	140 812	15 753 226	15 124 935
305 569	11 192	110 280	1 187 852	1 614 893	1 616 936
92 358	59 352	79 073	3 277 998	3 509 792	3 415 081
			2 975 084	2 975 084	2 950 183
			2 184 861	2 184 861	2 116 765
	16 068	3 768	968 607	988 442	966 232
82 155	43 923	42 556	61 637	8 118 933	7 494 854
1 997 280	387 199	957 877	12 704 346	57 284 952	55 614 955

			20	20	19	1
			17 574	17 574	16 465	2
278 234	77 790	149 029	870 755	1 400 353	1 425 271	3
144	24 549	115	775 506	855 814	882 495	4
			1 012	57 302	37 354	5
20 931	6 152	7 171	390 222	435 362	470 584	6
118 995	3	41 303	231 668	579 514	568 338	7
18 695	84	8 079	32 104	58 963	60 281	8
477 469	6 292	241 789	138 360	10 205 994	9 871 544	9
	13		2 990 115	2 992 726	2 965 890	10
443 181	47 619	209 459	803 661	6 372 540	6 075 233	11
20 085	1 316	9 917	2 340 885	2 403 218	2 317 337	12
14 563		15 057	152 550	235 988	217 495	13
			41 757	41 757	41 310	14
	347		161 585	262 645	263 795	15
			34 038	37 880	54 920	16
1 596		701	4 266	6 562	10 683	17
599 255	211 748	273 484	3 470 843	30 953 777	29 977 461	18
1 222			105 833	113 644	117 220	19
2 910	11 288	1 773	141 304	246 602	230 242	20
			288	6 715	11 020	21
1 997 280	387 199	957 877	12 704 346	57 284 952	55 614 955	

PORTFOLIO EXPENDITURE FOR ALLOCATION TO A SPECIAL FUND BY CATEGORY

	REMUNE- RATION -	OPERATING +	CAPITAL	+ INTEREST +	+ SUPPORT	= TOTAL = 2014	TOTAL 2013
Affaires municipales, Régions et Occupation du territoire					41 096	41 096	55 017
Conseil du trésor et Administration gouvernementale		(18 444)		580		(17 864)	(13 739)
Conseil exécutif					2 980	2 980	2 959
Emploi et Solidarité sociale	154 649	55 203	10 926	835	863 748	1 085 361	1 153 952
Enseignement supérieur, Recherche, Science et Technologie					25 000	25 000	20 000
Finances et Économie	14 035	9 591	2 343	425	129 982	156 377	94 817
Justice	9 795	5 241	176		10 505	25 717	24 084
Ressources naturelles	45 004	65 059		2 400	85 987	198 450	276 372
Santé et Services sociaux					15 535	15 535	11 598
Sécurité publique	220 005	50 481	4 928			275 413	272 936
Transports			2 819	328		3 147	437
Travail	5 246	1 567				6 813	7 253
	448 734	168 698	21 192	4 568	1 174 832	1 818 025	1 905 685

REMUNERATION CHARGES BY PORTFOLIO

		EXPENDITURE		+ CAPITALIZED TO ASSETS	= TOTAL
	Remuneration	Transfer	Allocation to a special fund		
National Assembly	86 544			984	87 528
Persons Appointed by the National Assembly	76 344			606	76 950
Affaires municipales, Régions et Occupation du territoire	52 711	19 022		149	71 883
Agriculture, Pêcheries et Alimentation	124 476	45 500		467	170 444
Conseil du trésor et Administration gouvernementale	492 875	31 476		727	525 078
Conseil exécutif	66 167	3 500			69 667
Culture et Communications	28 130	120 711		198	149 039
Développement durable, Environnement, Faune et Parcs	156 547			890	157 438
Éducation, Loisir et Sport	60 031	8 413 709		1 083	8 474 822
Emploi et Solidarité sociale	174 191	1 796	154 649		330 637
Enseignement supérieur, Recherche, Science et Technologie	45 048	4 059 022			4 104 070
Famille	29 318				29 318
Finances et Économie	86 507	39 630	14 035	116	140 288
Immigration et Communautés culturelles	96 947			707	97 654
Justice	368 994	81 224	9 795	939	460 953
Relations internationales, Francophonie et Commerce extérieur	62 093	999		65	63 157
Ressources naturelles	104 065		45 004	1 990	151 059
Santé et Services sociaux	108 539	20 544 557		1 899	20 654 996
Sécurité publique	636 313		220 005	2 177	858 495
Transports	111 987	43 969		1 498	157 453
Travail	15 164	6 237	5 246		26 647
	2 982 992	33 411 353	448 734	14 495	36 857 574

3. REVENUE, APPROPRIATIONS, EXPENDITURE AND OTHER COSTS BY PORTFOLIO

REVENUE BY CATEGORY, SUBCATEGORY AND SUB-SUBCATEGORY

Fiscal year ended 31 mars, 2014 (in thousands of dollars)

	2014	2013
Revenus divers		
Recouvrements Dépenses d'années antérieures	101	194_
Total miscellaneous revenue	101	194
Total own-source revenue	101	194
Total revenue	101	194

Note: This revenue excludes operations related to specified purpose accounts under the portfolio's responsibility (See Part A, Point 4).

APPROPRIATIONS, EXPENDITURES AND INVESTMENTS BY PROGRAM

Fiscal year ended 31 mars, 2014 (in thousands of dollars)

PROGRAMS	AUTHORIZED APPROPRIA- TIONS	EXPENDITURES	INVESTMENTS	UNEXPENDED APPROPRIA- TIONS	EXCESS
PROGRAM 1					
General Secretariat and parliamentary affairs Voted					
Permanent Not requiring appropriations	7 243	7 239		5	
	7 243	7 239		5	
PROGRAM 2					
Associate General Secretariat, informational and institutional affairs and security					
Voted					
Permanent Not requiring appropriations	59 577	47 428 6 159	3 467	8 682	
	59 577	53 587	3 467	8 682	
PROGRAM 3					
Statutory Services for Parliamentarians Voted					
Permanent Not requiring appropriations	62 130	60 801	13	1 316	
	62 130	60 801	13	1 316	
	128 950	121 627	3 480	10 002	-

TOTAL FOR THE PORTFOLIO

Voted					
Permanent	128 950	115 468	3 480	10 002	
Not requiring appropriations		6 159			
	128 950	121 627	3 480	10 002	-
Expenditure	117 709	121 627		2 241	
Loans, investments, advances and other	1 101		15	1 087	
Fixed assets	10 140		3 465	6 674	
	128 950	121 627	3 480	10 002	-

AUTHORIZED APPROPRIATIONS, EXPENDITURES AND OTHER COSTS BY PROGRAM, ELEMENT AND SUPERCATEGORY

Fiscal year ended March 31, 2014 (in thousands of dollars)

	AUTHORIZED APPROPRIA - TIONS		EXPENDED	APPROPRIATIONS	
		INVESTME	NTS	EXPENDITURES requ	uiring appropriation
PROGRAMS Elements		Loans, investments, advances and other	Fixed assets	Remuneration	Operating
PROGRAM 1 Mission: Administration and Justice		General Secretariat	and parliamenta	ry affairs	
1. General Secretariat					
Permanent(1)	1 646			939	706
2. Parliamentary affairs					
Permanent(1)	5 597	. <u> </u>		5 023	571
TOTAL	7 243	-	-	5 962	1 277
(1) Act respecting the National Assembly (CQ	LR, chapter A-23.1).				
PROGRAM 2 Mission: Administration and Justice		Associate General S institutional affairs a		national and	
1. Informational and institutional Affairs					
Permanent(1)	13 533	1		9 138	4 043
2. Administrative Affairs and security					
Permanent(1) Amortization of fixed assets	46 043		3 465	25 012	9 235
TOTAL	59 577	1	3 465	34 150	13 278
(1) Act respecting the National Assembly (CO)	D shapter A 22 1)				

(1) Act respecting the National Assembly (CQLR, chapter A-23.1).

EXPI		ONS (cont'd)		=	UNEXPENDE	D APPROPRIAT	IONS (EXCESS)	EXPENDITURES NOT REQUIRING APPROPRIATIONS
EXPEND	ITURES requiring appro	opriations (co	nt'd)		SUSPENSION OF RIGHT TO COMMIT	CARRY- OVERS		
Doubtful accounts and other allowances		ocation to a special fund	Debt service					

The objective of this program is to assist the Members of the National Assembly in the performance of their role as legislators and controllers of government activity.

			1	
 	 	 	3	
 		 	5	

The objective of this program is to ensure the necessary support for parliamentarians and administrative units regarding management of financial, human, material and informational resources, as well as services concerning the Library, communications, protocol and interparliamentary activities, pedagogical activities and the broadcasting of debates, and to ensure the safety of people and property.

			351	
			8 331	6 159
 -	 	 	8 682	6 159

AUTHORIZED APPROPRIATIONS, EXPENDITURES AND OTHER COSTS BY PROGRAM, ELEMENT AND SUPERCATEGORY (cont'd)

		AUTHORIZED APPROPRIA - TIONS		EXPENDED	APPROPRIATIONS	
			INVEST	MENTS	EXPENDITURES requi	iring appropriatio
PROGRAMS Elements			Loans, investments, advances and other	Fixed assets	Remuneration	Operating
PROGR /lission:	RAM 3 : Administration and Justice		Statutory Services	for Parliamentari	ans	
	emnities and Allocations for rliamentarians					
Per	rmanent(1)	12 789	13		1 032	11 638
Per	rmanent(2)	15 118			14 448	
2. Me	mbers and Members' Staff Expenditures					
Per	rmanent(1)	25 619			23 164	2 397
. Res	search Services for Political Parties					
	rmanent(1)	2 806			2 116	313
. Per	nsion Plan of the Members of the National					
Ass	sembly					
Per	rmanent(2)	5 798			5 672	
TOTAL		62 130	13		46 433	14 348
2) Act	respecting the National Assembly (CQLR, c respecting the conditions of employment ar FOR THE PORTFOLIO		e Members of the Natio	nal Assembly (CQL	.R, chapter C-52.1).	
/oted Perman	ent	128 950	15	3 465	86 544	28 904
	ation of fixed assets	120 300	15	3405	00 544	20 304
TOTAL		128 950	15	3 465	86 544 ⁽¹⁾	28 904
	muneration expenditure includes \$6 893K in	wages for 69 senior pub	lic servants and mana	gement staff membe		
SUMMA	ARY OF EXPENDITURES BY SUPERCATE	GORY			EXPENDITURES	
				REQUIRING APPROPRIA - TIONS	NOT REQUIRING APPROPRIA - + TIONS =	TOTAL
Remune	eration			86 544		86 544
) Deve tive Deve tive	5			28 904	6 159	35 063
oubtful ransfer	I accounts and other allowances r			20		20
	on to a special fund			_0		20
	rvice		-			
Debt sei				115 468	6 159	121 627

EXPE	ENDED APPROP	RIATIONS (cont'd))	=	UNEXPENDE	D APPROPRIATI	ONS (EXCESS)	EXPENDITURES NOT REQUIRING APPROPRIATIONS
EXPEND	ITURES requiring	appropriations (co	onťd)		SUSPENSION OF RIGHT TO COMMIT	CARRY- OVERS	LAPSED (EXCESS)	
Doubtful accounts and other allowances	Transfer	Allocation to a special fund	Debt service					

The objective of this program is to ensure that Members have necessary resources for carrying out their duties.

		106 670
20	0	38
		377
		126
20	<u> </u>	<u>1 316</u>

	20			10 002	
		 	 		6 159
-	20	 	 	10 002	6 159

CHANGE IN INITIAL APPROPRIATIONS BY PROGRAM

ROGRAMS	INIT	TAL APPROPRIATIONS	
	Voted and Permanent	Already v	oted
		Carry-overs	Voted on over more than one year
rogram 1 - General Secretariat and parliamentary affairs Voted			
Permanent	5 449		
	5 449		
Program 2 - Associate General Secretariat, informational and nstitutional affairs and security			
Voted	04.074		
Permanent	61 371		
	61 371		
Program 3 - Statutory Services for Parliamentarians Voted			
Permanent	59 930		
	59 930		
OTAL FOR THE PORTFOLIO Voted			
Permanent	126 750		
	126 750		_

SI	JPPLEMENTARY APPROPRIAT	TONS	+,(-)	TRANSFERS AND JURISDICTION CHANGES	+	ADDITIONAL PERMANENT APPROPRIATIONS	=	AUTHORIZED APPROPRIATIONS
Associated with net voted appropriations	Associated with proceeds from sales	Allotted by rulings						
				4 704				7.040
				1 794 1 794				7 243 7 243
				(1 794)				59 577
				(1 794)				59 577
		2 200						62 130
		2 200						62 130
		2 200						128 950
	-	2 200						128 950

TRANSFER EXPENDITURES BY BENEFICIARY AND CATEGORY

PROGRAMS	AUTHORIZED APPROPRIATIONS	TRANSFER	REXPENDITURES	
		Enterprises	Health and social services + institutions	+
Program 3 - Statutory Services for Parliamentarians				
Other	50			
Total for Program 3	50			
Total appropriations and expenditures	50			

		TRAM	NSFER EXPENDITURE	S (cont'd)		
School boards and educational establishments	+ <u>Municipalities</u>	Non-profit + organizations	+ Individuals	Government enterprises and + agencies	=Total	Total 2013
		20			20	19
		20			20	19
		20			20	19

TRANSFER EXPENDITURES BREAKDOWN BY EXPENDITURE CATEGORY

	AUTHORIZED APPROPRIATIONS	TRANSFER EX	PENDITURES
		2014	2013
Support	50_	20_	19_
TOTAL FOR THE PORTFOLIO	50	20	19

REVENUE BY CATEGORY, SUBCATEGORY AND SUB-SUBCATEGORY

	2014	2013
Miscellaneous revenue		
Sales of goods and services		
Recoveries from third parties	135	
Cost of transmitting information from the permanent electoral list	413	507
Miscellaneous	78_	86
	627	593
Interest		
Miscellaneous	1	2
	1	
Fines and forfeitures		
Offences under the Act to govern the financing of political parties	50	31
Miscellaneous	17	
		31
Recoveries		
Prior years' expenditures	426	126
Miscellaneous		21
	426	147
Total miscellaneous revenue	1 121	773
Total own-source revenue	1 121	773
Total revenue	1 121	773

APPROPRIATIONS, EXPENDITURES AND INVESTMENTS BY PROGRAM

(
PROGRAMS	AUTHORIZED APPROPRIA- TIONS	EXPENDITURES	INVESTMENTS	UNEXPENDED APPROPRIA- TIONS	EXCESS
		·			
PROGRAM 1					
The Public Protector					
Voted	16 931	14 064	1 419	1 448	
Permanent	381	328		53	
Not requiring appropriations		72			
	17 312	14 463	1 419	1 501	-
PROGRAM 2					
The Auditor General					
Voted	27 324	26 199	333	792	
Permanent	27 324	20 199	333	792	
Not requiring appropriations		266			
	07.004			700	
	27 324	26 465	333	792	
PROGRAM 3					
Administration of the Electoral System					
Voted					
Permanent	88 527	83 905	2 293	2 330	
Not requiring appropriations		1 105			
	88 527	85 009	2 293	2 330	
PROGRAM 4					
The Lobbyists Commissioner					
Voted	3 170	3 076	16	77	
Permanent					
Not requiring appropriations		55			
	3 170	3 130	16	77	
PROGRAM 5					
The Ethics Commissioner					
Voted	4.407		2	<i>(</i>) ²	
Permanent	1 127	638 39	2	487	
Not requiring appropriations					
	1 127	678	2	487	
	407.450	100 710	4.000	E 407	_
	137 459	129 746	4 062	5 187	

APPROPRIATIONS, EXPENDITURES AND INVESTMENTS BY PROGRAM (cont'd)

PROGRAMS	AUTHORIZED APPROPRIA- TIONS	EXPENDITURES	INVESTMENTS	UNEXPENDED APPRO- PRIATIONS	EXCESS
TOTAL FOR THE PORTFOLIO					
Voted Permanent Not requiring appropriations	47 425 90 034 137 459	43 339 84 871 1 536 129 746	1 768 2 294 4 062	2 318 2 869 5 187	
Expenditure	131 094	129 746		2 885	
Loans, investments, advances and other	618	129 740		2 885 618	
Fixed assets	5 747		4 062	1 685	
	137 459	129 746	4 062	5 187	-

AUTHORIZED APPROPRIATIONS, EXPENDITURES AND OTHER COSTS BY PROGRAM, ELEMENT AND SUPERCATEGORY

Fiscal year ended March 31, 2014 (in thousands of dollars)

(in thousands of dollars)	AUTHORIZED				
	APPROPRIA - TIONS	-	EXPENDED	APPROPRIATIONS	
		INVESTM	ENTS	EXPENDITURES requi	iring appropriation
PROGRAMS Elements PROGRAM 1 Mission: Administration and Justice	-	Loans, investments, advances and other	Fixed assets	Remuneration	Operating
		The Public Protecto	pr		
 The Public Protector Permanent(1) Amortization of fixed assets 	16 931 381		1 419	11 681 328	2 383
TOTAL (1) Public Protector Act (CQLR, chapter P-32).	17 312		1 419	12 009	2 383
PROGRAM 2 Mission: Administration and Justice		The Auditor Genera	al		
 The Auditor General Amortization of fixed assets 	27 324		333	21 321	4 878
TOTAL	27 324		333	21 321	4 878
PROGRAM 3 Mission: Administration and Justice		Administration of t	he Electoral Syst	em	
 Internal Management and Support Permanent(1) Amortization of fixed assets 	26 195		1 410	16 930	5 699
 Commission de la représentation électorale Permanent(1) 	102			3	42
 Electoral Activities Permanent(1) Amortization of fixed assets 	62 230		882	23 131	20 525
TOTAL	88 527	-	2 293	40 064	26 266
(1) Election Act (CQLR, chapter E-3.3).					

EXPE	ENDED APPROPRI/	ATIONS (cont'd))	=	UNEXPENDE		IONS (EXCESS)	EXPENDITURES NOT REQUIRING APPROPRIATIONS
EXPEND	ITURES requiring ap	opropriations (cc	ont'd)		SUSPENSION OF RIGHT TO COMMIT	CARRY- OVERS	LAPSED (EXCESS)	
Doubtful accounts and other allowances	Transfer	Allocation to a special fund	Debt service					

This program allows the Public Protector to protect individuals from abuse, error, negligence, violation of their rights or inaction in public services by assuring that they are treated with justice, equality and respect for democratic values. The Public Protector recommends corrective action when harmful situations are observed.

		414	3	1 031	
 	 			53	72
 	 	414	3	1 084	72

The objective of this program is to enable the Auditor General to carry out audits of financial statements, audits of operational compliance with statutes, regulations, policies and guidelines, resource optimization audits, and audits pertaining to the enforcement of the Sustainable Development Act (CQLR, chapter D-8.1.1). The Auditor General's jurisdiction extends to all Government departments, agencies and corporations, to the health and social services and education networks, and to grant recipients. The objective of this program is also to give him a way of communicating his findings to the National Assembly.

			595	197	
 		 		197	266
 -	-	 -	595	197	266

The objective of this program is to implement legislation respecting election and referendum administration and the financing of political parties.

			2 156	650
			56	
17 574			118	455
 17 574	 	 	2 330	1 105

AUTHORIZED APPROPRIATIONS, EXPENDITURES AND OTHER COSTS BY PROGRAM, ELEMENT AND SUPERCATEGORY (cont'd)

(in thousands of dollars)					
	AUTHORIZED APPROPRIA -				
	TIONS	-	EXPENDED	APPROPRIATIONS	
		INVES	[MENTS	EXPENDITURES requi	ring appropriat
PROGRAMS Elements		Loans, investments, advances and other	Fixed assets	Remuneration	Operatino
PROGRAM 4 Mission: Administration and Justice		The Lobbyists C	ommissioner		
 The Lobbyists Commissioner Amortization of fixed assets 	3 170		16	2 436	640
TOTAL	3 170		16	2 436	640
 The Ethics Commissioner Permanent(1) 	1 127		2	514	124
Amortization of fixed assets					
TOTAL	1 127		2	514	124
1) Code of Ethics and Conduct of the Meml	pers of the National Assembly	(CQLR, chapter C-23.	1).		
TOTAL FOR THE PORTFOLIO					
Voted Permanent Amortization of fixed assets	47 425 90 034		1 768 2 294	35 437 40 907	7 902 26 390
TOTAL	137 459	-	4 062	76 344 ⁽¹⁾	34 292
 Remuneration expenditure includes \$8 8 	70K in wages for 76 senior put	blic servants and man	agement staff membe	ers.	
SUMMARY OF EXPENDITURES BY SUPER	CATEGORY			EXPENDITURES	
			REQUIRING APPROPRIA - TIONS	NOT REQUIRING APPROPRIA - TIONS =	ΤΟΤΑΙ
Remuneration			76.344	-	76.34

		+ =	TOTAL
Remuneration	76 344		76 344
Operating	34 292	1 536	35 828
Doubtful accounts and other allowances			
Transfer	17 574		17 574
Allocation to a special fund			
Debt service			
	128 210	1 536	129 746

EXPI	ENDED APPROPRIA	TIONS (cont'd))	=	UNEXPENDE		ONS (EXCESS)	EXPENDITURES NOT REQUIRING APPROPRIATIONS
EXPEND	ITURES requiring ap	propriations (co	ont'd)		SUSPENSION OF RIGHT TO COMMIT	CARRY- OVERS	LAPSED (EXCESS)	
Doubtful accounts and other allowances	/ Transfer	Allocation to a special fund	Debt service					

The objective of this program is to allow the Lobbyists Commissioner to oversee and control lobbying activities with those holding a public trust within parliamentary, government and municipal institutions.

			77	
 	 			55
 	-	-	77	55

This program allows the Ethics Commissioner to apply the Code of Ethics and Conduct of the Members of the National Assembly.

 <u> </u>	 			487	<u> </u>
 17 574 17 574	 	414 414	598 598	1 306 2 869 	1 536 1 536

CHANGE IN INITIAL APPROPRIATIONS BY PROGRAM

Fiscal year ended March 31, 2014

(in thousands of dollars)	
---------------------------	--

PROGRAMS	INI	TIAL APPROPRIATIONS	
	Voted and Permanent	Already	voted
		Carry-overs	Voted on over more than one year
Program 1 - The Public Protector Voted Permanent	16 517 381	414	
remaien	16 898	414	
Program 2 - The Auditor General Voted Permanent	27 324		
	27 324		
Program 3 - Administration of the Electoral System Voted			
Permanent	38 288 38 288		
Program 4 - The Lobbyists Commissioner Voted Permanent	3 170		
	3 170		-
Program 5 - The Ethics Commissioner Voted			
Permanent	<u> </u>		·
TOTAL FOR THE PORTFOLIO			
Voted Permanent	47 011 39 796	414	
	86 807	414	

$\begin{array}{c ccccccccccccccccccccccccccccccccccc$	SUP Associated with net voted appropriations	PLEMENTARY APPROPRIAT Associated with proceeds from sales	IONS Allotted by rulings	+,(-)	TRANSFERS AND JURISDICTION CHANGES	+	ADDITIONAL PERMANENT APPROPRIATIONS	=	AUTHORIZED APPROPRIATIONS
$\begin{array}{c ccccccccccccccccccccccccccccccccccc$									
$\begin{array}{c ccccccccccccccccccccccccccccccccccc$									
$\begin{array}{c c c c c c c c c c c c c c c c c c c $			-						
- - - 50 239 88 527 - - - 50 239 88 527 3 170 - - - 3 170 - - - - 3 170 - - - - 3 170 - - - - 3 170 - - - - 3 170 - - - - 3 170 - - - - 1 127 - - - - 1 127 - - - - - 1 127 - - - - - 1 127 - - - - - 1 127 - - - - - 1 127 - - - - - 1 127 - - - - - - 1 127 - - - - - - - 50 239									27 324
- - - 50 239 88 527 3 170 3 170 3 170 3 170 - - - - 3 170 - - - - 3 170 - - - - 3 170 - - - - 3 170 - - - - 3 170 - - - - 3 170 - - - - - - - - - - - - - - - - - - - - - - - - - - - - - - - - - - - - - - - - - - - - - - - - <									27 324
- - - 50 239 88 527 3 170 3 170 3 170 3 170 - - - - 3 170 - - - - 3 170 - - - - 3 170 - - - - 3 170 - - - - 3 170 - - - - 3 170 - - - - - - - - - - - - - - - - - - - - - - - - - - - - - - - - - - - - - - - - - - - - - - - - <							50 220		99 507
- - - 3 170 - - - - 3 170 - - - - 1 127 - - - - 1 127 - - - - 1 127 - - - - 1 127 - - - - 1 127 - - - - 1 127 - - - - - 50 239 90 034 90 034 -			-						
<u> </u>									3 170
<u>-</u> <u>-</u> <u>-</u> <u>1127</u> <u>47 425</u> <u>50 239</u> <u>90 034</u>									3 170
<u>-</u> <u>-</u> <u>-</u> <u>1127</u> <u>47 425</u> <u>50 239</u> <u>90 034</u>									
47 425 50 239 90 034		· ·							
50 239 <u>90 034</u>	<u> </u>								1 127
50 239 <u>90 034</u>									
							50 239		
			-						

TRANSFER EXPENDITURES BY BENEFICIARY AND CATEGORY

AUTHORIZED APPROPRIATIONS	TRANSFE	REXPENDITURES	
	Enterprises	Health and social services + institutions	+
17 493			
81			
17 574			
17 574			
	APPROPRIATIONS 17 493 81 17 574	APPROPRIATIONS TRANSFEF Enterprises 17 493 81 17 574 -	APPROPRIATIONS TRANSFER EXPENDITURES Health and social services Health and social services Enterprises + 17 493 - 81 - 17 574 -

	TRANSF	FER EXPENDITURES (c	ont'd)		
School boards and educational establishments + Municipalities +	Non-profit organizations +	- Individuals +	Government enterprises and agencies ₌	Total	Total 2013
	17 493			17 493	6 182
	81			81	10 283
	17 574			17 574	16 465
	17 574			17 574	16 465

PERSONS APPOINTED BY THE NATIONAL ASSEMBLY

TRANSFER EXPENDITURES BREAKDOWN BY EXPENDITURE CATEGORY

	AUTHORIZED APPROPRIATIONS	TRANSFER EX	PENDITURES
		2014	2013
Support	17 574	17 574	16 465
TOTAL FOR THE PORTFOLIO	17 574	17 574	16 465

REVENUE BY CATEGORY, SUBCATEGORY AND SUB-SUBCATEGORY

Fiscal year ended March 31, 2014 (in thousands of dollars)

	2014	2013
Duties and permits		
Other		
Régie du logement fees	4 779	4 835
Total duties and permits	4 779	4 835
Miscellaneous revenue		
Sales of goods and services		
Miscellaneous	88	62
		62
Interest		
Wastewater treatment Miscellaneous	4 701 25	6 249 1
Miscellaneous		
	4 726	6 250
Recoveries		
Prior years' expenditures	68 6 816	95 3 122
Prior years' subsidies		
	6 883	3 216
Total miscellaneous revenue	11 697	9 529
Total own-source revenue	16 476	14 364
Total revenue	16 476	14 364

Note: This revenue excludes operations related to specified purpose accounts under the portfolio's responsibility (See Part A, Point 4).

APPROPRIATIONS, EXPENDITURES AND INVESTMENTS BY PROGRAM

	AUTHORIZED			UNEXPENDED	
	APPROPRIA-			APPROPRIA-	
PROGRAMS	TIONS	EXPENDITURES	INVESTMENTS	TIONS	EXCESS
PROGRAM 1					
Regional Development and Rurality					
Voted	100 203	100 055		148	
Permanent					
Not requiring appropriations					
	100 203	100 055	-	148	-
PROGRAM 2					
Municipal Infrastructure Modernization					
Voted	398 583	390 479		8 104	
Permanent	000 000	000 410		0 104	
Not requiring appropriations					
Not requiring appropriations					
	398 583	390 479		8 104	
PROGRAM 3					
Compensation in Lieu of Taxes and Financial Assistance to Municipalities					
Voted	624 798	621 979		2 819	
Permanent					
Not requiring appropriations					
	624 798	621 979	_	2 819	-
			·		
PROGRAM 4					
General Administration					
Voted	71 976	48 701	3 997	19 277	
Permanent	10	10	5 557	19 211	
Not requiring appropriations	10	3 649			
Not requiring appropriations		·			
	71 985	52 360	3 997	19 277	
PROGRAM 5					
Commission municipale du Québec					
Voted	3 152	3 120	29	2	
Permanent					
Not requiring appropriations		4			
	3 152	3 125	29	2	
	0.102	0 120			
PROGRAM 6					
Housing	400.000	004 007	75 070		
Voted	406 883	331 807	75 076		
Permanent					
Not requiring appropriations					
	406 883	331 807	75 076		
PROGRAM 7					
Régie du logement					
Voted	24 232	21 599	608	2 026	
Permanent					
Not requiring appropriations		562			
	24 232	22 161	608	2 026	-
			·		
	1 629 836	1 521 965	79 710	32 376	-

APPROPRIATIONS, EXPENDITURES AND INVESTMENTS BY PROGRAM (cont'd)

PROGRAMS	AUTHORIZED APPROPRIA- TIONS	EXPENDITURES	INVESTMENTS	UNEXPENDED APPRO- PRIATIONS	EXCESS
TOTAL FOR THE PORTFOLIO					
Voted Permanent Not requiring appropriations	1 629 826 10 1 629 836	1 517 740 10 4 216 1 521 965	79 710	32 376 32 376	-
Expenditure	1 533 576	1 521 965	75.077	15 826	
Loans, investments, advances and other Fixed assets	75 566 20 694 1 629 836	1 521 965	75 077 4 633 79 710	488 16 061 32 376	-

AUTHORIZED APPROPRIATIONS, EXPENDITURES AND OTHER COSTS BY PROGRAM, ELEMENT AND SUPERCATEGORY

(in thousands of dollars)					
	AUTHORIZED APPROPRIA - TIONS		EXPENDED A	PPROPRIATIONS	
		INVEST	TMENTS	EXPENDITURES re	quiring appropriations
PROGRAMS Elements		Loans, investments, advances and other	Fixed assets	Remuneration	Operating
PROGRAM 1 Mission: Economy and Environment		Regional Develo	pment and Rurality		
1. Support for Local and Regional Development	100 203				
TOTAL	100 203			-	
PROGRAM 2 Mission: Economy and Environment		Municipal Infrast	tructure Modernizatio	n	
 Financial Assistance Programs associated with the Québec Infrastructures Plan 	233 984			3 349	848
 Other Financial Assistance Programs for Municipal Infrastructures 	164 599			22	62
TOTAL	398 583			3 371	909
PROGRAM 3 Mission: Administration and Justice		Compensation ir Assistance to Mu	n Lieu of Taxes and F unicipalities	inancial	
1. Compensation in lieu of Taxes	331 141				
2. Financial Support to Municipalities	19 808				
 Financial Measures of the Financial Partnership 	273 848				
TOTAL	624 798	-	-	-	-

EXPE	ENDED APPROPF	RIATIONS (cont'd))	=	UNEXPENDE		RIATIO	NS (EXCESS)	EXPENDITURES NOT REQUIRING APPROPRIATIONS
EXPEND	ITURES requiring	appropriations (cc	ont'd)		SUSPENSION OF RIGHT TO COMMIT	CAR OVE	RY- ERS	LAPSED (EXCESS)	
Doubtful accounts and other allowances	Transfer	Allocation to a special fund	Debt service						

This program provides financial support for local and regional development. It includes budgeted amounts allocated to regional development and the social economy as well as rurality support.

58 960	41 096		125		23	
- 58 960	41 096	-	125	-	23	

This program provides financing required to support municipalities in the maintenance of their assets, in paying down their cumulative deficits, and in bringing up to standard their drinking-water infrastructures. It also provides financing for similar work on municipal sewage treatment infrastructures and on drinking water and sewage conduits. It provides financial support for municipal infrastructure construction that targets local and regional development.

224 960		1 005	3 823	
161 239			3 276	
- 386 199	 	1 005	 7 099	

This program is intended to provide municipalities with compensation in lieu of taxes on property belonging to the Government, the health and social services and education networks, and foreign governments. It is also designed to support voluntary municipal amalgamation and to grant financial assistance to municipalities. It supports regional county municipalities, especially from the standpoint of land-use planning. This program also includes measures of the fiscal and financial agreement reached with municipalities.

329 672					1 469	
18 484					1 325	
273 823					25	
	. <u> </u>			. <u> </u>		
- 621 979	-	-	-	-	2 819	

AUTHORIZED APPROPRIATIONS, EXPENDITURES AND OTHER COSTS BY PROGRAM, ELEMENT AND SUPERCATEGORY (cont'd)

Fiscal year ended March 31, 2014 (in thousands of dollars)

(in thousands of dollars)						
	AUTHORIZED APPROPRIA - TIONS		EXPENDED	APPROPRIATIONS		
			2/0 2/0227			
		INVESTME	NTS	EXPENDITURES requ	iring appropriatio	
PROGRAMS Elements		Loans, investments, advances and other	Fixed assets	Remuneration	eration Operating	
PROGRAM 4 Mission: Administration and Justice		General Administrati	on			
. Administration Permanent(1)	4 113 10			2 461	405 10	
 Management Amortization of fixed assets 	67 863	2	3 996	28 604	15 822	
TOTAL	71 985	2	3 996	31 066	16 237	
1) Executive Power Act (CQLR, chapter E-18).						
PROGRAM 5 Nission: Administration and Justice		Commission municip	oale du Québec			
 Commission municipale du Québec Amortization of fixed assets 	3 152		29	2 138	982	
TOTAL	3 152		29	2 138	982	
PROGRAM 6 Mission: Economy and Environment		Housing				
1. Société d'habitation du Québec	406 883	75 076 (1)				

(1) This amount was posted to the net debt and is intended to provide for payment of the Société d'habitation du Québec's expenditures following completion of its work to implement the revised accounting standard governing transfer payments, which came into effect on April 1, 2012 (Ref. : Order in Council 210-2014).

EXPI	ENDED APPROPRIATIONS (c	ont'd)	=	UNEXPENDE		IONS (EXCESS)	EXPENDITURES NOT REQUIRING APPROPRIATIONS
EXPEND	ITURES requiring appropriatior	is (cont'd)		SUSPENSION OF RIGHT TO COMMIT	CARRY- OVERS	LAPSED (EXCESS)	
Doubtful accounts and other allowances	Allocation a speci Transfer fur	al					

The aim of this program is to allocate the resources needed so that the directors of the Department and its administrative units can work efficiently to manage the different programs, and also draw up and implement government orientations and policies for municipalities, complaint processing, as well as the development of all Québec's regions.

	234				1 013	
3 649	17 474	1 569			396	
3 649	17 708	1 569	 -	-	1 409	-

Through this program, the Commission municipale du Québec intervenes in matters concerning territorial organization, technical regulation, investigation, trusteeship, provisional administration, mediation and arbitration, and recognition of tax-exempt status. This program also permits it to investigate violations by elected municipal officials of the code of ethics and conduct of their municipality.

					2	
			 			4
-	-	-	 -	-	2	4

The objective of this program is to facilitate Québec citizens' access to adequate housing conditions, favour a quality habitat and living environment and support continuous improvement in housing.

_

- <u>331 807</u> - <u>331 807</u>

79

AUTHORIZED APPROPRIATIONS, EXPENDITURES AND OTHER COSTS BY PROGRAM, ELEMENT AND SUPERCATEGORY (cont'd)

Fiscal year ended March 31, 2014 (in thousands of dollars)

	AUTHORIZED APPROPRIA - TIONS	EXPENDED APPROPRIATIONS				
		INVESTME	ENTS	EXPENDITURES requi	ring appropriation	
PROGRAMS Elements		Loans, investments, advances and other	Fixed assets	Remuneration	Operating	
PROGRAM 7 Mission: Administration and Justice		Régie du logement				
1. Régie du logement Amortization of fixed assets	24 232		608	16 137	5 462	
TOTAL	24 232		608	16 137	5 462	
TOTAL FOR THE PORTFOLIO						
Voted Permanent	1 629 826 10	75 077	4 633	52 711	23 580 10	
Amortization of fixed assets				(1)		
TOTAL	1 629 836	75 077	4 633	52 711 ⁽¹⁾	23 590	

(1) Remuneration expenditure includes \$13 563K in wages for 112 senior public servants and management staff members.

SUMMARY OF EXPENDITURES BY SUPERCATEGORY	EXPENDITURES				
	REQUIRING APPROPRIA - TIONS	NOT REQUIRING APPROPRIA - TIONS			
Remuneration	52 711		52 711		
Operating	23 590	4 216	27 806		
Doubtful accounts and other allowances					
Transfer	1 400 353		1 400 353		
Allocation to a special fund	41 096		41 096		
Debt service					
	1 517 750	4 216	1 521 965		

EXPENDED APPROPRIATIONS (cont'd)			=	UNEXPENDE		FIONS (EXCESS)	EXPENDITURES NOT REQUIRING APPROPRIATIONS
EXPENDITURES requiring appropriations (cont'd)				SUSPENSION OF RIGHT TO COMMIT	CARRY- OVERS		
Doubtful accounts and other allowances	Allocatic a spe Transfer 1						

Under this program, the Régie du logement has the necessary resources to decide disputes between parties of residential leases, inform citizens about rights and obligations associated with a lease and to promote reconciliation between tenants and those who rent to them. Moreover, the Régie looks after the preservation of the stock of rental units in certain situations and, in these cases, assures the protection of tenants' rights.

					434	1 592	562
			-		434	1 592	562
	1 400 353	41 096		1 130	2 003	29 243	
							4 216
-	1 400 353	41 096	-	1 130	2 003	29 243	4 216

CHANGE IN INITIAL APPROPRIATIONS BY PROGRAM

Fiscal year ended March 31, 2014

(in thousands of dollars)	
---------------------------	--

PROGRAMS	INITIAL APPROPRIATIONS				
	Voted and Permanent	Already voted			
		Carry-overs	Voted on over more than one year		
Program 1 - Regional Development and Rurality Voted Permanent	97 593				
remanent	97 593	-			
Program 2 - Municipal Infrastructure Modernization Voted Permanent	435 751				
Permanent	435 751				
Program 3 - Compensation in Lieu of Taxes and Financial Assistance to Municipalities					
Voted Permanent	624 886				
	624 886	-	_		
Program 4 - General Administration Voted	72 710				
Permanent	<u> </u>				
Program 5 - Commission municipale du Québec					
Voted Permanent	2 580				
	2 580				
Program 6 - Housing Voted Permanent	331 873				
	331 873	_			
Program 7 - Régie du logement Voted Permanent	20 054				
	20 054				
TOTAL FOR THE PORTFOLIO					
Voted Permanent	1 585 445 10				
	1 585 455	_			

eur		TIONS	. ()	TRANSFERS AND JURISDICTION CHANGES		ADDITIONAL PERMANENT APPROPRIATIONS		AUTHORIZED APPROPRIATIONS
Associated with net voted appropriations	PLEMENTARY APPROPRIA Associated with proceeds from sales	Allotted by rulings	+,(-)	GIANGES	+	AFTROFRIATIONS	=	AFFROFRIATIONS
				2 610				100 203
				2 610				100 203
				(37 168)				398 583
				(37 168)				398 583
				(88)				624 798
				(88)				624 798
				(734)				71 976 10
				(734)				71 985
				572				3 152
				572				3 152
				75 010 				406 883
2 179				2 000				24 232
2 179				2 000				24 232
2 179 2 179				42 202 42 202				1 629 826 10 1 629 836

TRANSFER EXPENDITURES BY BENEFICIARY AND CATEGORY

Program 2 - Municipal Infrastructure Modernization Building Canada Fund-Quèbec - Communities and Large Urban Centres Components 22 215 Building Canada Fund-Quèbec - Major Infrastructure Component 8 440 Completion of Municipal Infrastructure Programs 149 448 Triarstructure Stimulation Fund 8 902 Northern Municipalities' Infrastructures 14 788 Program for the Casoline Tax and for the 2010-2013 Québec Contribution 24 921 Program for the Casoline Tax and for the 2010-2013 Québec Contribution 24 921 Program for the Casoline Tax and for the 2010-2013 Québec Contribution 24 921 Program for the Casoline Tax and for the 2010-2013 Québec Contribution 24 921 Program for the Renewal of Drinking Water and Sewage Conduits 36 689 Québec-Municipalities Infrastructure Works 124 788 11 000 Recreational Infrastructure Program 3833 11 727 - Program 3 : Compensation in Lieu of Taxes and Financial Assistance to Municipalities 714 Compensation in lieu of Taxes on Government Buildings 30 872 Compensation in lieu of Taxes on Government Buildings of Other Provinces, Foreign 3 376 Severnments, and International Organizations 5 951 Financial Active Arteristic Program 1 4 222 Financicii Measures of the Endonal Partnereship <td< th=""><th>PROGRAMS</th><th>AUTHORIZED APPROPRIATIONS</th><th colspan="3">TRANSFER EXPENDITURES</th></td<>	PROGRAMS	AUTHORIZED APPROPRIATIONS	TRANSFER EXPENDITURES		
Program 1 - Regional Development and Rurality				services	
Objective Entropreneurship Infrastructures 1 520 Connectivity (Cablecis Communities 3 335 1 542 Connectivity (Cablecis Communities 3 747 28 Condigency Development fruid 3 197 28 Fronds data cub developpent des Enthoires de la région 200 233 Fronds data cub intervention stratagique régionale 7 42 343 Fronds data cub intervention stratagique régionale 7 42 343 National Policy on Rurality 37 554 1 252 Off-road Vehicule Trait Networks 29 500al Economy 1685 Support for Territories in Difficulty 1 199 0 0 Other 205 2215 0 0 Total for Program 1 69 107 3 688 - Porgam 2- Municipal Infrastructure Modernization 22 215 0 0 0 Building Canada Fund-Québec - Communities and Large Urban Centres Components 2 2 215 0		-	Enterprises +	Institutions	
Connexting Furial Communities 3 335 1 542 Connexting For Outbee's Communities 3 197 28 Fonds data and development fund 742 333 Fonds data and development fund 742 343 National Policy on Rurally 3 752 1 252 Off-road Vehicule Tail Networks 29 5004 5004 Social Economy 1990					
Connectivity for Cudebac's Communities 5 784 Contingency Development fund 3 197 28 Fonds draide au development des territoires de la région 209 209 Gaspéss-lie-Se de-Maddelene 209 28 Fonds dritory-on Runtity 37 824 1 252 Off-road Vehicule Trail Networks 29 29 Social Economy 1 585 29 Support for Territories in Difficulty 1 199					
Contingario 3 197 28 Condis diale development Fund 3 09 29 Condis diale development fund the territorise de la région 209 23 Fonds diale du dévelopment fund the territorise de la région 3 478 523 Fonds diale xui hilalités régionales 3 478 523 Sodai Untervention stratégique régional 742 343 National Policy on Ruratity 1 565 50 Support for Traithes in Difficulty 1 199 - Other 205 - - Total for Program 1 59 107 3 688 - Program 2- Municipal Infrastructure Modernization 8 240 - - Building Canada Fund-Oubée c- Moyor Infrastructure Components 8 440 727 - Infrastructure Addre and for the 2012-013 Oubée Contribution 24 821 - - Program for the Renewal of Drinking Water and Savage Conduits 3 6889 - - - Outer Companiation in Lieu of Taxes and Financial Assistance to - - - - - Forgar 3 - Compensation in lieu of Taxes on Government Buildings of Other Provinces, Foreign 3 0 872 <td< td=""><td>-</td><td></td><td>1 542</td><td></td></td<>	-		1 542		
Fonds raide au development des territories de la région 209 Gaspésielles de la Madeleine 3.478 523 Fonds dritevention stratégionales 3.478 523 Fonds dritevention stratégioure régional 742 343 National Policy on Rurality 37.824 1.252 Off-road Vehicule Trail Networks 29 50dal Economy 1.665 Support for Territories in Difficulty 1.199 - - Other 200 - - - Program 1 59 107 3.688 - - Total for Program 1 59 107 3.688 - - Recreate Lind-Cubbec - Communities and Large Urban Centres Components 22 215 - - Building Canada Fund-Qubbec - Major Infrastructure Component 8 440 - - - Completion of Municipal Infrastructure Programs 149 449 727 - - - Program 1 8 202 2013 Qubbec Contribution 24 921 - - - Program 6 the Gasoline Tax and for the 2010-2013 Qubbec Contribution 24 921 - - - - <td< td=""><td></td><td></td><td>20</td><td></td></td<>			20		
Gaspässi-like-de-la-Madigheine 3 478 523 Fonds divide xu hilatives régionales 3 478 523 Fonds divide xu hilatives régionales 742 343 National Policy on Rurality 3 824 1 252 Off-oad Valicule Trail Networks 29 50ail Economy 1 585 Support for Territories in Difficulty 1 199			28		
Fonds d'aide aux initiatives régionales 3 478 523 Fonds d'aide aux initiatives régional 742 343 National Policy on Rurality 37 824 1 252 Off-rad Vehicule Trail Networks 29 1 Social Economy 1 585 5 Support for Territories in Difficulty 1 199		209			
National Policy on Runity 37 824 1 252 Off-road Vehicule Trail Networks 29 29 Social Economy 1 585 Support for Territories in Difficulty 1199 Offer 205 Total for Program 1 59 107 3 688 Program 2- Municipal Infrastructure Modernization 8 440 Building Canada Fund-Quebec - Communities and Large Urban Centres Components 8 440 Completion of Municipal Infrastructure Component 8 440 Completion of Municipal Infrastructure Component 8 440 Infrastructure Simulation Fund 8 902 Nothern Municipalities Infrastructure Component 8 440 Infrastructure Simulation Fund 8 902 Nothern Municipalities Infrastructures 14 788 Program for the Renewal of Drinking Water and Sewage Conduits 36 689 Other 280 Total for Program 2 394 303 Other 280 Compensation in Lieu of Taxes and Financial Assistance to Municipalities 714 Compensation in Nunicipalities 5 951 Financial Assistance Porgram Core Regional County Municipalities 5 951 <		3 478	523		
Off-road Vehicule Trait Networks 29 Social Economy 1585 Support for Territories in Difficulty 1199 Other 205 Total for Program 1 59 107 Building Canada Fund-Québec - Communities and Large Urban Centres Components 22 215 Building Canada Fund-Québec - Major Infrastructure Rograms 8440 Competition of Municipal Infrastructure Programs 149 448 Infrastructure Simulation Fund 8402 Northern Municipalities' Infrastructure Programs 147 88 Program for the Gasoline Tax and for the 2010-2013 Québec Contribution 24 921 Program for the Renewal Of Dinking Water and Sewage Conduits 36 689 Québee-Municipalities Infrastructure Vorks 12 788 Other 280 Total for Program 2 394 303 Program 7 1 308 303 Other 280 Compensation in lieu of Taxes and Financial Assistance to Municipalities 714 Assistance to Demerging Municipalities 714 Compensation in lieu of Taxes on Government Buildings of Other Provinces, Foreign Governments and Interpolition Signations 30 872 Compensation in lieu of Taxes on Government Buildings 31 376 Governments, and Interpolition Equipment 4 222 Financicil Assistance Program 107 approtein for the Econol Stother Provi	Fonds d'intervention stratégique régional	742	343		
Sozial Economy 1 885 Support for Territories in Difficulty 1 199 Other 205 Total for Program 1 59 107 3 688 - Program 2 - Municipal Infrastructure Modernization 22 215 5 Building Canada Fund-Ouebee - Communities and Large Urban Centres Components 22 215 7 Completion of Municipal Infrastructure Component 8 440 727 Infrastructure Stimulation Fund 8 902 727 Northern Municipal Terristoricure Programs 14 788 727 Outbee - Major Infrastructure Stimulation Fund 24 921 727 Program for the Renewal of Drinking Water and Sewage Conduits 36 889 0 Quebee-Chuncipalities Infrastructure Works 124 788 11 000 Recreational Infrastructure Program 3 833 0 Other 280 - Total for Program 2 394 303 11 727 - Program 10 Texes and Financial Assistance to Municipalities 714 Compensation in Ileu of Taxes and Financial Assistance to Municipalities 714 Compensation in Ileu of Taxes on Government Buildings of Other Provinces, Foreign Governments, and International Organization	National Policy on Rurality	37 824	1 252		
Support for Territories in Difficulty 1 199 Other 205 Total for Program 1 59 107 3 688 - Program 2 - Municipal Infrastructure Modernization 2 215 3 808 - Building Canada Fund-Oubee - Communities and Large Urban Centres Components 2 440 727 Completion of Municipal Infrastructure Programs 14 9448 727 Infrastructure Stimulation Fund 8 900 Northern Municipalities Infrastructures 14 788 Program for the Gasoline Tax and for the 2010-2013 Québec Contribution 24 921 74 Program for the Renewal of Drinking Water and Savage Conduits 124 788 11 000 Recreational Infrastructure Works 124 788 11 000 Other 280	Off-road Vehicule Trail Networks	29			
Other 205 Total for Program 1 59 107 3 688 - Program 2 - Municipal Infrastructure Modernization 8 440 727 Building Canada Fund-Québee - Communities and Large Urban Centres Components 22 215 8 440 Completion of Municipal Infrastructure Programs 8 440 727 Infrastructure Stimulation Fund 8 902 727 Northern Municipal Instructures 14 788 727 Program for the Gasoline Tax and for the 2010-2013 Québec Contribution 24 921 Program for the Reasoline Tax and for the 2010-2013 Québec Contribution 24 921 Program for the Renewal of Drinking Water and Sewage Conduits 36 689 Québec-Municipalities Infrastructure Vorks 124 788 11 000 Recreational Infrastructure Program 3833 0 Other 280 280 Total for Program 2 394 303 11 727 - Program 3 - Compensation In Lieu of Taxes and Financial Assistance to Municipalities 714 206 6893 Compensation In lieu of Taxes on Government Buildings of Other Provinces, Foreign Governments, and International Organizations 30 872 Financial Assistance Program for Regional Quity Municipalities 5 951 5 Financial Assistance Program for Regional Quity Municipalities 5 951 5 Finan	Social Economy	1 585			
Total for Program 1 59 107 3 688 - Program 2 • Municipal Infrastructure Modernization 8 440 727 Building Canada Fund-Québec - Major Infrastructure Programs 149 448 727 Infrastructure Stimulation Fund 8 902 727 Northern Municipalities' Infrastructure Programs 149 448 727 Program for the Renewal O Tonking Water and Sewage Conduits 3 6889 000 Québec-Municipalities Infrastructure Works 124 788 11 000 Recreational Infrastructure Program 384 303 11 727 - Total for Program 2 394 303 11 727 - Program 3 - Compensation in Lieu of Taxes and Financial Assistance to Municipalities 714 - Municipalities 714 296 893 - - Compensation in lieu of Taxes on Government Buildings of Other Provinces, Foreign Government, Buildings of Other Provinces, Foreign Government, and International Organizations 3872 - Compensation in lieu of Taxes on Government Buildings of Other Provinces, Foreign Government, and International County Municipalities 5 951 - Financial Advance for Regional County Municipalities 5 951 - - Financial Advanciga County Mu	Support for Territories in Difficulty	1 199			
Program 2 - Municipal Infrastructure Modernization Building Canada Fund-Québec - Communities and Large Urban Centres Components 22 215 Building Canada Fund-Québec - Major Infrastructure Programs 149 448 Completion of Municipal Infrastructure Programs 149 448 Infrastructure Stimulation Fund 8 902 Northern Municipalities' Infrastructures 14 788 Program for the Gasoline Tax and for the 2010-2013 Québec Contribution 24 921 Program for the Renewal of Drinking Water and Sewage Conduits 36 689 Québee-Municipalities Infrastructure Works 124 788 11 000 Recreational Infrastructure Program 3833 - Other 2800 - - Total for Program 2 394 303 11 727 - Program 3 - Compensation in Lieu of Taxes and Financial Assistance to Municipalities 714 - Compensation in lieu of Taxes on Government Buildings 30 872 - Compensation in lieu of Taxes on Government Buildings of Other Provinces, Foreign 3 376 - Governments, and International Organizations 5 951 - - Financial Assistance Program for Regional County Municipalities 5 951 - -	Other	205			
Building Canada Fund-Québec - Communities and Large Urban Centres Components 22 215 Building Canada Fund-Québec - Major Infrastructure Component 8 440 Completion of Municipal Infrastructure Programs 149 448 727 Infrastructure Stimulation Fund 8 902 Northern Municipalities' Infrastructures 14 788 Program for the Gasoline Tax and for the 2010-2013 Québec Contribution 24 921 Program for the Renewal of Drinking Water and Sewage Conduits 36 689 Québec-Municipalities Infrastructure Works 12 4 788 11 000 Recreational Infrastructure Program 3 833 - Other 280 - - Total for Program 2 394 303 11 727 - Program for Networks 296 893 - - Compensation in Lieu of Taxes and Financial Assistance to 296 893 - - Municipalities 714 Compensation in lieu of Taxes on Government Buildings 30 872 - - Compensation in lieu of Taxes on Government Buildings of Other Provinces, Foreign 3376 - - - Financial Compensation for Antipolitions Equipment 4 222 - - -	Total for Program 1	59 107	3 688		
Building Canada Fund-Québec - Major Infrastructure Component 8 440 Completion of Municipal Infrastructure Programs 149 448 727 Infrastructure Simulation Fund 8 902 Northern Municipalities' Infrastructures 14 788 Program for the Gasoline Tax and for the 2010-2013 Québec Contribution 24 921 Program for the Renewal O Dinking Water and Sewage Conduits 36 6689 Québec-Municipalities 11 727 Recreational Infrastructure Program 383 3 Other 280 Total for Program 2 394 303 11 727 Program 3 - Compensation in Lieu of Taxes and Financial Assistance to 426 683 Municipalities 714 - Assistance to Demerging Municipalities 714 Compensation in lieu of Taxes on Government Buildings 30 872 Compensation in lieu of Taxes on Government Buildings of Other Provinces, Foreign 3376 Governments, and International Organizations 5 951 Financial Assistance Program for Regional County Municipalities 5 951 Financial Assistance Program for Regional County Municipalities 727 848 Implementation of the metropolitan land use and development plan of the 1700 Commu	Program 2 - Municipal Infrastructure Modernization				
Completion of Municipal Infrastructure Programs149 448727Infrastructure Stimulation Fund8 902Northerm Municipalities infrastructures14 788Program for the Gasoline Tax and for the 2010-2013 Québec Contribution24 921Program for the Gasoline Tax and for the 2010-2013 Québec Contribution24 921Program for the Renewal of Drinking Water and Sewage Conduits36 689Québec-Municipalities Infrastructure Program3833Other280Total for Program 2394 303Program 3 - Compensation in Lieu of Taxes and Financial Assistance to Municipalities714Compensation in Lieu of Taxes on Buildings of the Health and Social Services and Education Networks296 893Compensation in lieu of Taxes on Government Buildings30 872Compensation in lieu of Taxes on Government Buildings of Other Provinces, Foreign Governments, and International Organizations376Financial Assistance Program for Regional County Municipalities5 951Financial Assistance Tooplitan land use and development plan of the Communauté métropolitan in due and development plan of the Communauté métropolitan du use and development plan of the Communauté métropolitan du use and development plan of the Communauté métropolitan du use and the Ville de Québec1 472Other4 461	Building Canada Fund-Québec - Communities and Large Urban Centres Components	22 215			
Infrastructure Stimulation Fund 8 902 Northern Municipalities' Infrastructures 14 788 Program for the Gasoline Tax and for the 2010-2013 Québec Contribution 24 921 Program for the Renewal of Drinking Water and Sewage Conduits 36 689 Québec-Municipalities Infrastructure Works 124 788 11 000 Recreational Infrastructure Program 3833	Building Canada Fund-Québec - Major Infrastructure Component	8 440			
Northern Municipalities' Infrastructures14 788Program for the Gasoline Tax and for the 2010-2013 Québec Contribution24 921Program for the Reneval of Drinking Water and Sewage Conduits36 689Québec-Municipalities Infrastructure Works124 788Other280Total for Program 2394 303Program 5 - Compensation in Lieu of Taxes and Financial Assistance to Municipalities714Compensation in lieu of Taxes and Financial Assistance to Municipalities714Compensation in lieu of Taxes on Buildings of the Health and Social Services and Education Networks296 893Compensation in lieu of Taxes on Government Buildings30 872Compensation in lieu of Taxes on Government Buildings of Other Provinces, Foreign Governments, and International Organizations376Financial Assistance 7 of the Financial Pathership273 848Implementation of the Financial Pathership273 848Implementation of the Actuarial Deficit of Retirement Plans of the Ville de Québec1 472Other4461Total for Program 3624 798Compensation-Compensation for Activarial Deficit of Retirement Plans of the Ville de Québec1 472Other4 461Cotal for Program 3-Cotal for Program 3-Cotal for Program 3-Cotal for Program 3-Cotal for Program 4 - General Administration-Other1 4795	Completion of Municipal Infrastructure Programs	149 448	727		
Program for the Gasoline Tax and for the 2010-2013 Québec Contribution 24 921 Program for the Renewal of Diriking Water and Sewage Conduits 36 689 Québec-Municipalities Infrastructure Works 124 788 11 000 Recreational Infrastructure Program 3833	Infrastructure Stimulation Fund	8 902			
Program for the Renewal of Drinking Water and Sewage Conduits 36 689 Québec-Municipalities Infrastructure Works 124 788 Recreational Infrastructure Program 3833 Other 280 Total for Program 2 394 303 11 727 Program 3 - Compensation in Lieu of Taxes and Financial Assistance to Municipalities 714 Compensation in lieu of Taxes on Buildings of the Health and Social Services and Education Networks 296 893 Compensation in lieu of Taxes on Government Buildings 30 872 Compensation in lieu of Taxes on Government Buildings of Other Provinces, Foreign Governments, and International Organizations 3 951 Financial Assistance Program for Antipolituin Equipment 4 222 Financial Measures of the Financial Partnership 273 848 Implementation of the metropolitan land use and development plan of the Communatule metropolitanie de Québec 1 700 Measures of the Agreement on Governance in the Eeyou Istchee James Bay territory 996 Support for Municipal Amalgamation 293 Support for Vunicipal Amalgamation 293 Support	Northern Municipalities' Infrastructures	14 788			
Québec-Municipalities Infrastructure Works124 78811 000Recreational Infrastructure Program3 833280Other280280Total for Program 2394 30311 727Program 3 - Compensation in Lieu of Taxes and Financial Assistance to Municipalities714Assistance to Demerging Municipalities714Compensation in lieu of Taxes on Buildings of the Health and Social Services and Education Networks296 893Compensation in lieu of Taxes on Government Buildings30 872Compensation in lieu of Taxes on Government Buildings of Other Provinces, Foreign Governments, and International Organizations376Financial Assistance Program for Regional County Municipalities5 951Financial Assistance Program for Regional County Municipalities5 951Financial Measures of the Financial Partnership273 848Implementation of the metropolitan land use and development plan of the Communauté métropolitanie de Québec1 472Measures of the Agreement on Governance in the Eeyou Istchee James Bay territory Support for Municipal Amalgamation293Support for Hactuarial Deficit of Retirement Plans of the Ville de Québec1 472Other4 461Total for Program 3624 798Cottar-Program 4 - General Administration1 479Other1 4795	Program for the Gasoline Tax and for the 2010-2013 Québec Contribution	24 921			
Recreational Infrastructure Program 3 833 Other 280 Total for Program 2 394 303 11 727 Program 3 - Compensation in Lieu of Taxes and Financial Assistance to Municipalities Assistance to Demerging Municipalities Compensation in lieu of Taxes on Buildings of the Health and Social Services and 296 893 Education Networks Compensation in lieu of Taxes on Government Buildings Compensation in lieu of Taxes on Government Buildings of Other Provinces, Foreign Governments, and International Organizations Financial Assistance Program for Regional County Municipalities Spinancial Measures of the Financial Partnership Part 4 222 Financial Measures of the Financial Partnership Z73 848 Implementation of the metropolitan led Quebec Measures of the Agreement on Governance in the Eeyou Istchee James Bay territory Support for Municipal Amalgamation Z93 Support for the Actuarial Deficit of Retirement Plans of the Ville de Québec 1472 Other Additional Deficit of Retirement Plans of the Ville de Québec 1472 Other 1472 Other 1472 0 	Program for the Renewal of Drinking Water and Sewage Conduits	36 689			
Other280Total for Program 2394 30311 727-Program 3 - Compensation in Lieu of Taxes and Financial Assistance to Municipalities714Assistance to Demerging Municipalities714Compensation in lieu of Taxes on Buildings of the Health and Social Services and Education Networks296 893Compensation in lieu of Taxes on Government Buildings of Other Provinces, Foreign Government, and International Organizations30 872Financial Assistance Program for Regional County Municipalities5 951Financial Compensation for Antipollution Equipment4 222Financial Compensation of the Financial Partnership273 848Implementation of the entropolitan land use and development plan of the Communauté métropolitaine de Québec1 472Measures of the Agreement on Governance in the Eeyou Istchee James Bay territory Support for Municipal Amalgamation293 293 293 293Support for Vunicipal Analgamation293 293 293 294-Total for Program 3624 798-Program 4 - General Administration1 4795Other1 4795	Québec-Municipalities Infrastructure Works	124 788	11 000		
Total for Program 2 394 303 11 727 - Program 3 - Compensation in Lieu of Taxes and Financial Assistance to Municipalities 714 Assistance to Demerging Municipalities 714 Compensation in lieu of Taxes on Buildings of the Health and Social Services and Education Networks 296 893 Compensation in lieu of Taxes on Government Buildings 30 872 Compensation in lieu of Taxes on Government Buildings of Other Provinces, Foreign Governments, and International Organizations 3376 Financial Assistance Program for Regional County Municipalities 5 951 Financial Compensation for Antipollution Equipment 4 222 Financial Measures of the Financial Partnership 273 848 Implementation of the metropolitain land use and development plan of the 1 700 Communauté métropolitaine de Québec 1 472 Other 4 461 Total for Program 3 624 798 - Other 1 479 5	Recreational Infrastructure Program	3 833			
Program 3 - Compensation in Lieu of Taxes and Financial Assistance to Municipalities 714 Assistance to Demerging Municipalities 714 Compensation in lieu of Taxes on Buildings of the Health and Social Services and 296 893 296 893 Compensation in lieu of Taxes on Government Buildings 30 872 Compensation in lieu of Taxes on Government Buildings of Other Provinces, Foreign Governments, and International Organizations 3376 Financial Assistance Program for Regional County Municipalities 5 951 Financial Compensation for Antipollution Equipment 4 222 Financial Measures of the Financial Partnership 273 848 Implementation of the metropolitan land use and development plan of the 1 700 Communauté métropolitane de Québec Measures of the Agreement on Governance in the Eeyou Istchee James Bay territory 996 Support for Municipal Amalgamation 293 293 Support for the Actuarial Deficit of Retirement Plans of the Ville de Québec 1 472 - Other 4 461 - - Total for Program 3 624 798 - - Other 1 479 5 -	Other	280			
Municipalities 714 Assistance to Demerging Municipalities 714 Compensation in lieu of Taxes on Buildings of the Health and Social Services and 296 893 Education Networks 30 872 Compensation in lieu of Taxes on Government Buildings of Other Provinces, Foreign Governments, and International Organizations 3 376 Financial Assistance Program for Regional County Municipalities 5 951 Financial Compensation for Antipollution Equipment 4 222 Financial Measures of the Financial Partnership 273 848 Implementation of the metropolitan land use and development plan of the Communauté métropolitane de Québec 1 700 Comport for Municipal Amalgamation 293 Support for Municipal Amalgamation 293 Support for the Actuarial Deficit of Retirement Plans of the Ville de Québec 1 472 Other 4 461	Total for Program 2	394 303	11 727		
Assistance to Demerging Municipalities 714 Compensation in lieu of Taxes on Buildings of the Health and Social Services and 296 893 Compensation in lieu of Taxes on Government Buildings 30 872 Compensation in lieu of Taxes on Government Buildings of Other Provinces, Foreign Governments, and International Organizations 3376 Financial Assistance Program for Regional County Municipalities 5 951 Financial Compensation for Antipollution Equipment 4 222 Financial Measures of the Financial Partnership 273 848 Implementation of the metropolitan land use and development plan of the 1700 Communauté métropolitan land use and development plan of the 293 Support for Municipal Amalgamation 293 Support for the Actuarial Deficit of Retirement Plans of the Ville de Québec 1 472 Other 4 461 Total for Program 3 624 798 Program 4 - General Administration 1 479 5	Program 3 - Compensation in Lieu of Taxes and Financial Assistance to				
Compensation in lieu of Taxes on Buildings of the Health and Social Services and Education Networks296 893Compensation in lieu of Taxes on Government Buildings30 872Compensation in lieu of Taxes on Government Buildings of Other Provinces, Foreign Governments, and International Organizations3 376Financial Assistance Program for Regional County Municipalities5 951Financial Compensation for Antipollution Equipment4 222Financial Measures of the Financial Partnership273 848Implementation of the metropolitain land use and development plan of the Communauté métropolitaine de Québec1 700Measures of the Agreement on Governance in the Eeyou Istchee James Bay territory Support for Municipal Amalgamation293Support for the Actuarial Deficit of Retirement Plans of the Ville de Québec1 472Other4 461Total for Program 3624 798Forgram 4 - General Administration1 479Other1 479Support1 479Support1 479Support1 479Support1 479Support1 479Support Support A - Seneral AdministrationSupport Support A - Seneral AdministrationSupport A	•	714			
Compensation in lieu of Taxes on Government Buildings of Other Provinces, Foreign Governments, and International Organizations3 376Financial Assistance Program for Regional County Municipalities5 951Financial Compensation for Antipollution Equipment4 222Financial Measures of the Financial Partnership273 848Implementation of the metropolitan land use and development plan of the Communauté métropolitaine de Québec1 700Measures of the Agreement on Governance in the Eeyou Istchee James Bay territory Support for Municipal Amalgamation293Support for the Actuarial Deficit of Retirement Plans of the Ville de Québec1 472Other4 461Total for Program 3624 798Program 4 - General Administration Other1 479Other1 479Other1 479Support1 479 <tr< td=""><td>Compensation in lieu of Taxes on Buildings of the Health and Social Services and</td><td></td><td></td><td></td></tr<>	Compensation in lieu of Taxes on Buildings of the Health and Social Services and				
Governments, and International Organizations Financial Assistance Program for Regional County Municipalities 5 951 Financial Compensation for Antipollution Equipment 4 222 Financial Measures of the Financial Partnership 273 848 Implementation of the metropolitan land use and development plan of the 1 700 Communauté métropolitaine de Québec 996 Measures of the Agreement on Governance in the Eeyou Istchee James Bay territory 996 Support for Municipal Amalgamation 293 Support for the Actuarial Deficit of Retirement Plans of the Ville de Québec 1 472 Other 4 461 Total for Program 3 624 798 Program 4 - General Administration 1 479 5	Compensation in lieu of Taxes on Government Buildings	30 872			
Financial Compensation for Antipollution Equipment 4 222 Financial Measures of the Financial Partnership 273 848 Implementation of the metropolitan land use and development plan of the 1 700 Communauté métropolitaine de Québec 1 700 Measures of the Agreement on Governance in the Eeyou Istchee James Bay territory 996 Support for Municipal Amalgamation 293 Support for the Actuarial Deficit of Retirement Plans of the Ville de Québec 1 472 Other 4 461 Total for Program 3 624 798 Program 4 - General Administration 0 ther Other 1 479 5		3 376			
Financial Compensation for Antipollution Equipment 4 222 Financial Measures of the Financial Partnership 273 848 Implementation of the metropolitan land use and development plan of the 1 700 Communauté métropolitaine de Québec 1 700 Measures of the Agreement on Governance in the Eeyou Istchee James Bay territory 996 Support for Municipal Amalgamation 293 Support for the Actuarial Deficit of Retirement Plans of the Ville de Québec 1 472 Other 4 461 Total for Program 3 624 798 Program 4 - General Administration 0 ther Other 1 479 5	-	5 951			
Implementation of the metropolitan land use and development plan of the 1 700 Communauté métropolitaine de Québec 996 Measures of the Agreement on Governance in the Eeyou Istchee James Bay territory 996 Support for Municipal Amalgamation 293 Support for the Actuarial Deficit of Retirement Plans of the Ville de Québec 1 472 Other 4 461 Total for Program 3 624 798 Program 4 - General Administration 0ther Other 1 479		4 222			
Communauté métropolitaine de Québec 996 Measures of the Agreement on Governance in the Eeyou Istchee James Bay territory 996 Support for Municipal Amalgamation 293 Support for the Actuarial Deficit of Retirement Plans of the Ville de Québec 1 472 Other 4 461 Total for Program 3 624 798 Program 4 - General Administration 1 479 Other 1 479	Financial Measures of the Financial Partnership	273 848			
Support for Municipal Amalgamation 293 Support for the Actuarial Deficit of Retirement Plans of the Ville de Québec 1 472 Other 4 461 Total for Program 3 624 798 Program 4 - General Administration Other		1 700			
Support for Municipal Amalgamation 293 Support for the Actuarial Deficit of Retirement Plans of the Ville de Québec 1 472 Other 4 461 Total for Program 3 624 798 Program 4 - General Administration Other		996			
Other 4 461 Total for Program 3 624 798 - - Program 4 - General Administration 0ther 1 479 5	Support for Municipal Amalgamation	293			
Total for Program 3 624 798 - Program 4 - General Administration Other 1 479 5	Support for the Actuarial Deficit of Retirement Plans of the Ville de Québec	1 472			
Program 4 - General Administration Other 1 479 5	Other	4 461			
Other <u>1479</u> <u>5</u>	Total for Program 3	624 798			
	Program 4 - General Administration				
Total for Program 4 1 479 5 -	Other	1 479	5		
	Total for Program 4	1 479	5	-	

TRANSFER EXPENDITURES (cont'd) School boards and educational establishments + Non-profit organizations Government enterprises and agencies Total 2014 1 520 1 520 1 520 507 1 287 3 335 5 243 541 5 784 780 2 263 3 072 145 64 209 1 192 1 740 3 455	Tota 2013 532 676 5 728 1 206 242
and educational establishments + Municipalities + Non-profit organizations + Individuals + agencies = 2014 1 520 507 1 287 5 243 541 780 2 263 1 45 64 1 192 1 740 3 455	2013 532 676 5 728 1 206
1 520 1 520 507 1 287 3 335 5 243 541 5 784 780 2 263 3 072 145 64 209 1 192 1 740 3 455	532 676 5 728 1 206
507 1 287 3 335 5 243 541 5 784 780 2 263 3 072 145 64 209 1 192 1 740 3 455	676 5 728 1 206
507 1 287 3 335 5 243 541 5 784 780 2 263 3 072 145 64 209 1 192 1 740 3 455	676 5 728 1 206
5 243 541 5 784 780 2 263 3 072 145 64 209 1 192 1 740 3 455	5 728 1 206
780 2 263 3 072 145 64 209 1 192 1 740 3 455	1 206
145 64 209 1 192 1 740 3 455	
1 192 1 740 3 455	240
	- 72
205 194 742	2 624
156 35 103 1 313 37 824	38 813
29 29 29	96
900 685 1 585	1 605
1 199 1 199	6 108
175 30 205	2 003
<u>156</u> <u>45 450</u> <u>9 665</u> <u>-</u> <u>58 960</u>	59 632
21 135 1 080 22 215	13 920
8 140 300 8 440	6 424
274 142 250 2 920 146 171	151 409
8 278 623 8 902	8 386
14 788 14 788	15 071
24 921 24 921	13 440
36 689 36 689	36 689
2 081 92 610 14 270 119 961	100 353
277 3 133 423 3 833	2 580
280 280	270
<u>2 632</u> <u>351 943</u> <u>19 898</u> <u>-</u> <u>-</u> <u>386 199</u>	348 542
714 714	819
296 893 296 893	295 444
29 403 29 403	27 126
219 3 157 3 376	3 003
5 951 5 951	5 976
4 222 4 222	4 244
273 823 273 823	273 906
1 700 1 700	4(
996 996	
293 293	308
1 472 1 472	1 444
<u>2 024</u> <u>1 113</u> <u>3 137</u>	3 513
<u>219</u> <u>620 647</u> <u>1 113</u> <u>-</u> <u>621 979</u>	615 823
<u>23</u> <u>132</u> <u>1249</u> <u>1409</u>	1 412
23 132 1 249 1 409	1 412

TRANSFER EXPENDITURES BY BENEFICIARY AND CATEGORY (cont'd)

PROGRAMS	AUTHORIZED APPROPRIATIONS	TRANSFER EXPENDITURES		
		Enterprises	Health and social services + institutions +	
Program 6 - Housing				
Assistance for Social, Community and Affordable Housing	242 020			
Home Improvement Assistance	64 836			
Société d'habitation du Québec - Operations	24 545			
Support for Development of the Québec Housing Industry	406	290		
Total for Program 6	331 807	290		
Total appropriations and expenditures	1 411 494	15 710		

	TRANSFER EXPENDITURES (cont'd)									
School boards and educational establishments +	Municipalities +	Non-profit organizations	+ Individuals	Government enterprises and + agencies	Total =2014	Total 2013				
		454.444	00.000		0.40,000	070.004				
		151 411	90 609		242 020	276 991				
		97	64 739		64 836	72 603				
				24 545	24 545	49 896				
		116			406	372				
		151 624	155 348	24 545	331 807	399 862				
3 030	1 018 171	183 549	155 348	24 545	1 400 353	1 425 271				

TRANSFER EXPENDITURES BREAKDOWN BY EXPENDITURE CATEGORY

Fiscal year ended March 31, 2014 (in thousands of dollars)

TOTAL FOR THE PORTFOLIO	1 411 494	1 400 353	1 425 271
Support	881 896	870 755	895 828
Interest	149 029	149 029	158 404
Capital	356 024	356 024	338 657
Operating	5 523	5 523	6 985
Remuneration	19 022	19 022	25 397
		2014	2013
	AUTHORIZED APPROPRIATIONS	TRANSFER EXPENDITURES	

EXPENDITURES FOR ALLOCATION TO A SPECIAL FUND BREAKDOWN BY EXPENDITURE CATEGORY

	AUTHORIZED APPROPRIATIONS	EXPENDITURES FOR ALLOCATION TO A SPECIAL FUND		
		2014	2013	
Support	41 096	41 096_	55 017	
TOTAL FOR THE PORTFOLIO	41 096	41 096	55 017	

REVENUE BY CATEGORY, SUBCATEGORY AND SUB-SUBCATEGORY

Fiscal year ended March 31, 2014 (in thousands of dollars)

	2014	2013
Duties and permits		
Motor vehicles		
Régie des marchés agricoles	83_	68
	83	68
	83	68
Other		
Case studies	552	515
Application for authorization - Agricultural zone	565	569
Grains marketing	219	234
Marketing Slaughterhouses and plants	96 273	108 258
CPTAQ declaration	115	114
Commercial fishing	75	76
Preparation and canning	70	69
Restaurant and food retail sector	12 962	12 485
Miscellaneous	121	85
	15 047	14 511
atal duties and normits	15 130	14 579
Total duties and permits		
Miscellaneous revenue		
Sales of goods and services		
Water	84	98
Hauling-slip	65	74
Dues - Monitoring of milk use	529	484
Other assistance to farmers	1 005	975
Miscellaneous	188_	149
	1 871	1 780
nterest		
Loans to fishermen	9	59
Miscellaneous	44	50
	53	109
Recoveries		
Prior years' expenditures	285	427
Prior years' subsidies	1 748	4 712 23
Miscellaneous	15_	
	2 049	5 163
Fhird-party transfers and donations Fixed assets – Grants/subsidies and contributions from unrelated third parties	300	
	300	_
Fotal miscellaneous revenue	4 273	7 052
otal own-source revenue	19 403	21 631
	40.402	04.004
Total revenue	19 403	21 631

Note: This revenue excludes operations related to specified purpose accounts under the portfolio's responsibility (See Part A, Point 4).

APPROPRIATIONS, EXPENDITURES AND INVESTMENTS BY PROGRAM

Fiscal year ended March 31, 2014 (in thousands of dollars)

PROGRAMS	AUTHORIZED APPROPRIA- TIONS	EXPENDITURES	INVESTMENTS	UNEXPENDED APPROPRIA- TIONS	EXCESS
PROGRAM 1					
Bio-food Business Development, Training and Food Quality					
Voted	463 810	412 735	19 803	31 272	
Permanent	115	102		13	
Not requiring appropriations		16 351			
	463 925	429 188	19 803	31 286	
PROGRAM 2					
Government Agencies					
Voted	629 068	619 665	354	9 049	
Permanent	7	7			
Not requiring appropriations		259			
	629 075	619 932	354	9 049	
	1 093 000	1 049 120	20 156	40 334	-

TOTAL FOR THE PORTFOLIO

Voted Permanent Not requiring appropriations	1 092 878 122 1 093 000	1 032 400 109 16 610 1 049 120	20 156 20 156	40 321 13 40 334	
Expenditure Loans, investments, advances and other Fixed assets	1 051 913 3 660 37 427 1 093 000	1 049 120	1 20 155 20 156	19 404 3 659 17 272 40 334	-

AUTHORIZED APPROPRIATIONS, EXPENDITURES AND OTHER COSTS BY PROGRAM, ELEMENT AND SUPERCATEGORY

Fiscal year ended March 31, 2014 (in thousands of dollars)

	AUTHORIZED					
	APPROPRIA - TIONS	EXPENDED APPROPRIATIONS				
		INVESTME	NTS	EXPENDITURES requ	iring appropriation	
PROGRAMS Elements		Loans, investments, advances and other	Fixed assets	Remuneration	Operating	
PROGRAM 1 Mission: Economy and Environment		Bio-food Business D Quality	evelopment, Tra	ining and Food		
 Development of Agricultural and Bio-food Businesses as well as Fisheries and Aquaculture Businesses 	292 639		349	45 744	7 375	
2. Institut de technologie agroalimentaire	21 134		619	17 270	2 325	
3. Animal Health and Food Inspection	58 696		466	24 819	13 717	
 Administration and Management Services Permanent(1) Permanent(2) Amortization of fixed assets Downward changes in provisions 	91 341 102 13		18 367	26 071	26 157 102	
TOTAL	463 925	1	19 802	113 904	49 677	
 Executive Power Act (CQLR, chapter E-18). Public Administration Act (CQLR, chapter A-6.01).					
PROGRAM 2 Mission: Economy and Environment		Government Agencie	es			
1. La Financière agricole du Québec	615 000					
 Commission de protection du territoire agricole du Québec 	9 215		328	7 313	1 552	
Amortization of fixed assets						
 Régie des marchés agricoles et alimentaires du Québec 	4 853		26	3 259	978	
Permanent(1) Amortization of fixed assets	7					
TOTAL	629 075		354	10 572	2 531	
(1) Financial Administration Act (CQLR, chapter A-6	.001).					

EXPENDED APPROPRIATIONS (cont'd)			=	UNEXPENDE	D APPROPRIATI	ONS (EXCESS)	EXPENDITURES NOT REQUIRING APPROPRIATIONS	
EXPENDITURES requiring appropriations (cont'd)			SUSPENSION OF RIGHT TO COMMIT	CARRY- OVERS	LAPSED (EXCESS)			
Doubtful accounts and other allowances	Transfer	Allocation to a special fund	Debt service					

The objective of this program is to develop potential and improve technological performance related to the production, processing and preservation of bio-food products while promoting respect for the environment. Its purpose is also to train competent people in these fields and assure food safety.

4	229 238		50	4 156	5 722	
	830				89	
	19 183				510	
				697	20 048	
		 	 		13	17 073 (721)
4	249 251	 	 50	4 853	26 383	16 351

The objective of this program is to foster sound management of agricultural risk by offering, in particular, a range of financial tools to ensure the financial and economic stability of Québec agricultural businesses and make succession planning easier. The program also seeks to promote effective marketing of agricultural and food products and preserve the vocation of arable land.

	606 563			8 437	
				22	
					240
			379	211	
7					19
7	606 563	 	 379	8 670	259

AUTHORIZED APPROPRIATIONS, EXPENDITURES AND OTHER COSTS BY PROGRAM, ELEMENT AND SUPERCATEGORY (cont'd)

Fiscal year ended March 31, 2014

(in thousands	of	dollar	s)
---------------	----	--------	----

	AUTHORIZED APPROPRIA - TIONS		EXPENDED /	APPROPRIATIONS	
		INVEST	MENTS	EXPENDITURES requ	iring appropriations
PROGRAMS Elements		Loans, investments, advances and other	Fixed assets	Remuneration	Operating
TOTAL FOR THE PORTFOLIO					
Voted Permanent Amortization of fixed assets Downward changes in provisions	1 092 878 122	1	20 155	124 476	52 106 102
TOTAL	1 093 000	1	20 155	124 476 ⁽¹⁾	52 207

(1) Remuneration expenditure includes \$14 874K in wages for 137 senior public servants and management staff members.

SUMMARY OF EXPENDITURES BY SUPERCATEGORY		EXPENDITURES			
	REQUIRING APPROPRIA - TIONS	NOT REQUIRING APPROPRIA - TIONS	= TOTAL		
Remuneration	124 476		124 476		
Operating	52 207	17 332	69 539		
Doubtful accounts and other allowances	11	(721)	(710)		
Transfer	855 814		855 814		
Allocation to a special fund					
Debt service					
	1 032 509	16 610	1 049 120		

EX	PENDED APPRO	PRIATIONS (cont'd)	= UNEXPENDED APPROPRIATIONS (EXCESS)				EXPENDITURES NOT REQUIRING APPROPRIATIONS
EXPEN	IDITURES requirin	g appropriations (co	ont'd)	SUSPENSION OF RIGHT TO COMMIT OVERS (EXCESS)		OF RIGHT TO CARRY- LAPSED		
Doubtful accounts and other allowances	Transfer	Allocation to a special fund	Debt service					
4 7	855 814				50	5 231	35 040 13	17 332
11	855 814				50	5 231	35 053	(721) 16 610

CHANGE IN INITIAL APPROPRIATIONS BY PROGRAM

PROGRAMS	INIT	TAL APPROPRIATIONS	
	Voted and Permanent	Already	voted
		Carry-overs	Voted on over more than one year
Program 1 - Bio-food Business Development, Training and Food Quality			
Voted	456 336		
Permanent	10		
	456 345	_	
Program 2 - Government Agencies			
Voted	628 008		
Permanent			
	628 008		
TOTAL FOR THE PORTFOLIO Voted	1 084 344		
Permanent	10		
	1 084 354	_	_

SUF Associated with	PPLEMENTARY APPROPRIA Associated with	ATIONS	+,(-)	TRANSFERS AND JURISDICTION CHANGES	+	ADDITIONAL PERMANENT APPROPRIATIONS	=	AUTHORIZED APPROPRIATIONS
net voted appropriations	proceeds from sales	Allotted by rulings						
7 296	13			178		92		463 810 115
7 296	13	-		178		92		463 925
842				218		7		629 068 7
842				218		7		629 075
8 138				396				1 092 878
6 136	13					100		122
8 138	13			396		100		1 093 000

TRANSFER EXPENDITURES BY BENEFICIARY AND CATEGORY

PROGRAMS	AUTHORIZED APPROPRIATIONS	TRANSFER	EXPENDITURES
		Enterprises	Health and social services +institutions+
Program 1 - Bio-food Business Development, Training and Food Quality			
Assistance for Research and Technology Transfer	13 368	348	
Development Support for Fisheries and Aquaculture Businesses	12 451	5 886	
Food Tracing	321		
Improvement of Animal Health	15 132	14 224	
Prime-Vert	36 536	25 846	
Refund of Property Taxes and Compensations to Agricultural Operations	126 893	126 882	
Regional Development Assistance	34 925	22 717	7
Support for the Processing Sector	8 467	2 909	
Support for Training	986	10	
Other	4 835	947	
Total for Program 1	253 914	199 770	7
Program 2 - Government Agencies			
La Financière agricole du Québec	615 000	551 063	
Total for Program 2	615 000	551 063	
Total appropriations and expenditures	868 914	750 833	7

	NSFER EXPENDITURES (cont'd)					TRAN				
Total 2013	Total 2014	=	Government enterprises and agencies	+_	Individuals	+_	Non-profit organizations	<u>+</u>	+ Municipalities	School boards and educational establishments
19 514	13 368						9 979			3 040
11 666	12 451						5 817	6	256	493
14 165	14 932						370			338
36 879	36 536						10 437			252
122 100	126 893						11			
34 381	31 246						7 570	2	902	51
7 772	8 015						5 029	8	38	40
1 180	975						921			44
4 839	4 834					. –	373	8	8	3 505
252 495	249 251			_		· _	40 507	3	1 203	7 765
630 000	606 563		55 500							
630 000	606 563	_	55 500	_	-	. –		_	-	_
882 495	855 814		55 500	_	-	. –	40 507	3	1 203	7 765

TRANSFER EXPENDITURES BREAKDOWN BY EXPENDITURE CATEGORY

TOTAL FOR THE PORTFOLIO	868 914	855 814	882 495
Support	788 606	775 506	800 303
Interest	115	115	125
Capital	24 693	24 693	27 708
Operating	10 000	10 000	10 056
Remuneration	45 500	45 500	44 303
		2014	2013
	AUTHORIZED APPROPRIATIONS	TRANSFER EXF	PENDITURES

REVENUE BY CATEGORY, SUBCATEGORY AND SUB-SUBCATEGORY

Fiscal year ended March 31, 2014 (in thousands of dollars)

	2014	2013
Miscellaneous revenue		
Sales of goods and services		
Insurance schemes - Independent organizations and special funds	(3)	351
	(3)	351
Recoveries		
Prior years' expenditures	1 877	2 026
	1 877	2 026
Total miscellaneous revenue	1 874	2 377
Total own-source revenue	1 874	2 377
Total revenue	1 874	2 377

Note: This revenue excludes operations related to specified purpose accounts under the portfolio's responsibility (See Part A, Point 4).

APPROPRIATIONS, EXPENDITURES AND INVESTMENTS BY PROGRAM

PROGRAMS	AUTHORIZED APPROPRIA- TIONS	EXPENDITURES	INVESTMENTS	UNEXPENDED APPROPRIA- TIONS	EXCESS
PROGRAM 1					
Secrétariat du Conseil du trésor					
Voted	89 808	72 133	2 453	15 222	
Permanent Not requiring appropriations	10	10 3 921			
	89 818	76 064	2 453	15 222	
	89.818	76 064	2 453	15 222	
PROGRAM 2					
Government Operations					
Voted	514 813	494 113		20 700	
Permanent	11 020	10 550		470	
Not requiring appropriations		(18 444)			
	525 833	486 219		21 170	
PROGRAM 3					
Commission de la fonction publique					
Voted	4 010	3 940	70		
Permanent					
Not requiring appropriations		77			
	4 010	4 017	70		
PROGRAM 4					
Retirement and Insurance Plans					
Voted	3 976	2 675		1 301	
Permanent	381 638	376 617		5 021	
Not requiring appropriations					
	385 614	379 293		6 321	
PROGRAM 5					
Contingency Fund					
Voted	598 793			598 793	
Permanent					
Not requiring appropriations					
	598 793			598 793	
		0.45 500	0.500	044 500	_
	1 604 068	945 593	2 523	641 506	

APPROPRIATIONS, EXPENDITURES AND INVESTMENTS BY PROGRAM (cont'd)

PROGRAMS	AUTHORIZED APPROPRIA- TIONS	EXPENDITURES	INVESTMENTS	UNEXPENDED APPRO- PRIATIONS	EXCESS
TOTAL FOR THE PORTFOLIO					
Voted Permanent Not requiring appropriations	1 211 401 392 668 1 604 068	572 861 387 177 (14 446) 945 593	2 523 2 523	636 016 5 490 641 506	•
Expenditure Loans, investments, advances and other Fixed assets	1 030 775 546 023 27 270 1 604 068	945 593	<u>2 523</u> 2 523	70 737 546 023 24 747 641 506	

AUTHORIZED APPROPRIATIONS, EXPENDITURES AND OTHER COSTS BY PROGRAM, ELEMENT AND SUPERCATEGORY

Fiscal year ended March 31, 2014 (in thousands of dollars)

	AUTHORIZED APPROPRIA -				
	TIONS	-	EXPENDED A	APPROPRIATIONS	
		INVESTME	ENTS	EXPENDITURES requ	iring appropriatio
PROGRAMS Elements		Loans, investments, advances and other	Fixed assets	Remuneration	Operating
PROGRAM 1 Vission: Administration and Justice		Secrétariat du Cons	eil du trésor		
 Support for the Conseil du trésor Permanent(1) Amortization of fixed assets 	89 808 10		2 453	44 345	26 775 10
			0.452		26 795
FOTAL 1) Executive Power Act (CQLR, chapter	E-18).		2 453	44 345	26 785
PROGRAM 2 Mission: Administration and Justice		Government Operat	ions		
Vission: Administration and Justice	395 696	Government Operat	ions	23 503	372 193
 Administration and Justice Support for Government Operations Amortization of fixed assets 		Government Operat	ions	23 503	372 193
 Administration and Justice Support for Government Operations Amortization of fixed assets Disaster Fund Commission d'enquête sur l'octroi et l des contrats publics dans l'industrie d 	580 la gestion 3 915	Government Operat	ions	23 503	372 193 3 915
 Administration and Justice Support for Government Operations Amortization of fixed assets Disaster Fund Commission d'enquête sur l'octroi et l 	580 la gestion 3 915	Government Operat	ions	23 503	
 Administration and Justice Support for Government Operations Amortization of fixed assets Disaster Fund Commission d'enquête sur l'octroi et l des contrats publics dans l'industrie d construction Permanent(1) 	la gestion 3 915 le la 11 020 val of the 20 600 or the	Government Operat	ions		3 915
 Alission: Administration and Justice Support for Government Operations Amortization of fixed assets Disaster Fund Commission d'enquête sur l'octroi et l des contrats publics dans l'industrie d construction Permanent(1) Provision to increase, with the approv Conseil du trésor, any appropriation for realization of information technology p 	ta gestion 3 915 le la 11 020 val of the 20 600 or the projects 20 600 mement trésor, noing to be	Government Operat	ions		3 915
 Administration and Justice Support for Government Operations Amortization of fixed assets Disaster Fund Commission d'enquête sur l'octroi et l des contrats publics dans l'industrie d construction Permanent(1) Provision to increase, with the approv Conseil du trésor, any appropriation for realization of information technology p Provision to transfer between program portfolios, in accordance with manage practices approved by the Conseil du any part of an appropriation correspoo the exchange value agreed upon at the moment of transfer of an asset between departments and agencies 	ta gestion 3 915 le la 11 020 val of the 20 600 or the projects 20 600 mement trésor, noing to be	Government Operat	ions		3 915
 Support for Government Operations Amortization of fixed assets Disaster Fund Commission d'enquête sur l'octroi et l des contrats publics dans l'industrie d construction Permanent(1) Provision to increase, with the approv Conseil du trésor, any appropriation for realization of information technology p Provision to transfer between program portfolios, in accordance with manage practices approved by the Conseil du any part of an appropriation correspon the exchange value agreed upon at the moment of transfer of an asset between departments and agencies 	1a gestion 3 915 1a gestion 3 915 1a gestion 11 020 val of the projects 20 600 nor the projects 100 ement trésor, nding to ne yen	Government Operat	ions		3 915 4 519
 Support for Government Operations Amortization of fixed assets Disaster Fund Commission d'enquête sur l'octroi et l des contrats publics dans l'industrie d construction Permanent(1) Provision to increase, with the approv Conseil du trésor, any appropriation fi realization of information technology p Provision to transfer between program portfolios, in accordance with manage practices approved by the Conseil du any part of an appropriation correspoo the exchange value agreed upon at the moment of transfer of an asset between departments and agencies Provision for environmental liability 	1a gestion 3 915 1a gestion 3 915 1a gestion 11 020 val of the projects 20 600 nor the projects 100 ement trésor, nding to ne yen	Government Operat	ions		3 915 4 519

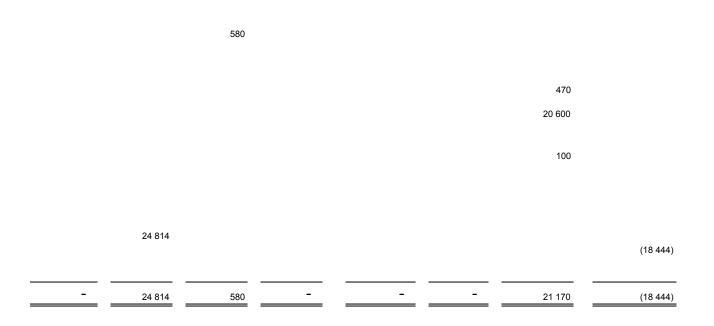
(1) Act respecting public inquiry commissions (CQLR, chapter C-37).

EXPI	ENDED APPROF	PRIATIONS (cont'd))	=	UNEXPENDE		DNS (EXCESS)	EXPENDITURES NOT REQUIRING APPROPRIATIONS
EXPEND	ITURES requiring	g appropriations (co	ont'd)		SUSPENSION OF RIGHT TO COMMIT	CARRY- OVERS	LAPSED (EXCESS)	
Doubtful accounts and other allowances	Transfer	Allocation to a special fund	Debt service					

The objective of this program is to support the Conseil du trésor in its role of counsellor to the Government concerning the utilisation of financial, human, material and information resources as well as results-oriented management. Moreover, it encompasses the management of information and communication technologies of government service offerings.

	15 192	30			1 012	
3 921		 		 		
3 921	15 192	 30	-	 	1 012	 -

The objective of this program is to offer services to individuals, businesses and public agencies.



AUTHORIZED APPROPRIATIONS, EXPENDITURES AND OTHER COSTS BY PROGRAM, ELEMENT AND SUPERCATEGORY (cont'd)

	AUTHORIZED APPROPRIA - TIONS	EXPENDED APPROPRIATIONS					
		INVESTMENTS		EXPENDITURES requiring appropriations			
PROGRAMS Elements		Loans, investments, advances and other	Fixed assets	Remuneration	Operating		
PROGRAM 3 Mission: Administration and Justice		Commission de la fo	onction publique				
 Commission de la fonction publique Amortization of fixed assets 	4 010		70	3 178	762		
TOTAL	4 010	-	70	3 178	762		

EXPENDED APPROPRIATIONS (cont'd)			=	UNEXPENDED APPROPRIATIONS (EXCESS)			EXPENDITURES NOT REQUIRING APPROPRIATIONS
EXPENDITURES requiring appropriations (cont'd)			SUSPENSION OF RIGHT TO COMMIT	CARRY- OVERS	LAPSED (EXCESS)		
Doubtful accounts and other allowances	Allocation to a special Transfer fund	Debt service					

This program includes the expenditures of the Commission in order to allow it to verify and investigate matters concerning the management of human resources, hear appeals allowed under the law, certify the means of evaluation, give opinions, submit recommendations to the appropriate authorities and report on them directly to the National Assembly.

			77

AUTHORIZED APPROPRIATIONS, EXPENDITURES AND OTHER COSTS BY PROGRAM, ELEMENT AND SUPERCATEGORY (cont'd)

Fiscal year ended March 31, 2014 (in thousands of dollars)

	AUTHORIZED APPROPRIA - TIONS	EX	EXPENDED APPROPRIATIONS					
PROGRAMS Elements	-	INVESTMENTS Loans, investments, advances and other	Fixed assets Remuneration	requiring appropriatio				
PROGRAM 4 Mission: Administration and Justice		Retirement and Insurance I	Plans					
 Civil Service Superannuation Plan Permanent(1) 	24 900		24 900					
 Pension Plan of Certain Teachers Permanent(2) 	29 630							
 Government and Public Employees Retiremen Plan 	t							
Permanent(3)	184 851		180 643					
 Group Life Insurance for Public Employees Permanent(4) 	3 976 12		829 12					
 Pension Plan of Peace Officers in Correctional Services 								
Permanent(5)	16 949		16 949					
 Pension Plan of the Judges Permanent(6) 	13 871		13 058					
 Superannuation Plan of the Members of the Sûreté du Québec 								
Permanent(7)	28 023		28 023					
 Pension Plan of Management Personnel Permanent(8) 	83 403		83 403					
TOTAL	385 614	-	- 347 817	-				

(1) Act respecting the Civil Service Superannuation Plan (CQLR, chapter R-12).

(2) Act respecting the Pension Plan of Certain Teachers (CQLR, chapter R-9.1).

(3) Act respecting The Government and Public Employees Retirement Plan (CQLR, chapter R-10).

(4) Act granting a pension to the widow of Mr. Pierre Laporte (S.Q. 1970, chapter 6).

(5) Act respecting the Pension Plan of Peace Officers in Correctional Services (CQLR, chapter R-9.2).

(6) Courts of Justice Act (CQLR, chapter T-16).

(7) Police Act (CQLR, chapter P-13.1).

(8) Act respecting the Pension Plan of Management Personnel (CQLR, chapter R-12.1).

EXPENDED APPROPRIATIONS (cont'd)					UNEXPENDE		DNS (EXCESS)	EXPENDITURES NOT REQUIRING APPROPRIATIONS
EXPENDITURES requiring appropriations (cont'd)					SUSPENSION OF RIGHT TO COMMIT	CARRY- OVERS	LAPSED (EXCESS)	
Doubtful accounts and other allowances	Transfer	Allocation to a special fund	Debt service					

This program provides government contributions to certain pension and insurance plans.

_

AUTHORIZED APPROPRIATIONS, EXPENDITURES AND OTHER COSTS BY PROGRAM, ELEMENT AND SUPERCATEGORY (cont'd)

Fiscal year ended March 31, 2014 (in thousands of dollars) AUTHORIZED APPROPRIA -TIONS

		AUTHORIZED APPROPRIA - TIONS	EXPENDED APPROPRIATIONS							
			INVESTM	IENTS	EXPENDITURES requiri	ng appropriatio				
	OGRAMS nents		Loans, investments, advances and other	Fixed	Remuneration	Operating				
	OGRAM 5 ion: Administration and Justice		Contingency Fund							
1.	Provision to increase, with the approval of the Conseil du trésor, any appropriation for programs of departments and agencies on condition that the amount added does not	54 795								
	exceed 25% of the increased appropriation Provision to increase, with the approval of the Conseil du trésor, any appropriation associated with remuneration	100								
3.	Provision to provide, with the approval of the Conseil du trésor, for the temporary liquidity needs of departments and agencies on condition that the amount thus added be reimbursed from their envelope of appropriations before the end of the 2013-2014 fiscal year	543 798								
4.	Provision to provide, with the approval of the Conseil du trésor, for the financing of infrastructures	100								
тот	AL	598 793		-		-				
тот	AL FOR THE PORTFOLIO									
Amo	d nanent vrtization of fixed assets mward changes in provisions	1 211 401 392 668		2 523	139 856 353 019	404 754 4 528				
тот		1 604 068		2 523	492 875 ⁽¹⁾	409 282				

(1) Remuneration expenditure includes \$9 779K in wages for 86 senior public servants and management staff members.

SUMMARY OF EXPENDITURES BY SUPERCATEGORY		EXPENDITURES	
	REQUIRING APPROPRIA - TIONS	NOT REQUIRING APPROPRIA - TIONS	= TOTAL
Remuneration	492 875		492 875
Operating	409 282	3 998	413 280
Doubtful accounts and other allowances			
Transfer	57 302		57 302
Allocation to a special fund	580	(18 444)	(17 864)
Debt service			
	960 039	(14 446)	945 593

EXPENDED APPROPRIATIONS (cont'd)				=	UNEXPENDE		ONS (EXCESS)	EXPENDITURES NOT REQUIRING APPROPRIATIONS
EXPENDITURES requiring appropriations (cont'd)				SUSPENSION OF RIGHT TO COMMIT	CARRY- OVERS	LAPSED (EXCESS)		
Doubtful accounts and other allowances	Transfer	Allocation to a special fund	Debt service					

This program provides for unplanned expenditures that may arise during administration of government programs. It also provides for any temporary lack of liquidity of departments and agencies.

	54 795				
	100				
	543 798				
	100				
	598 793	 	 	-	-
3 998 (18 444)	635 986 5 490	30	580	27 672 29 630	
(14 446)	641 476	 30	 580	57 302	

CHANGE IN INITIAL APPROPRIATIONS BY PROGRAM

Fiscal year ended March 31, 2014

(in thousands of dollars)	
---------------------------	--

PROGRAMS	INI	TIAL APPROPRIATIONS	
	Voted and Permanent	Already	voted
		Carry-overs	Voted on over more than one year
Program 1 - Secrétariat du Conseil du trésor Voted Permanent	99 669 10_	30	
	99 679	30	
Program 2 - Government Operations Voted Permanent	259 691 8 960		
	268 651		-
Program 3 - Commission de la fonction publique Voted Permanent	4 257	125	
	4 257	125	
Program 4 - Retirement and Insurance Plans Voted Permanent	4 418 342 188_		
	346 605		
Program 5 - Contingency Fund Voted Permanent	1 036 024		
	1 036 024		
TOTAL FOR THE PORTFOLIO Voted Permanent	1 404 058 351 157	155	
	1 755 215	155	_

SUP Associated with net voted appropriations	PLEMENTARY APPROPRIAT Associated with proceeds from sales	TIONS Allotted by rulings	+,(-)	TRANSFERS AND JURISDICTION CHANGES	+	ADDITIONAL PERMANENT APPROPRIATIONS	=	AUTHORIZED APPROPRIATIONS
				(9 891)				89 808 10
	-	-		(9 891)				89 818
				255 123		2 060		514 813 11 020
				255 123		2 060		525 833
				(371)				4 010
				(371)				4 010
				(442)		39 451		3 976 381 638
				(442)		39 451		385 614
				(437 231)				598 793
-	-	-		(437 231)				598 793
				(192 811)				1 211 401
				(192 811)		41 511 41 511		392 668 1 604 068
				(132 011)		41011		1 004 000

TRANSFER EXPENDITURES BY BENEFICIARY AND CATEGORY

PROGRAMS	AUTHORIZED APPROPRIATIONS	TRANSFEF	R EXPENDITURES
		Enterprises	Health and social services +institutions _+
Program 1 - Secrétariat du Conseil du trésor			
Support for Passage to an Information Society Other	800 285	33 5	
Total for Program 1	1 085	38	
Program 2 - Government Operations			
Environmental liability	24 814		34
Total for Program 2	24 814		34_
Program 4 - Retirement and Insurance Plans			
Pension Plan of Certain Teachers	29 630		
Public Employees Group Life Insurance Plan	2 907		554
Total for Program 4	32 537		554
Total appropriations and expenditures	58 437	38	588

TRANSFER EXPENDITURES (cont'd)											
Total 2013	Total =2014	Government enterprises and agencies	+_	Individuals	+	Non-profit + organizations	- Municipalities	School boards and educational establishments			
1 978	775					732		10			
138	237		_		-	221	8	3			
2 116	1 012		_		-	953	8	14			
11 163	24 814	72	_		_			24 708			
11 163	24 814	72	_		-			24 708			
22 337	29 630							29 630			
1 738	1 846		_		_			1 292			
24 075	31 476	-	_	-	_			30 922			
37 354	57 302	72		-		953	8	55 644			

TRANSFER EXPENDITURES

BREAKDOWN BY EXPENDITURE CATEGORY

Fiscal year ended March 31, 2014 (in thousands of dollars)

	AUTHORIZED APPROPRIATIONS	TRANSFER EXPENDITURES		
		2014	2013	
Remuneration	32 537	31 476	24 075	
Operating	24 814	24 814	11 163	
Support	1 085	1 012	2 116	
TOTAL FOR THE PORTFOLIO	58 437	57 302	37 354	

EXPENDITURES FOR ALLOCATION TO A SPECIAL FUND BREAKDOWN BY EXPENDITURE CATEGORY

Fiscal year ended March 31, 2014 (in thousands of dollars)

	AUTHORIZED APPROPRIATIONS	EXPENDITURES FOR ALLOCATION TO A SPECIAL FUND			
		2014			
Operating		(18 444) ⁽¹⁾	(14 320)		
Interest	580	580_	581_		
TOTAL FOR THE PORTFOLIO	580	(17 864)	(13 739)		

(1) This expenditure corresponds to the downward variation in the environmental liability provision attributable to certain special funds.

REVENUE BY CATEGORY, SUBCATEGORY AND SUB-SUBCATEGORY

Fiscal year ended March 31, 2014 (in thousands of dollars)

	2014	2013
Miscellaneous revenue		
Sales of goods and services		
Miscellaneous	8	2
		2
Recoveries		
Prior years' expenditures	202	89
Prior years' subsidies	130	245
	332	334
Total miscellaneous revenue	341	336
Total own-source revenue		336
Total revenue	341	336

Note: This revenue excludes operations related to specified purpose accounts under the portfolio's responsibility (See Part A, Point 4).

APPROPRIATIONS, EXPENDITURES AND INVESTMENTS BY PROGRAM

	AUTHORIZED APPROPRIA-			UNEXPENDED APPROPRIA-	
PROGRAMS	TIONS	EXPENDITURES	INVESTMENTS	TIONS	EXCESS
PROGRAM 1					
Lieutenant-Governor's Office					
Voted	759	749		11	
Permanent					
Not requiring appropriations					
	759	749		11	
PROGRAM 2					
Support Services for the Premier and the Conseil exécutif					
Voted	64 046	54 877	488	8 681	
Permanent	2 035	2 035			
Not requiring appropriations		345			
	66 082	57 258	488	8 681	
PROGRAM 3					
Canadian Intergovernmental Affairs					
Voted	15 289	14 113		1 175	
Permanent	49	49			
Not requiring appropriations		8			
	15 337	14 170		1 175	
PROGRAM 4					
Aboriginal Affairs					
Voted	237 873	236 814		1 059	
Permanent	265	265			
Not requiring appropriations		3			
	238 138	237 083		1 059	
22002.00.5					
PROGRAM 5					
Youth Voted	E1 0E0	45 220		5 920	
Permanent	51 050	45 230		5 820	
Not requiring appropriations		2			
	51 050	45 232		5 820	
	01000	40 202		0.020	
PROGRAM 6					
Democratic Institutions and Active Citizenship					
Voted	10 411	9 089	11	1 312	
Permanent	35	35			
Not requiring appropriations	10 446	<u> </u>	11	1 312	
	0++0	3214	11	1012	
PROGRAM 7 Promotion and Development of the Metropolitan Region					
Promotion and Development of the Metropolitan Region Voted	117 964	117 623		341	
Permanent	117 304	117 025		1 דט	
Not requiring appropriations					
	117 964	117 623		341	
	117 904	117 023		J 4 I	

APPROPRIATIONS, EXPENDITURES AND INVESTMENTS BY PROGRAM (cont'd)

Fiscal year ended March 31, 2014 (in thousands of dollars)

PROGRAMS	AUTHORIZED APPROPRIA- TIONS	EXPENDITURES	INVESTMENTS	UNEXPENDED APPRO- PRIATIONS	EXCESS
PROGRAM 8					
Promotion and Development of the Capitale-Nationale					
Voted	62 082	44 314		17 767	
Permanent					
Not requiring appropriations		3			
	62 082	44 318		17 767	
PROGRAM 9					
Northern Development					
Voted					
Permanent					
Not requiring appropriations					
	561 859	525 706	499	36 166	_

TOTAL FOR THE PORTFOLIO

Voted Permanent	559 475 2 384	522 810 2 384 511	499	36 166	
Not requiring appropriations	561 859	525 706	499	36 166	-
Expenditure	559 823	525 706		34 629	
Loans, investments, advances and other	457		3	453	
Fixed assets	1 580		496	1 084	
	561 859	525 706	499	36 166	-

AUTHORIZED APPROPRIATIONS, EXPENDITURES AND OTHER COSTS BY PROGRAM, ELEMENT AND SUPERCATEGORY

PROGRAM 1 Mission: Administration and Justice Lieutenant-Governor's Office 1. Lieutenant-Governor's Office 759 TOTAL 759 PROGRAM 2 Mission: Administration and Justice Support Services for the Premier and the Consell executif 1. Office of the Premier 6 443 1. Office of the Premier 6 443 2. Secretariat general and Greffe of the Conseil 12 055 3. Direction générale de l'administration 20 667 3 4. Indemnities for the Executive Permanent(1) 1614 1614 5. Secretariat à communication gouvernementale 18 627 15 999 6. Provision to increase, with the approval of the conseil du trésor, any appropriation for the realization of government communication projects 6 254		AUTHORIZED APPROPRIA - TIONS		EXPENDED /	APPROPRIATIONS	
PROGRAMS advances and other Fixed other op PROGRAM 1 Lieutenant-Governor's Office 00 1. Lieutenant-Governor's Office 759 - - 700 - 1. Lieutenant-Governor's Office 759 - - 700 - - 700 - 1. Lieutenant-Governor's Office 759 - - 700 - - 700 - - 700 - - 700 - - 700 - - 700 - - 700 - - 700 - - 700 - - 700 - - 700 - - 700 - - - 700 - - - 700 -			INVESTMEN	NTS	EXPENDITURES requ	uiring appropriatio
Mission: Administration and Justice 759 700 I. Lieutenant-Governor's Office 759 - 700 TOTAL 759 - - 700 PROGRAM 2 Support Services for the Premier and the Conseil Mission: Administration and Justice Support Services for the Premier and the Conseil 1. Office of the Premier 6 443 5 178 Permanent(1) 421 10 047 2. Secretariat général and Greffe of the Conseil 12 055 10 047 3. Direction générale de l'administration 20 667 3 485 10 587 4. Indemnities for the Executive Permanent(1) 1 614 1 614 1 614 5. Secrétariat à la communication giovernementale 18 627 15 999 15 999 6. Provision to increase, with the approval of the Conseil 6 254 15 999 15 999 6. Provision to increase, with the approval of the Conseil du trésor, any appropriation for the realization of government communication projects 6 254 15 999			investments, advances and		Remuneration	Operating
TOTAL 759 - - 700 PROGRAM 2 Support Services for the Premier and the Conseil exécutif 1. Office of the Premier 6 443 5 178 Permanent(1) 421 10 047 2. Secrétariat général and Greffe of the Conseil 12 055 10 047 3. Direction générale de l'administration 20 667 3 485 10 587 Amortization of fixed assets 1614 1614 1614 5. Secrétariat à la communication 18 627 15 999 15 999 6. Provision to increase, with the approval of the Conseil ou trésor, any appropriation for the realization of government communication projects 6 254 6 254			Lieutenant-Governor	's Office		
TOTAL 759 - - 700 PROGRAM 2 Support Services for the Premier and the Conseil exécutif 1. Office of the Premier 6 443 5 178 Permanent(1) 421 10 047 2. Secrétariat général and Greffe of the Conseil 12 055 10 047 3. Direction générale de l'administration 20 667 3 485 10 587 4. Indemnities for the Executive Permanent(1) 1 614 1 614 5. Secrétariat à la communication 18 627 15 999 399 3. Provision to increase, with the approval of the Conseil ou trêsor, any appropriation for the realization of government communication projects 6 254 15 999	1 Ligutaport Covernaria Office				700	48
Mission: Administration and Justice exécutif 1. Office of the Premier 6 443 Permanent(1) 421 2. Secrétariat général and Greffe of the Conseil 12 055 10 047 exécutif 3. Direction générale de l'administration 20 667 Amortization of fixed assets 4. Indemnities for the Executive Permanent(1) 1 614 5. Secrétariat à la communication 18 627 6. Provision to increase, with the approval of the consult of the realization of government communication projects 6 254				_		48
2. Secrétariat général and Greffe of the Conseil 12 055 10 047 3. Direction générale de l'administration 20 667 3 485 10 587 Amortization of fixed assets 20 667 3 485 10 587 4. Indemnities for the Executive Permanent(1) 1 614 1 614 5. Secrétariat à la communication gouvernementale 18 627 15 999 6. Provision to increase, with the approval of the realization of government communication projects 6 254						
3. Direction générale de l'administration 20 667 3 485 10 587 Amortization of fixed assets 1 1 587 4. Indemnities for the Executive Permanent(1) 1 614 1 614 5. Secrétariat à la communication gouvernementale 18 627 15 999 6. Provision to increase, with the approval of the Conseil du trésor, any appropriation for the realization of government communication projects 6 254	Office of the Premier	6 443			5 178	639
Permanent(1) 1 614 1 614 5. Secrétariat à la communication gouvernementale 18 627 15 999 6. Provision to increase, with the approval of the Conseil du trésor, any appropriation for the realization of government communication projects 6 254	Permanent(1) 2. Secrétariat général and Greffe of the Conseil	421				639 421 1 392
gouvernementale Provision to increase, with the approval of the 6 254 Conseil du trésor, any appropriation for the realization of government communication projects	Permanent(1) 2. Secrétariat général and Greffe of the Conseil exécutif 3. Direction générale de l'administration	421 12 055	3	485	10 047	421
Conseil du trésor, any appropriation for the realization of government communication projects	 Permanent(1) Secrétariat général and Greffe of the Conseil exécutif Direction générale de l'administration Amortization of fixed assets Indemnities for the Executive 	421 12 055 20 667	3	485	10 047 10 587	421 1 392
	 Permanent(1) Secrétariat général and Greffe of the Conseil exécutif Direction générale de l'administration Amortization of fixed assets Indemnities for the Executive Permanent(1) Secrétariat à la communication 	421 12 055 20 667 1 614	3	485	10 047 10 587 1 614	421 1 392
TOTAL	 Permanent(1) Secrétariat général and Greffe of the Conseil exécutif Direction générale de l'administration Amortization of fixed assets Indemnities for the Executive Permanent(1) Secrétariat à la communication gouvernementale Provision to increase, with the approval of the Conseil du trésor, any appropriation for the realization of government communication 	421 12 055 20 667 1 614 18 627	3	485	10 047 10 587 1 614	421 1 392 7 800

EXPENDED APPROPRIATIONS (cont'd)			=	UNEXPENDE		DNS (EXCESS)	EXPENDITURES NOT REQUIRING APPROPRIATIONS	
EXPENDITURES requiring appropriations (cont'd)				SUSPENSION OF RIGHT TO COMMIT	CARRY- OVERS	LAPSED (EXCESS)		
Doubtful accounts and other allowances	Transfer	Allocation to a special fund	Debt service					

The objective of this program is to enable the Lieutenant-Governor to assume the responsibilities vested in him by law.

				11			
-	_	-	-	11	-	-	-

The objective of this program is to provide the Premier, the Conseil exécutif and its committees with the human and technical resources needed to perform their duties.

445		181	
221		394	
	201	1 591	345
		59	
	6 200	54	
- 666	 - 6 401	<u>2 280</u>	345

AUTHORIZED APPROPRIATIONS, EXPENDITURES AND OTHER COSTS BY PROGRAM, ELEMENT AND SUPERCATEGORY (cont'd)

	AUTHORIZED APPROPRIA - TIONS	-	EXPENDED A	IDED APPROPRIATIONS		
		INVES	TMENTS	EXPENDITURES requ	iring appropriation	
PROGRAMS Elements		Loans, investments, advances and other	Fixed assets	Remuneration	Operating	
PROGRAM 3 Mission: Administration and Justice		Canadian Intergo	overnmental Affairs			
 Office of the Minister Responsible for Canadian Intergovernmental Affairs and Sovereignist Governance 	1 196			795	283	
Permanent(1)	49				49	
 Secrétariat aux affaires intergouvernementales canadiennes Amortization of fixed assets 	4 800			2 907	1 061	
3. Representation of Québec in Canada	2 374			1 446	739	
4. Intergovernmental Co-operation and Francophonie	6 919			731	62	
TOTAL	15 337	-		5 879	2 193	
(1) Executive Power Act (CQLR, chapter E-18).						
PROGRAM 4 Mission: Administration and Justice		Aboriginal Affair	s			
 Office of the Minister Responsible for Aboriginal Affairs 	998			646	251	
Permanent(1)	88				88	
Amortization of fixed assets						
 Secrétariat aux affaires autochtones Permanent(2) Amortization of fixed assets 	236 875 177			3 130	1 590	
TOTAL	238 138	-	-	3 777	1 929	
 Executive Power Act (CQLR, chapter E-18). Financial Administration Act (CQLR, chapter A-6. 	001).					

EXPENDED APPROPRIATIONS (cont'd)				=	UNEXPENDE	D APPROPRIA	TIONS	(EXCESS)	EXPENDITURES NOT REQUIRING APPROPRIATIONS
EXPEND	ITURES requiring	g appropriations (co	ont'd)		SUSPENSION OF RIGHT TO COMMIT	CARRY		LAPSED (EXCESS)	
Doubtful accounts and other allowances	Transfer	Allocation to a special fund	Debt service						

The objective of this program is to promote and defend the competences and interests of Québec in its relations with the other governments in Canada.

73		45	
148	264	420	
			8
		189	
5 869		257	
- 6 090	 264	 911	8

The objective of this program is to ensure the coordination and development of government policies and activities regarding aboriginal affairs.

	71			30	
204 177	230 921		471	558	1
	230 992	 	471	 587	<u>2</u> <u>3</u>

AUTHORIZED APPROPRIATIONS, EXPENDITURES AND OTHER COSTS BY PROGRAM, ELEMENT AND SUPERCATEGORY (cont'd)

Fiscal year ended March 31, 2014 (in thousands of dollars)

		AUTHORIZED APPROPRIA -				
		TIONS		EXPENDED A	PPROPRIATIONS	
			INVES Loans,	TMENTS	EXPENDITURES re	equiring appropriations
	DGRAMS ments		investments, advances and other	Fixed assets	Remuneration	Operating
	OGRAM 5 sion: Administration and Justice		Youth			
1.	Secrétariat à la jeunesse	51 050			1 837	729
то-	Amortization of fixed assets	51 050			1 837	729
TO	IAL					
	DGRAM 6 sion: Administration and Justice		Democratic Insti	itutions and Active Ci	tizenship	
1	Office of the Minister Responsible for	1 400			746	375
	Democratic Institutions and Active Citizenship Permanent(1)	35				35
2.	Commission d'accès à l'information Amortization of fixed assets	6 564		11	4 783	1 053
3.	Democratic Institutions and Active Citizenship	1 223			829	87
4.	Acces to Information and Protection of Personal Information	674			520	90
5.	Secularism and Identity	551			174	182
то	ΓAL	10 446		11	7 051	1 823
(1)	Executive Power Act (COLP, chapter E-18)					

(1) Executive Power Act (CQLR, chapter E-18).

EXPE	EXPENDED APPROPRIATIONS (cont'd)						RIATIO	NS (EXCESS)	EXPENDITURES NOT REQUIRING APPROPRIATIONS
EXPENDITURES requiring appropriations (cont'd)					SUSPENSION OF RIGHT TO COMMIT	CAR OVE		LAPSED (EXCESS)	
Doubtful accounts and other allowances		cation to a special fund	Debt service						

The objective of this program is to ensure the coherence of policies and initiatives concerning youth and coordinate interdepartmental dossiers, particularly by the Youth Action Strategy of the Gouvernement du Québec.

42 663		97	5 723	
- 42 663	 _	97	 5 723	<u>2</u> <u>2</u>

The objective of this program is to develop and implement government orientations regarding democratic institutions, access to information and the protection of personal information, as well as secularism, citizenship and identity. Another aim of this program is to supervise and control the application of legislation governing access to information and the protection of personal information.

:	53		200	
6	37	28		
:	105	179		
			50	
1	82			
8	278	- 207	250	

AUTHORIZED APPROPRIATIONS, EXPENDITURES AND OTHER COSTS BY PROGRAM, ELEMENT AND SUPERCATEGORY (cont'd)

Fiscal year ended March 31, 2014 (in thousands of dollars)

	AUTHORIZED APPROPRIA - TIONS		EXPENDED A	APPROPRIATIONS	
		INVESTMEN	ITS	EXPENDITURES requ	iring appropriatic
PROGRAMS Elements		Loans, investments, advances and other	Fixed assets	Remuneration	Operating
PROGRAM 7 (a) Mission: Economy and Environment		Promotion and Develo Region	opment of the N	fletropolitan	
1 · Coorétariat à la région métranalitaina	117.064			1 890	
 Secrétariat à la région métropolitaine 	117 964	·		1 880	326
TOTAL	117 964		-	1 880	326
 Secrétariat à la Capitale-Nationale Amortization of fixed assets 	44 023			1 616	
					434
	18 059				434
2. Commission de la capitale nationale du Québec	<u>18 059</u> 62 082			1.616	
 Commission de la capitale nationale du Québec TOTAL 	62 082	 → for the Capitale-Nationa	- le Region.	1 616	434
 Commission de la capitale nationale du Québec TOTAL (a) The responsibility for this program is entrusted to the prog	62 082	e for the Capitale-Nationa		1 616	
 Commission de la capitale nationale du Québec TOTAL (a) The responsibility for this program is entrusted to the PROGRAM 9 (a) Mission: Administration and Justice 	62 082			<u> </u>	
 Commission de la capitale nationale du Québec TOTAL (a) The responsibility for this program is entrusted to the PROGRAM 9 (a) Mission: Administration and Justice 	62 082			<u> </u>	

(a) The responsibility for this program is entrusted to the Minister responsible for the Secrétariat au développement nordique.

EXP	EXPENDED APPROPRIATIONS (cont'd)						ONS (EXCESS)	EXPENDITURES NOT REQUIRING APPROPRIATIONS
EXPENDITURES requiring appropriations (cont'd)					SUSPENSION OF RIGHT TO COMMIT	CARRY- OVERS	LAPSED (EXCESS)	
Doubtful accounts and other allowances	Transfer	Allocation to a special fund	Debt service					

This program seeks to promote and support the economic, cultural and social development of greater Montréal by ensuring policy coherence and the coordination of government actions in this area, by supporting initiatives and structuring projects, and by pursuing activities of concerted action with the principal stakeholders within this area.

 115 417	 		76	265	
 115 417	 -	-	76	265	-

The objective of this program is to support and promote the Capitale-Nationale region by reinforcing the role of Québec City as capital city, by contributing to the enhancement of its sites, monuments and activities, and by empowering local and regional communities to take control of their economic, social and cultural development.

 21 417	2 980	5 263	164	12 149	3
 17 868		 	<u> </u>	191	
 39 284	2 980	 5 263	164	12 340	3

The objective of this program is to coordinate the development actions in northern Québec in a durable and integrated manner. It facilitates concerted action among stakeholders and oversees the coherence of government actions in this area, while accompanying northern communities affected by development.

AUTHORIZED APPROPRIATIONS, EXPENDITURES AND OTHER COSTS BY PROGRAM, ELEMENT AND SUPERCATEGORY (cont'd)

Fiscal year ended March 31, 2014 (in thousands of dollars)

	AUTHORIZED APPROPRIA - TIONS		EXPENDED A	APPROPRIATIONS		
		INVEST	MENTS	EXPENDITURES requ	iring appropriations	
PROGRAMS Elements		Loans, investments, advances and other	Fixed assets	Remuneration	Operating	
TOTAL FOR THE PORTFOLIO						
Voted	559 475	3	496	64 553	19 711	
Permanent	2 384			1 614	592	
Amortization of fixed assets						
TOTAL	561 859	3	496	66 167 ⁽¹⁾	20 303	

(1) Remuneration expenditure includes \$15 525K in wages for 122 senior public servants and management staff members.

SUMMARY OF EXPENDITURES BY SUPERCATEGORY		EXPENDITURES	
	REQUIRING APPROPRIA - TIONS	NOT REQUIRING APPROPRIA - TIONS	= TOTAL
Remuneration	66 167		66 167
Operating	20 303	511	20 815
Doubtful accounts and other allowances	382		382
Transfer	435 362		435 362
Allocation to a special fund	2 980		2 980
Debt service			
	525 194	511	525 706

EXF	EXPENDED APPROPRIATIONS (cont'd)) APPROPRIATIO	NS (EXCESS)	EXPENDITURES NOT REQUIRING APPROPRIATIONS
EXPENDITURES requiring appropriations (cont'd)					SUSPENSION OF RIGHT TO COMMIT	CARRY- OVERS	LAPSED (EXCESS)	
Doubtful accounts and other allowances	Transfer	Allocation to a special fund	Debt service					
204 177	435 362	2 980			12 714	518	22 934	511
382	435 362	2 980			12 714	518	22 934	511

CHANGE IN INITIAL APPROPRIATIONS BY PROGRAM

ROGRAMS	INITIAL APPROPRIATIONS				
	Voted and Permanent	Already vo	Already voted		
		Carry-overs	Voted on over more than one year		
rogram 1 - Lieutenant-Governor's Office					
Voted Permanent	749	11			
	749	11	-		
rogram 2 - Support Services for the Premier and the Conseil					
kécutif					
Voted	59 647	201			
Permanent	1 076				
	60 724	201			
rogram 3 - Canadian Intergovernmental Affairs					
Voted	15 345	264			
Permanent	10				
	15 354	264			
rogram 4 - Aboriginal Affairs					
Voted	230 925	230			
Permanent	10				
	230 935	230			
rogram 5 - Youth Voted	53 553	97			
Permanent	55 555	97			
	53 553	97	-		
rogram 6 - Democratic Institutions and Active Citizenship Voted	10 204	207			
Permanent	10 204	201			
	10 214	207	-		
rogram 7 - Promotion and Development of the Metropolitan Region Voted Permanent	118 543				
	118 543		-		
rogram 8 - Promotion and Development of the Capitale-Nationale Voted Permanent	62 249	163			
	62 249	163	-		
rogram 9 - Northern Development Voted Permanent					
		-	-		
OTAL FOR THE PORTFOLIO Voted	551 215	1 173			
Permanent	1 105				
Feinaneil					

SU	PPLEMENTARY APPROPRIA	ATIONS	+,(-)	TRANSFERS AND JURISDICTION CHANGES	+	ADDITIONAL PERMANENT APPROPRIATIONS	_	AUTHORIZED APPROPRIATIONS
Associated with	Associated with		,()		-			
net voted appropriations	proceeds from sales	Allotted by rulings						
appropriations	50105	Tunings						
								759
-	-	-		-		-		759
				4 198				64 046
						959		2 035
-	-	-		4 198		959		66 082
				(320)		39		15 289 49
	. <u> </u>			(220)				
	-			(320)		39		15 337
				6 717				237 873
						256		265
	-			6 717		256		238 138
				(2,500)				E1 0E0
				(2 599)				51 050
				(2 599)				51 050
				(2 333)				51050
								10 411
						26		35
	-					26		10 446
				(579)				117 964
				(
-	-	-		(579)		-		117 964
				(0.0.0)				
				(330)				62 082
				(220)				62.092
				(330)				62 082
	-	-						
				7 087				559 475
				1 001		1 279		2 384
				7 087		1 279		561 859

TRANSFER EXPENDITURES BY BENEFICIARY AND CATEGORY

PROGRAMS	AUTHORIZED APPROPRIATIONS	TRANSFER EX	PENDITURES
			Health and social
		Enterprises +	services institutions
Program 2 - Support Services for the Premier and the Conseil exécutif			
Governmental Mission at the ÉNAP	175		
Other	535		
Total for Program 2	710		
Program 3 - Canadian Intergovernmental Affairs			
Centre de la francophonie des Amériques	2 833		
Intergovernmental Co-operation	1 869		
Research Support	200		
Support for Canadian Francophonie	1 349	15	
Other	73		
Total for Program 3	6 324	15	-
Program 4 - Aboriginal Affairs			
Aboriginal Development Fund	3 371	80	
Aboriginal Initiatives Fund	13 151	1 749	
Aboriginal Organizations	1 656	15	
Agreement with the Inuit (Sanarrutik)	20 392		
Agreement with the Naskapis	1 858		
Agreements with the Cree Nation	110 598	7 116	
Overall Financing of the Kativik Regional Administration	65 816		
Overall Funding for Northern Villages	14 504		
Transfer of Oujé-Bougoumou Territories Other	73	8	
Total for Program 4	231 419	8 968	-
Program 5 - Youth			
Youth Action Plan	48 328	20	249
Total for Program 5	48 328	20	249
Program 6 - Democratic Institutions and Active Citizenship			
Support for Acces to Information and Protection of Personal Information	50		
Other	200	1	2
Total for Program 6	250	1	2
Dramow 7. Dramotion and Davidonment of the Materia Sites Davier			
Program 7 - Promotion and Development of the Metropolitan Region	40,500		20
Fonds d'initiative et de rayonnement de la métropole	16 500		30
Grand Montréal Bleu	303 18 152	3 630	
Regional Activities of the Island of Montréal and of Laval Scientific Equipment - Société de gestion Marie-Victorin	18 152	3 030	
Support for Montréal's Economic Development	24 000		
Support for the Actuarial Deficit of Retirement Plans of the Ville de Montréal	24 000		
Support for the Metropolitan Role of the Ville de Montréal	17 200		
Support for the Metropolitan Role of the Ville de Montréal Other	17 200 5 815	1	

TRANSFER EXPENDITURES (cont'd)						
School boards and educational establishments +	Municipalities +	Non-profit organizations +	Individuals -	Government enterprises and agencies =	Total 2014	Total 2013
· _						
175					175	175
6	7	471		6	491	484
181	7	471		6	666	659
				2 786	2 786	2 850
		1 790			1 790	829
147	2	1 007			148	44
10	4	1 267			1 292	1 492
1	4	68			73	73
158	6	3 125	-	2 786	6 090	5 689
	2 316	975			3 371	3 806
10	9 028	2 267	9		13 063	8 368
76	721	691	°,		1 503	1 577
	6 797	13 594			20 392	19 455
	929	929			1 858	1 835
	103 178	119			110 413	112 331
	65 816				65 816	53 565
	14 504				14 504	13 795
						15 000
4	2	55	2		71	73
90	203 292	18 631	11		230 992	229 804
204	10.047	24.020		<u>^</u>	40.660	42.061
204	10 947	31 238		6	42 663	43 961
204	10 947	31 238		6	42 663	43 961
		50			50	50
15	5	177			200	100
15	5	227			250	150
00	5.440	44.007			40.500	40.000
30	5 143 303	11 297			16 500 303	16 939 304
		14 521			18 152	17 684
11 539					11 539	11 854
	24 000				24 000	31 916
	21 909				21 909	21 691
1	17 200 5 693	118	2		17 200 5 815	25 000 5 195
			2	<u> </u>		
11 570	74 248	25 936	2		115 417	130 584

TRANSFER EXPENDITURES BY BENEFICIARY AND CATEGORY (cont'd)

Total appropriations and expenditures	459 124	12 675	281	
Total for Program 8	56 676	40		
National Policy on Rurality	1 960			
Local Development Centres of the Capitale-Nationale Region	6 048			
Economic Development Fund for the Capitale-Nationale Region	5 709	40		
Commission de la capitale nationale du Québec	18 059			
Assistance to Québec City	24 900			
Program 8 - Promotion and Development of the Capitale-Nationale		Enterprises	+ institutions +	
		- · ·	Health and social services	
PROGRAMS	AUTHORIZED APPROPRIATIONS	TRANSFER EXPENDITURES		

	TRANSFER EXPENDITURES (cont'd)						
School boards and educational establishments	+ <u>Municipalities</u> +	Non-profit organizations	+ Individuals	Government enterprises and + agencies	Total =2014	Total 2013	
	7 800			17 868	7 800 17 868	26 800 19 562	
1	868 6 048 1 959	4 620		80	5 609 6 048 1 959	5 523 5 897 1 955	
1	16 676	4 620		17 948	39 284	59 737	
12 218	305 181	84 248	13	20 747	435 362	470 584	

TRANSFER EXPENDITURES BREAKDOWN BY EXPENDITURE CATEGORY

Fiscal year ended March 31, 2014 (in thousands of dollars)

	AUTHORIZED APPROPRIATIONS	TRANSFER EXPENDITURES	
		2014	2013
Remuneration	3 538	3 500	3 900
Operating	7 435	7 386	7 770
Capital	27 151	27 083	24 136
Interest	7 207	7 171	8 632
Support	413 794	390 222	426 147
TOTAL FOR THE PORTFOLIO	459 124	435 362	470 584

EXPENDITURES FOR ALLOCATION TO A SPECIAL FUND BREAKDOWN BY EXPENDITURE CATEGORY

	AUTHORIZED APPROPRIATIONS	EXPENDITURES FOR ALLOCATION TO A SPECIAL FUND		
		2014	2013	
Support	2 980	2 980_	2 959	
TOTAL FOR THE PORTFOLIO	2 980	2 980	2 959	

REVENUE BY CATEGORY, SUBCATEGORY AND SUB-SUBCATEGORY

Fiscal year ended March 31, 2014 (in thousands of dollars)

	2014	2013
Miscellaneous revenue		
Sales of goods and services		
Rental of land and buildings	99	90
Room rental	1 262_	1 464
	1 361	1 554
Recoveries		
Prior years' expenditures	400	216
Prior years' subsidies	44	106
		322
Total miscellaneous revenue	1 805	1 876
Total own-source revenue	1 805_	1 876
		4 970
Total revenue	1 805	1 876

Note: This revenue excludes operations related to specified purpose accounts under the portfolio's responsibility (See Part A, Point 4).

APPROPRIATIONS, EXPENDITURES AND INVESTMENTS BY PROGRAM

Fiscal year ended March 31, 2014 (in thousands of dollars)

PROGRAMS	AUTHORIZED APPROPRIA- TIONS	EXPENDITURES	INVESTMENTS	UNEXPENDED APPROPRIA- TIONS	EXCESS
PROGRAM 1					
Internal Management, Centre de conservation du Québec and Conseil du patrimoine culturel du Québec					
Voted	57 567	55 403	1 284	880	
Permanent	10	10			
Not requiring appropriations		4 411			
	57 576	59 823	1 284	880	
PROGRAM 2					
Support for Culture, Communications and Government Corporations					
Voted	579 911	579 911			
Permanent					
Not requiring appropriations					
	579 911	579 911			
	607 407	620 724	1 20 4	000	_
	637 487	639 734	1 284	880	

TOTAL FOR THE PORTFOLIO

Voted Permanent Not requiring appropriations	637 478 10 637 487	635 314 10 4 411 639 734	1 284 1 284	880	-
Expenditure Loans, investments, advances and other Fixed assets	635 324 2 163 637 487	639 734	<u>1 283</u> 1 284	880	-

AUTHORIZED APPROPRIATIONS, EXPENDITURES AND OTHER COSTS BY PROGRAM, ELEMENT AND SUPERCATEGORY

	AUTHORIZED APPROPRIA - TIONS	EXPENDED APPROPRIATIONS			
		INVESTMENTS		EXPENDITURES req	uiring appropriations
PROGRAMS Elements	_	Loans, investments, advances and other	Fixed assets	Remuneration	Operating
PROGRAM 1 Missions: Education and Culture, Debt Service		Internal Manager Québec and Con	ment, Centre de cons Iseil du patrimoine c	servation du ulturel du Québec	
 Internal Management and Support Permanent(1) Amortization of fixed assets Use of prepaid expenses 	54 399 10		1 249	26 302	22 210 10
 Centre de conservation du Québec Amortization of fixed assets 	2 568		34	1 431	1 103
3. Conseil du patrimoine culturel du Québec	600			397	203
TOTAL (1) Executive Power Act (CQLR, chapter E-18).	57 576		1 283	28 130	23 526
PROGRAM 2 Mission: Education and Culture		Support for Culto Corporations	ure, Communication	s and Government	
Cultural Action and Communications	173 866				
 Provincial Museums 	63 093				
 Société de la Place des Arts de Montréal and Société du Grand Théâtre de Québec 					
 Société de développement des entreprises culturelles 	68 154				
5. Société de télédiffusion du Québec	60 502				
6. Conseil des arts et des lettres du Québec	90 333				
7. Bibliothèque et Archives nationales du Québ	ec 74 195				
 Conservatoire de musique et d'art dramatiqu du Québec 	e 28 507				
TOTAL	579 911				_

EXPENDED APPROPRIATIONS (cont'd)					UNEXPENDE		ONS (EXCESS)	EXPENDITURES NOT REQUIRING APPROPRIATIONS
EXPENDITURES requiring appropriations (cont'd)				SUSPENSION OF RIGHT TO COMMIT	CARRY- OVERS	LAPSED (EXCESS)		
Doubtful accounts and other allowances	Transfer	Allocation to a special fund	Debt service					

The objective of this program is to develop a comprehensive view of the cultural and communications activities in Québec and to formulate and manage policies, orientations and programs in matters of culture and communications. It also seeks to ensure management support services. This program also aims to ensure the restoration of cultural property, and provide expertise and promote awareness in this regard. Lastly, through the action of the Conseil du patrimoine culturel du Québec, this program provides expertise that fosters the protection and enhancement of Québec's heritage.

	3 757		880	
				4 344 25
				42
 	 3 757	 	880	4 411

The objective of this program is to support the following activities: ensure support for culture and communications by offering financial assistance to various stakeholders and partners, agencies, institutions, municipalities and businesses; promote and preserve Québec and international art, history and various components of society and ensure Québec's presence in international museum networks; make available to artists and promoters major performance facilities; foster the development of cultural and communications enterprises; offer educational and cultural television programming; support creativity, skills upgrading and experimentation and artistic production throughout Québec and foster its extension; offer democratic access to culture and knowledge by working with libraries and Québec documentary institutions and also to promote the protection and enhancement of archival heritage. The objective is also to promote the teaching of performing arts through a network of conservatories.

	173 866					
	63 093					
	21 260					
397	67 758					
	60 502					
	90 333					
	74 195					
	28 507					
·			<u> </u>	 		
397	579 514	-	-	 -	_	-

AUTHORIZED APPROPRIATIONS, EXPENDITURES AND OTHER COSTS BY PROGRAM, ELEMENT AND SUPERCATEGORY (cont'd)

Fiscal year ended March 31, 2014

(in thousands	of dollars)	
---------------	-------------	--

	AUTHORIZED APPROPRIA - TIONS		APPROPRIATIONS		
		INVEST	MENTS	EXPENDITURES requ	iring appropriations
PROGRAMS Elements		Loans, investments, advances and other	Fixed assets	Remuneration	Operating
TOTAL FOR THE PORTFOLIO					
Voted Permanent Amortization of fixed assets Use of prepaid expenses	637 478 10		1 283	28 130	23 516 10
TOTAL	637 487		1 283	28 130 ⁽¹⁾	23 526

(1) Remuneration expenditure includes \$4 263K in wages for 41 senior public servants and management staff members.

SUMMARY OF EXPENDITURES BY SUPERCATEGORY	EXPENDITURES			
	REQUIRING APPROPRIA - TIONS	NOT REQUIRING APPROPRIA - TIONS	= TOTAL	
Remuneration	28 130		28 130	
Operating	23 526	4 411	27 936	
Doubtful accounts and other allowances	397		397	
Transfer	579 514		579 514	
Allocation to a special fund				
Debt service	3 757		3 757	
	635 323	4 411	639 734	

EXPENDED APPROPRIATIONS (cont'd)					UNEXPENDED APPROPRIATIONS (EXCESS)			EXPENDITURES NOT REQUIRING APPROPRIATIONS
EXPENDITURES requiring appropriations (cont'd)					SUSPENSION OF RIGHT TO COMMIT	CARRY- OVERS	LAPSED (EXCESS)	
Doubtful accounts and other allowances	Transfer	Allocation to a special fund	Debt service					
397	579 514		3 757				880	
								4 385 25
397	579 514	-	3 757		-	-	880	4 411

CULTURE ET COMMUNICATIONS

CHANGE IN INITIAL APPROPRIATIONS BY PROGRAM

INIT	TAL APPROPRIATIONS	
Voted and Permanent	Already	voted
	Carry-overs	Voted on over more than one year
63 589	343	
10		
63 599	343	
572 073		
572 073		
635 662	343	
10	040	
	Voted and Permanent 63 589 10 63 599 572 073 572 073 635 662	Permanent Already Carry-overs Carry-overs 63 589 343 10 343 63 599 343 572 073 - 635 662 343

	SUPPLEMENTARY APPROPRIA	TIONS	+,(-)	TRANSFERS AND JURISDICTION CHANGES	+	ADDITIONAL PERMANENT APPROPRIATIONS	=	AUTHORIZED APPROPRIATIONS
Associated with net voted appropriations		Allotted by rulings						
				(6 365) (6 365)				57 567 10 57 576
				7 838				579 911 579 911
				1 472 1 472				637 478 637 487

CULTURE ET COMMUNICATIONS

TRANSFER EXPENDITURES BY BENEFICIARY AND CATEGORY

PROGRAMS	AUTHORIZED APPROPRIATIONS	TRANSFER EXPENDITURES		
		Enterprises	Health and social services +institutions .	
Program 2 - Support for Culture, Communications and Government Corporations				
Assistance for Partnership Initiatives	13 232	2 902		
Bibliothèque et Archives nationales du Québec - Assistance Programs	1 004			
Bibliothèque et Archives nationales du Québec - Operations	73 191			
Conseil des arts et des lettres du Québec - Assistance Programs	84 148			
Conseil des arts et des lettres du Québec - Operations	6 185			
Conservatoire de musique et d'art dramatique du Québec	28 507			
Fixed Asset Assistance	99 191	136	70	
Montreal Museum of Fine Arts	13 982			
Musée d'Art contemporain de Montréal	9 660			
Musée de la Civilisation	24 511			
Musée national des beaux-arts du Québec	14 939			
Operations Assistance	49 878			
Other Particular Interventions in Culture and Communications	9 402	32		
Project Assistance	2 163	28		
Société de développement des entreprises culturelles - Assistance Programs	60 403	46 305		
Société de développement des entreprises culturelles - Operations	7 354			
Société de la Place des Arts de Montréal	15 290			
Société de télédiffusion du Québec	60 502			
Société du Grand Théâtre de Québec	5 970			
Total for Program 2	579 514	49 403	70	
Total appropriations and expenditures	579 514	49 403	70	

TRANSFER EXPENDITURES (cont'd)									
Total 2013	Total =2014	Government enterprises and + agencies	+ Individuals	Non-profit + organizations	+ Municipalities	School boards and educational establishments			
13 580	13 232			2 124	8 205				
1 004	1 004			989	8	7			
72 836	73 191	73 191							
83 409	84 148		10 300	73 848					
6 126	6 185	6 185							
28 505	28 507	28 507							
90 469	99 191	3 155		52 780	40 337	2 713			
17 337	13 982			13 982					
9 653	9 660	9 660							
23 784	24 511	24 511							
14 084	14 939	14 939							
45 877	49 878			47 673	1 334	871			
9 928	9 402		210	9 054	54	52			
7 482	2 163			1 985	115	35			
57 835	60 403		1 214	12 884					
7 282	7 354	7 354							
14 309	15 290	15 290							
59 254	60 502	60 502							
5 585	5 970	5 970							
568 338	579 514	249 266	11 724	215 320	50 054	3 677			
568 338	579 514	249 266	11 724	215 320	50 054	3 677			

CULTURE ET COMMUNICATIONS

TRANSFER EXPENDITURES BREAKDOWN BY EXPENDITURE CATEGORY

	AUTHORIZED APPROPRIATIONS	TRANSFER EXF	PENDITURES
		2014	2013
Remuneration	120 711	120 711	118 918
Operating	66 834	66 834	69 773
Capital	118 998	118 998	101 985
Interest	41 303	41 303	43 387
Support	231 668	231 668	234 275
TOTAL FOR THE PORTFOLIO	579 514	579 514	568 338

REVENUE BY CATEGORY, SUBCATEGORY AND SUB-SUBCATEGORY

Fiscal year ended March 31, 2014 (in thousands of dollars)

	2014	2013
Duties and permits		
Water resources		
Certification of private and municipal laboratories	794	738
Water supply	846	753
Dam Safety	1 063	903
	2 704	2 393
Other		
Depollution attestations	1 493	1 104
Environmental protection fees	1 180	1 223
Hunting, fishing and trapping permits	32 449	31 412
Commercial and private permits	250	291
Fees for commercial operations	1 338_	1 296
	36 709	35 326
Total duties and permits	39 413	37 719
Miscellaneous revenue		
Sales of goods and services		
Form, documentation and information	67	54
Land and buildings	264	412
Rental and concessions	1 021	979
Gains on sale immoveables	192	68
Management of public dams	2 029	2 754
Recoveries from third parties	16	138
Miscellaneous	62_	68
	3 651	4 473
Interest		
Accounts receivable	66	40
	66	40
Fines and forfeitures		
Miscellaneous	1_	1
	1	1
Recoveries		
Prior years' expenditures	2 177	530
Miscellaneous	23	5
	2 199	535
Total miscellaneous revenue	5 917	5 048
Total own-source revenue	45 330	42 767
Tatal revenue	45 330	42 767
Total revenue		72 101

Note: This revenue excludes operations related to specified purpose accounts under the portfolio's responsibility (See Part A, Point 4).

APPROPRIATIONS, EXPENDITURES AND INVESTMENTS BY PROGRAM

Fiscal year ended March 31, 2014 (in thousands of dollars)

PROGRAMS	AUTHORIZED APPROPRIA- TIONS	EXPENDITURES	INVESTMENTS	UNEXPENDED APPROPRIA- TIONS	EXCESS
PROGRAM 1					
Environmental Protection and Parks Management					
Voted	359 274	282 402	35 758	41 113	
Permanent Not requiring appropriations	206	123 19 009		84	
	359 480	301 535	35 758	41 197	
PROGRAM 2					
Bureau d'audiences publiques sur l'environnement					
Voted	5 844	5 431	20	394	
Permanent					
Not requiring appropriations		25			
	5 844	5 456	20	394	
	365 324	306 990	35 778	41 590	_

TOTAL FOR THE PORTFOLIO

Voted	365 118	287 833	35 778	41 507	
Permanent	206	123		84	
Not requiring appropriations	<u> </u>	19 034			
	365 324	306 990	35 778	41 590	-

Expenditure	295 309	306 990		7 353		
Loans, investments, advances and other	8 516		12	8 504		
Fixed assets	61 499		35 766	25 733		
	365 324	306 990	35 778	41 590	-	

AUTHORIZED APPROPRIATIONS, EXPENDITURES AND OTHER COSTS BY PROGRAM, ELEMENT AND SUPERCATEGORY

		AUTHORIZED APPROPRIA - TIONS	EXPENDED APPROPRIATIONS				
			INVEST	IENTS	EXPENDITURES req	uiring appropriat	
	DGRAMS nents		Loans, investments, advances and other	Fixed assets	Remuneration	Operatin	
	DGRAM 1 sion: Economy and Environment		Environmental Pro	tection and Parks	Management		
	Environmental Policies	21 794	1	38	10 581	54	
			I				
	Sustainable Development, Parks Management, Environmental Evaluations and Monitoring	70 170		6 241	13 378	18 89	
	Regional Analysis and Expertise	26 381		52	13 007	84	
	Centre de contrôle environnemental du Québec	28 440		136	17 335	2 08	
	Centre d'expertise en analyse environnementale du Québec	6 134		998	3 781	8	
	Centre d'expertise hydrique du Québec	49 481	11	17 309	11 673	3 03	
	Administration	6 994		10	5 185	1 01	
	Permanent(1)	24				2	
	Management Services	49 250		7 603	20 582	19 63	
	Permanent(2)	31					
	Permanent(3) Amortization of fixed assets	82					
	Protection and Development of Wildlife Resources	100 629	1	3 360	57 247	24 53	
	Permanent(2)	69					
	Amortization of fixed assets						
)	ΓAL .	359 480	12	35 746	152 770	70 69	
)	Executive Power Act (CQLR, chapter E-18). Financial Administration Act (CQLR, chapter A-6. Public Administration Act (CQLR, chapter A-6.01)	,					

1. Bureau d'audiences publiques sur l'environnement	5 844	20	3 777	1 653
Amortization of fixed assets	<u> </u>	 		
TOTAL	5 844	 20	3 777	1 653

EXPENDED APPROPRIATIONS (cont'd)			=	UNEXPENDE	D APPROPRIATI	ONS (EXCESS)	EXPENDITURES NOT REQUIRING APPROPRIATIONS	
EXPENDITURES requiring appropriations (cont'd)				SUSPENSION OF RIGHT TO COMMIT	CARRY- OVERS	LAPSED (EXCESS)		
Doubtful accounts and other allowances	Transfer	Allocation to a special fund	Debt service					

The objective of this program is to ensure, within a framework of sustainable development, the protection of the environment and wildlife by formulating and implementing policies and programs aimed at preventing or reducing water, soil and air pollution, restoring sites, and protecting and developing living environments, ecosystems and resources. It also ensures development of the network of parks under the objectives of conservation, education or recreation within a framework of sustainable development. This program also has as objective the operation and longevity of public dams as well as public water management and the security of Québec dams.

180		37		10 411	
3 563		1 400		26 692	
3 252				9 222	
8 884					
1 274					
17 431	11			11	
42		31		715	
1 422				8	
82					31
3 586				11 903	
1					67
39 718	11	1 468		58 963	99
	3 252 8 884 1 274 17 431 42 1 422 82 3 586 1	3 252 8 884 1 274 11 17 431 42 1 422 82 3 586 1	3 252 8 884 1 274 11 17 431 31 42 1 422 82 3 586 1	3 252 8 884 1 274 11 17 431 31 42 1 422 82 3 586 1	9 222 3 252 8 884 1274 11 17 431 715 31 42 8 1422 8 1422 11 13 356 11903 3 556 1 1

The objective of this program is to ensure the holding of public consultation and information meetings planned for as part of the examination and evaluation of the impacts of development projects on the environment and the holding of inquiries and consultations on all environmental questions.

	158	157	79	
 	 			25
 	 158	157	79	25

AUTHORIZED APPROPRIATIONS, EXPENDITURES AND OTHER COSTS BY PROGRAM, ELEMENT AND SUPERCATEGORY (cont'd)

Fiscal year ended March 31, 2014 (in thousands of dollars)

	AUTHORIZED APPROPRIA - TIONS	EXPENDED APPROPRIATIONS				
		INVEST	MENTS	EXPENDITURES red	quiring appropriations	
PROGRAMS Elements	_	Loans, investments, advances and other	Fixed assets	Remuneration	Operating	
TOTAL FOR THE PORTFOLIO						
Voted Permanent Amortization of fixed assets	365 118 206	12	35 766	156 547	72 323 24	
TOTAL	365 324	12	35 766	156 547 ⁽¹⁾	72 347	

(1) Remuneration expenditure includes \$16 685K in wages for 176 senior public servants and management staff members.

SUMMARY OF EXPENDITURES BY SUPERCATEGORY	EXPENDITURES				
	REQUIRING APPROPRIA - TIONS	NOT REQUIRING APPROPRIA - TIONS	= TOTAL		
Remuneration	156 547		156 547		
Operating	72 347	19 034	91 381		
Doubtful accounts and other allowances	99		99		
Transfer	58 963		58 963		
Allocation to a special fund					
Debt service					
	287 956	19 034	306 990		

E>	EXPENDED APPROPRIATIONS (cont'd)			=	UNEXPENDE	D APPROPRIATIO	NS (EXCESS)	EXPENDITURES NOT REQUIRING APPROPRIATIONS
EXPENDITURES requiring appropriations (cont'd)				SUSPENSION OF RIGHT TO COMMIT	CARRY- OVERS	LAPSED (EXCESS)		
Doubtful accounts and other allowances	Transfer_	Allocation to a special fund	Debt service					
99	58 963				1 626	168	39 713 84	19 034
99	58 963		-		1 626	168	39 797	19 034

CHANGE IN INITIAL APPROPRIATIONS BY PROGRAM

PROGRAMS	INITIAL APPROPRIATIONS			
	Voted and Permanent	Already	voted	
		Carry-overs	Voted on over more than one year	
Program 1 - Environmental Protection and Parks Management				
Voted Permanent	319 178 110	37		
	319 288	37		
Program 2 - Bureau d'audiences publiques sur l'environnement				
Voted Permanent	5 287	158		
	5 287	158		
TOTAL FOR THE PORTFOLIO				
Voted Permanent	324 465 110	194		
i emanen.	324 575	194		

S Associated with net voted appropriations	UPPLEMENTARY APPROPRIA Associated with proceeds from sales	ATIONS Allotted by rulings	+,(-)	TRANSFERS AND JURISDICTION CHANGES	+	ADDITIONAL PERMANENT APPROPRIATIONS	=	AUTHORIZED APPROPRIATIONS
10 065	<u>82</u> 82			29 994 29 994		<u>15</u>		359 274 206 359 480
				400				5 844
				400				5 844
10 065	82			30 394		15		365 118 206
10 065	82			30 394		15		365 324

TRANSFER EXPENDITURES BY BENEFICIARY AND CATEGORY

PROGRAMS	AUTHORIZED APPROPRIATIONS	TRANSFEF	REXPENDITURES
		Enterprises	Health and social services +institutions
Program 1 - Environmental Protection and Parks Management			
Air Purification	1 759		
Blue-green Algae Awareness Program	1 000		
ClimatSol Program	4 021		
Contaminated Land Rehabilitation Program	6 364		
Groundwater Knowledge Acquisition Program	3 950		
Northern Parks	1 400		
Partners for Nature Program	2 129	10	
Province-wide Program for the Development of a Private Network of Protected Areas	380		
Société des établissements de plein air du Québec	11 759		
Société des parcs de sciences naturelles du Québec	11 329		
St. Lawrence Community Interaction Programs	239		
Support for Watershed Agencies	5 200		
Support in Aboriginal Communities	10 087		
Other	6 253	78	
Total for Program 1	65 870	88	
Total appropriations and expenditures	65 870	88	

	TRANSFER EXPENDITURES (cont'd)								
School boards and educational establishments +	Municipalities +	Non-profit organizations	+ Individuals	Government enterprises and +agencies _ =	Total 2014	Total 2013			
	4 750				4 750	4 750			
	1 759	4 000			1 759	1 759			
	4 400	1 000			1 000	1 050			
	1 106				1 106	614			
. =00	6 231				6 231	6 821			
1 799		40		652	2 491	2 741			
			_			3			
		1 988	7		2 005	4 072			
		352			352	352			
				11 425	11 425	11 559			
				11 329	11 329	11 329			
12		227			239	69			
		5 187			5 187	5 200			
	8 978	222		660	9 859	7 982			
8	368	4 597		928	5 980	6 729			
1 819	18 442	13 613	7	24 995	58 963	60 281			
1 819	18 442	13 613	7	24 995	58 963	60 281			

TRANSFER EXPENDITURES BREAKDOWN BY EXPENDITURE CATEGORY

	AUTHORIZED APPROPRIATIONS	TRANSFER EXPENDITURES		
		2014	2013	
Capital	20 775	18 779	19 602	
Interest	8 742	8 079	8 524	
Support	36 353	32 104	32 155	
TOTAL FOR THE PORTFOLIO	65 870	58 963	60 281	

REVENUE BY CATEGORY, SUBCATEGORY AND SUB-SUBCATEGORY

Fiscal year ended March 31, 2014 (in thousands of dollars)

	2014	2013
Duties and permits		
Other		
Miscellaneous	1	1
Total duties and permits	1	1
Miscellaneous revenue		
Sales of goods and services		
Miscellaneous	3	8
	3	
Recoveries		
Prior years' expenditures	284	5 082
Prior years' subsidies	97 1 320	6 706 1 114
Amounts paid out as indemnities		
	1 701	12 902
Total miscellaneous revenue	1 703	12 910
Total own-source revenue	1 704	12 911
Federal government transfers		
Other programs		
Teaching of Native children	129 549	127 649
Total federal government transfers	129 549	127 649
Total revenue	131 254	140 560

Note: This revenue excludes operations related to specified purpose accounts under the portfolio's responsibility (See Part A, Point 4).

APPROPRIATIONS, EXPENDITURES AND INVESTMENTS BY PROGRAM

Fiscal year ended March 31, 2014 (in thousands of dollars)

PROGRAMS	AUTHORIZED APPROPRIA- TIONS	EXPENDITURES	INVESTMENTS	UNEXPENDED APPROPRIA- TIONS	EXCESS
PROGRAM 1					
Administration					
Voted	132 581	106 294	5 099	21 187	
Permanent	24	24			
Not requiring appropriations		16 934			
	132 605	123 252	5 099	21 187	
PROGRAM 2					
Preschool, Primary and Secondary Education Voted Permanent Not requiring appropriations	9 218 433	9 081 490		136 943	
Not requiring appropriations					
	9 218 433	9 081 490		136 943	
PROGRAM 3 Development of Recreation and Sports					
Voted Permanent Not requiring appropriations	68 845	67 781		1 064	
	68 845	67 781		1 064	
PROGRAM 4					
Retirement Plans Voted					
Permanent Not requiring appropriations	1 061 710	1 054 054		7 657	
	1 061 710	1 054 054		7 657	
	10 484 504	10 200 577	5 000	166 851	_
	10 481 594	10 326 577	5 099	100 001	

TOTAL FOR THE PORTFOLIO

Voted	9 419 859	9 255 566	5 099	159 194	
Permanent	1 061 735	1 054 078		7 657	
Not requiring appropriations		16 934			
	10 481 594	10 326 577	5 099	166 851	-
Expenditure	10 473 561	10 326 577		163 917	
Loans, investments, advances and other	968			968	
Fixed assets	7 065		5 099	1 966	
FIXEU doselo	7 005		5 099	1 900	
	10 481 594	10 326 577	5 099	166 851	-

AUTHORIZED APPROPRIATIONS, EXPENDITURES AND OTHER COSTS BY PROGRAM, ELEMENT AND SUPERCATEGORY

Fiscal year ended March 31, 2014 (in thousands of dollars)

		AUTHORIZED APPROPRIA - TIONS	EXPENDED APPROPRIATIONS					
			INVESTME	NTS	EXPENDITURES requ	uiring appropriations		
	OGRAMS ements		Loans, investments, advances and other	Fixed assets	Remuneration	Operating		
	OGRAM 1 ssion: Education and Culture		Administration					
1.	Administration	6 847		5	3 588	570		
	Permanent(1) Amortization of fixed assets	24		, c		24		
2.	Administration Amortization of fixed assets	72 387		5 002	20 858	29 758		
3.	Pedagogical Development and Support for Pupils	19 107		16	10 292	6 948		
	Amortization of fixed assets							
4.	Support for the Networks Amortization of fixed assets	18 095		47	15 063	1 967		
5.	Services for Anglophones, Aboriginal Peoples and Communities	3 799		7	2 971	485		
	Amortization of fixed assets							
6.	Policies and Orientations Amortization of fixed assets	7 877		12	4 422	2 618		
7.	Recreation and Sports Amortization of fixed assets	4 468		11	2 837	1 248		
то	TAL	132 605		5 099	60 031	43 619		

(1) Executive Power Act (CQLR, chapter E-18).

EXPI		ATIONS (cont'd))	=	UNEXPENDE		IOIT.	NS (EXCESS)	EXPENDITURES NOT REQUIRING APPROPRIATIONS
EXPEND	ITURES requiring ap	propriations (co	ont'd)		SUSPENSION OF RIGHT TO COMMIT	CARRY OVER:		LAPSED (EXCESS)	
Doubtful accounts and other allowances	Transfer	Allocation to a special fund	Debt service						

The objective of this program is to administer all programs of the Department and to support the action of the preschool, primary and secondary education network by providing the services necessary to carry out its mandate. This program also assures the operation of recreation and sports as well as consulting and evaluation organizations in the private education sector.

	1 871		459	354	354
18					
10.000	5 327	3 552	5 769	2 121	2 121
16 683	4 054				
69	1 851				
09	1 018				
126	1018				
	336				
16					
13	826				
	178			194	194
9				 	
16 934	11 408	3 552	6 228	 2 669 -	- 2 669

AUTHORIZED APPROPRIATIONS, EXPENDITURES AND OTHER COSTS BY PROGRAM, ELEMENT AND SUPERCATEGORY (cont'd)

		AUTHORIZED APPROPRIA - TIONS	. [EXPENDED APPROPRIATIONS					
	OCRAMS			INVEST Loans, investments, advances and	<u>IMENTS</u>	Fixed	EXPENDITURES rec	quiring appropriations	
	OGRAMS ments		_	other		Fixed assets	Remuneration	Operating	
	OGRAM 2 ssion: Education and Culture		P	reschool, Prima	ary and Se	condary I	Education		
1.	School Boards	7 292 763							
2.	Special Status School Boards	273 994							
3.	Debt Service of School Boards	716 676							
4.	Private Education	479 940							
5.	Support for Education Partners	45 869							
6.	School Transportation Assistance	352 133							
7.	Provision to provide, with the approval of the Conseil du trésor, any appropriation necessary for harmonization of the accounting method for fixed assets	57 058							
то	TAL	9 218 433	=			-	-		
	OGRAM 3 ssion: Education and Culture		C	evelopment of I	Recreation	and Spo	orts		
1.	Promotion of Recreation and Volunteer Activities	38 716							
2.	Promotion of Sports and Security and Research	30 129	_						
то	TAL	68 845	_			_	-		
						_			

EXP	ENDED APPROPI	RIATIONS (cont'd))	=	UNEXPENDE	D APPROPRIATI	ONS (EXCESS)	EXPENDITURES NOT REQUIRING APPROPRIATIONS
EXPEND	ITURES requiring	appropriations (cc	ont'd)		SUSPENSION OF RIGHT TO COMMIT	CARRY- OVERS	LAPSED (EXCESS)	
Doubtful accounts and other allowances	Transfer	Allocation to a special fund	Debt service					

The objective of this program is to make teaching services available to pupils, both young and adult, by providing financial resources to school boards, subsidized private institutions and other organizations that are necessary for their operation and development. It also includes subsidies for school transport.

7 267 418 25 345 253 036 20 959 701 700 14 976 476 242 3 698		
701 700 14 976 476 242 3 698	¥18	7 267 418
476 242 3 698)36	253 036
	'00	701 700
0.01	242	476 242
37 015 8 854)15	37 015
346 079 6 054	179	346 079
57 058		
<u> </u>	490 -	- 9 081 490

The objective of this program is to promote and encourage recreation and sports by supporting community organizations and specific clienteles. It also seeks to support volunteer activities, with a special focus on safety in recreational and sports activities.

38 550			166	
29 231			898	
- 67 781	-	 	 1 064	-

AUTHORIZED APPROPRIATIONS, EXPENDITURES AND OTHER COSTS BY PROGRAM, ELEMENT AND SUPERCATEGORY (cont'd)

	AUTHORIZED APPROPRIA - TIONS		EXPENDED	APPROPRIATIONS	
		INVEST	MENTS	EXPENDITURES requ	iring appropriation
PROGRAMS Elements		investments, advances and other	Fixed assets	Remuneration	Operating
PROGRAM 4 Mission: Education and Culture		Retirement Plans			
1. Teachers Pension Plan					
Permanent(1)	170 682				
2. Government and Public Employees Retirement Plan					
Permanent(2)	763 818				
 Pension Plan of Management Personnel Permanent(3) 	127 210				
TOTAL	1 061 710	-	-		-
 Act respecting the Teachers Pension Plan (CQL Act respecting The Government and Public Emp Act respecting the Pension Plan of Managemen 	oloyees Retirement Plan ()).		
Voted Permanent Amortization of fixed assets	9 419 859 1 061 735		5 099	60 031	43 595 24
TOTAL	10 481 594	-	5 099	60 031 ⁽¹⁾	43 619
					43 019
(1) Remuneration expenditure includes \$8 348K in	wages for 71 senior publi	c servants and mana	agement staff membe	ers.	43 013
	-	c servants and mana	agement staff membe	EXPENDITURES	43 013
	-	c servants and mana	REQUIRING APPROPRIA - TIONS		TOTAL
SUMMARY OF EXPENDITURES BY SUPERCATE	-	c servants and mana	REQUIRING APPROPRIA - TIONS 60 031	EXPENDITURES NOT REQUIRING APPROPRIA - TIONS =	TOTAL 60 031
SUMMARY OF EXPENDITURES BY SUPERCATED Remuneration Operating Doubtful accounts and other allowances Transfer	-	c servants and mana	REQUIRING APPROPRIA - TIONS	EXPENDITURES NOT REQUIRING APPROPRIA - TIONS	TOTAL
(1) Remuneration expenditure includes \$8 348K in SUMMARY OF EXPENDITURES BY SUPERCATED Remuneration Operating Doubtful accounts and other allowances Transfer Allocation to a special fund Debt service	-	c servants and mana	REQUIRING APPROPRIA - TIONS 60 031 43 619	EXPENDITURES NOT REQUIRING APPROPRIA - TIONS =	TOTAL 60 031 60 553

EXPENDED APPROPRIATIONS (cont'd)				=	UNEXPENDE		ONS (EXCESS)	EXPENDITURES NOT REQUIRING APPROPRIATIONS
EXPEND	ITURES requiring	appropriations (co	ont'd)		SUSPENSION OF RIGHT TO COMMIT	CARRY- OVERS	LAPSED (EXCESS)	
Doubtful accounts and other allowances	Transfer	Allocation to a special fund	Debt service					

This program covers the retirement plans for teachers, employees of the government and public agencies, and supervisory personnel applicable to the network's staff.

	170 682					
	110 002					
	763 818					
	119 553		 		7 657	
-	1 054 054	-	 		7 657	-
	9 151 940		6 228	3 552	149 415	
	1 054 054				7 657	
	1001001					16 93

CHANGE IN INITIAL APPROPRIATIONS BY PROGRAM

PROGRAMS	INIT	IAL APPROPRIATIONS	
	Voted and Permanent	Already	voted
		Carry-overs	Voted on over more than one year
Program 1 - Administration			
Voted Permanent	129 569 10	4 834	
	129 579	4 834	
Program 2 - Preschool, Primary and Secondary Education Voted Permanent	9 141 355		
	9 141 355	-	
Program 3 - Development of Recreation and Sports			
Voted Permanent	68 745		
	68 745		
Program 4 - Retirement Plans Voted			
Permanent	857 240		
	857 240		
TOTAL FOR THE PORTFOLIO			
Voted	9 339 669	4 834	
Permanent	857 250		
	10 196 919	4 834	

S	UPPLEMENTARY APPROPRIA	ATIONS	+,(-)	TRANSFERS AND JURISDICTION CHANGES	+	ADDITIONAL PERMANENT APPROPRIATIONS	=	AUTHORIZED APPROPRIATIONS
Associated with net voted appropriations	Associated with proceeds from sales	Allotted by rulings						
				(1 822)		15		132 581 24
				(1 822)		15		132 605
				(1022)				102 000
				77 078				9 218 433
				77 078				9 218 433
				100				68 845
				100		_		68 845
						204 470		1 061 710
						204 470		1 061 710
				75 356				9 419 859
						204 485		1 061 735
-	-			75 356		204 485		10 481 594

TRANSFER EXPENDITURES BY BENEFICIARY AND CATEGORY

PROGRAMS	AUTHORIZED APPROPRIATIONS	TRANSFER	REXPENDITURES
		Enterprises	Health and social services + institutions +
Program 1 - Administration			
Other	3 165		
Total for Program 1	3 165		
Program 2 - Preschool, Primary and Secondary Education			
Community Action Program	18 302		
Debt Service of School Boards	773 734		
Employer Negotiating Committees	8 044		
Operations			
Preschool Education and Public Elementary and Secondary Instruction	7 558 713		
Private Education	479 940		
School Transportation	352 133 27 568		
Other	27 568		
Total for Program 2	9 218 433		
Program 3 - Development of Recreation and Sports			
Kino-Québec	1 575		
Promotion of Recreation	15 257		
Promotion of Sports	23 628		
Support for Multidisciplinary Organizations	23 459		
Team Québec	4 736		
Other	190		
Total for Program 3	68 845		
Program 4 - Retirement Plans			
Government and Public Employees Retirement Plan	763 818		
Pension Plan of Management Personnel	127 210		
Teachers Pension Plan	170 682		
Total for Program 4	1 061 710		_
Total appropriations and expenditures	10 352 154		

		Government							School boards
Tot 201	Total 2014	enterprises and agencies =	+	+ Individuals		Non-profit organizations	+_	Municipalities	and educational establishments
2 3	2 669	5		80		444		29	2 110
			_		-		-		
2 3	2 669	5		80	-	444	-	29	2 110
18 19	18 210					18 210			
684 9	701 700								701 700
4 4	8 044					8 044			
7 419 9	7 512 410								7 512 410
473 8	476 242								476 242
340 5	346 079								346 079
19 2	18 805			. <u></u>	_	18 805	_		
8 961 2	9 081 490				_	45 059	-		9 036 431
1 5	1 575					1 575			
14 7	15 247					14 970		277	
21 4	23 333					23 333			
22 7	23 303					23 303			
4 8	4 226			4 226					
1	98				_	50	_	48	<u> </u>
65 5	67 781			4 226	-	63 231	-	324	
636 3	763 818								763 818
6363 918	119 553								119 553
114 1	170 682								170 682
842 4	1 054 054	_			-	-	-	_	1 054 054

TRANSFER EXPENDITURES BREAKDOWN BY EXPENDITURE CATEGORY

	AUTHORIZED APPROPRIATIONS	TRANSFER EXF	PENDITURES
		2014	2013
Remuneration	8 559 630	8 413 709	7 997 374
Operating	928 375	928 375	1 020 180
Capital	484 000	483 761	471 903
Interest	241 789	241 789	247 991
Support	138 360	138 360	134 096
TOTAL FOR THE PORTFOLIO	10 352 154	10 205 994	9 871 544

EMPLOI ET SOLIDARITÉ SOCIALE

REVENUE BY CATEGORY, SUBCATEGORY AND SUB-SUBCATEGORY

Fiscal year ended March 31, 2014 (in thousands of dollars)

	2014	2013
Miscellaneous revenue		
Sales of goods and services		
Collection charges	2 157	1 983
Miscellaneous	1	1
	2 157	1 984
Interest		
Employment Assistance	18 696	17 863
Miscellaneous	10	8
	18 706	17 871
Fines and forfeitures		
Charges - Cheques without sufficient funds	215	239
	215	239
Recoveries		
Prior years' expenditures	417	455
Prior years' subsidies	209	109
Employment Assistance	76 928 ⁽¹⁾	55 245
Employment Assistance - QPP	732	1 002
Employment Assistance - Support payments	17 039	15 740
Employment Assistance - Warrantors in default	2 321	2 438
Miscellaneous	25	8
	97 671	74 999
Fotal miscellaneous revenue	118 750	95 093
Total own-source revenue	118 750	95 093
Federal government transfers		
Other programs		
Labour market agreement	640 162	642 968
Labour market agreement – Employment Pact	115 980	115 462
Total federal government transfers	756 142	758 430
Total revenue	874 891	853 523

Note: This revenue excludes operations related to specified purpose accounts under the portfolio's responsibility (See Part A, Point 4).

(1) The increase is due primarily to the rise in beneficiary overpayments invoiced due to increased efforts to detect irregularities.

APPROPRIATIONS, EXPENDITURES AND INVESTMENTS BY PROGRAM

Fiscal year ended March 31, 2014 (in thousands of dollars)

PROGRAMS	AUTHORIZED APPROPRIA- TIONS	EXPENDITURES	INVESTMENTS	UNEXPENDED APPROPRIA- TIONS	EXCESS
PROGRAM 1					
Employment Assistance Measures					
Voted	851 134	841 134		10 000	
Permanent					
Not requiring appropriations					
	851 134	841 134		10 000	
PROGRAM 2					
Financial Assistance Measures					
Voted	3 011 040	3 011 025	15		
Permanent	5 500	5 500			
Not requiring appropriations					
	3 016 540	3 016 525	15_		
PROGRAM 3					
Administration					
Voted	470 617	470 511	57	50	
Permanent	27	27			
Not requiring appropriations		2 235			
	470 644	472 773	57	50	
PROGRAM 4					
Status of Women					
Voted	11 798	10 615	37	1 147	
Permanent					
Not requiring appropriations		5			<u> </u>
	11 798	10 619	37	1 147	
	4.050.440	4.044.054	400	44.400	_
	4 350 116	4 341 051	108	11 196	

TOTAL FOR THE PORTFOLIO

Voted Permanent Not requiring appropriations	4 344 589 5 527	4 333 284 5 527 2 240	108	11 196	
	4 350 116	4 341 051	108	11 196	-
Expenditure	4 349 989	4 341 051	40	11 178	
Loans, investments, advances and other	16		16	10	
Fixed assets	111		93	18	
	4 350 116	4 341 051	108	11 196	-

EMPLOI ET SOLIDARITÉ SOCIALE

AUTHORIZED APPROPRIATIONS, EXPENDITURES AND OTHER COSTS BY PROGRAM, ELEMENT AND SUPERCATEGORY

Fiscal year ended March 31, 2014 (in thousands of dollars)

	s other assets Remuneration Oper AM 1 Employment Assistance Measures Imployment Assistance Measures Imploy				
PROGRAMS Elements		Loans, investments, advances and	Fixed		quiring appropriations
PROGRAM 1 Mission: Economy and Environment		Employment Ass	istance Measures		
Employment Assistance Measures	841 134				
 Provision to allocate, with the approval of the Conseil du trésor, any appropriation for the implementation of the Pacte pour l'emploi 	10 000				
TOTAL	851 134	-			
PROGRAM 2 Mission: Support for Individuals and Families		Financial Assista	nce Measures		
 Assistance to Individuals and Families Permanent(1) 		15			
2. Community Action	8 036				
3. Cree Hunters and Trappers Income Security Board	26 057				
 Provision to increase, with the approval of the Conseil du trésor, any appropriation for the creation of projects fostering the conversion of financial assistance benefits into employment assistance measures 					
TOTAL	3 016 540	15		-	

(1) Financial Administration Act (CQLR, chapter A-6.001).

EXPI		RIATIONS (cont'd))	=	UNEXPENDE	D APF	PROPRIATIO	NS (EXCESS)	EXPENDITURES NOT REQUIRING APPROPRIATIONS
EXPEND	ITURES requiring	appropriations (co	ont'd)		SUSPENSION OF RIGHT TO COMMIT		CARRY- OVERS	LAPSED (EXCESS)	
Doubtful accounts and other allowances	Transfer	Allocation to a special fund	Debt service						

This program is designed to finance employment assistance measures. Emploi-Québec is Québec's public employment service responsible for labour market information, placement and active employment measures relating to the active labour market policy at the provincial, regional, local and sectorial levels. It is also responsible for the Act to promote workforce skills development and recognition (CQLR, chapter D-8.3) and the Act respecting workforce vocational training and qualification (CQLR, chapter F-5). Moreover, this program favours the mobilization and reciprocal commitment of all the players concerned by the operation of the labour market through the Pacte pour l'emploi.

	841 134			
			10 000	
 	841 134	 -	 10 000	

The objective of this program is to make financial assistance services accessible to all persons who request them and demonstrate the need for them through the intervention of the Emploi-Québec network. More precisely, it allows individuals to receive assistance of last resort based on the difference between their resources and acknowledged essential needs. In addition it allows the Alternative jeunesse program to financially support young adults on a voluntary basis, who require financial assistance in order to encourage them to pursue activities which allow them to re-establish their personal, social and professional autonomy. The social assistance and support programs allow beneficiaries to receive personalized support and accompaniment with the objective of an adequate preparation for participation in a specific measure or in an employment assistance program. Moreover, this program contributes to the financing of community organizations corresponding with their overall mission and it provides the Cree Hunters and Trappers Income Security Board with the amounts required to support the traditional activities of members of that community. It also provides appropriations to finance the Fonds québécois d'initiatives sociales and allows for the conversion of financial assistance benefits into employment assistance measures.

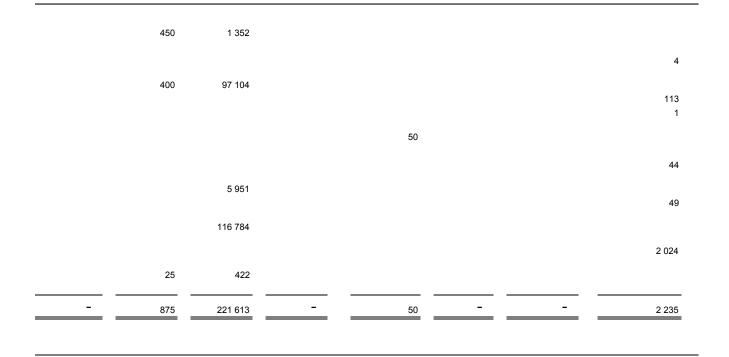
5 500	2 958 039	18 893					
0.000	4 314	3 722					
	26 057						
5 500	2 988 410	22 614	-	-	-	-	

AUTHORIZED APPROPRIATIONS, EXPENDITURES AND OTHER COSTS BY PROGRAM, ELEMENT AND SUPERCATEGORY (cont'd)

(in thousands of dollars)							
	AUTHORIZED APPROPRIA -	_ EXPENDED APPROPRIATIONS					
	TIONS _		EXPENDED A	APPROPRIATIONS			
		INVESTM Loans,	ENTS	EXPENDITURES requ	iring appropriations		
PROGRAMS Elements		investments, advances and other	Fixed assets	Remuneration	Operating		
PROGRAM 3 Mission: Support for Individuals and Families		Administration					
 Administration Permanent(1) Use of prepaid expenses 	8 462 10		3	5 586	1 071 10		
2. Management Services Amortization of fixed assets Use of prepaid expenses	181 037		19	31 264	52 250		
 Collection Centre Permanent(2) Use of prepaid expenses 	8 500 17			7 513	937 17		
 Citizen Relations Use of prepaid expenses 	14 463		6	7 391	1 115		
 Administration of Employment Assistance Measures and Financial Assistance Measures Use of prepaid expenses 	249 700	1	29	111 895	20 992		
6. Policies, Strategic Analysis and Community Action	8 454			6 217	1 791		
TOTAL	470 644	1	56	169 866	78 184		
 Executive Power Act (CQLR, chapter E-18). Financial Administration Act (CQLR, chapter A-6 	.001).						
PROGRAM 4 Mission: Support for Individuals and Families		Status of Women					
 Conseil du statut de la femme Amortization of fixed assets 	4 098		37	2 669	981		
2. Secrétariat à la condition féminine	7 700			1 656	1 868		
TOTAL	11 798	-	37	4 325	2 848		

EXPENDED APPROPRIATIONS (cont'd)			=	UNEXPENDE	D APPROPRIATI	ONS (EXCESS)	EXPENDITURES NOT REQUIRING APPROPRIATIONS	
EXPENDITURES requiring appropriations (cont'd)				SUSPENSION OF RIGHT TO COMMIT	CARRY- OVERS	LAPSED (EXCESS)		
Doubtful accounts and other allowances	Transfer	Allocation to a special fund	Debt service					

The objective of this program is to administer employment assistance measures, the Commission des partenaires du marché du travail, financial assistance measures, the Quebec Parental Insurance Plan as well as the development of policies, income security and parental insurance. The purpose of this program is also to plan, administer, and coordinate human, financial, material, and information resources essential to program management. Moreover, it allows payments to the fund of the Administrative Tribunal of Québec in order to support causes related to the Department. This program also provides financing for planning activities and departmental coordination, and for public services. It contributes to the financing of the Comité consultatif de lutte contre la pauvreté et l'exclusion sociale.



The objective of this program is to promote equality and respect for the rights and status of women. Its objective is also to ensure the coordination and development of government policies and activities with respect to the equality between women and men.

		125	119	168	5
 3 441	 	97	91	548	
 3 441	 	221	209	717	5

AUTHORIZED APPROPRIATIONS, EXPENDITURES AND OTHER COSTS BY PROGRAM, ELEMENT AND SUPERCATEGORY (cont'd)

Fiscal year ended March 31, 2014

(in thousands of doll	ars)
-----------------------	------

· · · · · · · · · · · · · · · · · · ·	AUTHORIZED APPROPRIA - TIONS	EXPENDED APPROPRIATIONS				
		INVEST	MENTS	EXPENDITURES requi	ring appropriations	
PROGRAMS Elements		Loans, investments, advances and other	Fixed assets	Remuneration	Operating	
TOTAL FOR THE PORTFOLIO						
Voted Permanent Amortization of fixed assets Use of prepaid expenses	4 344 589 5 527	16	93	174 191	81 005 27	
TOTAL	4 350 116	16	93	174 191 ⁽¹⁾	81 032	

(1) Remuneration expenditure includes \$33 320K in wages for 346 senior public servants and management staff members.

SUMMARY OF EXPENDITURES BY SUPERCATEGORY		EXPENDITURES				
	REQUIRING APPROPRIA - TIONS	NOT REQUIRING APPROPRIA - TIONS	= TOTAL			
Remuneration	174 191		174 191			
Operating	81 032	2 240	83 272			
Doubtful accounts and other allowances	5 500		5 500			
Transfer	2 992 726		2 992 726			
Allocation to a special fund	1 085 361		1 085 361			
Debt service						
	4 338 811	2 240	4 341 051			

E>	EXPENDED APPROPRIATIONS (cont'd)			EXPENDED APPROPRIATIONS (cont'd) = UNEXPENDED APPROPRIATIONS (EXCESS)					EXPENDITURES NOT REQUIRING APPROPRIATIONS
EXPE	EXPENDITURES requiring appropriations (cont'd)			SUSPENSION OF RIGHT TO COMMIT	CARRY- OVERS	LAPSED (EXCESS)			
Doubtful accounts and other allowances	Transfer	Allocation to a special fund	Debt service						
5 500	2 992 726	1 085 361			271	209	10 717	118	
5 500	2 992 726	1 085 361			271	209	10 717	2 122 2 240	

CHANGE IN INITIAL APPROPRIATIONS BY PROGRAM

PROGRAMS	INI	TIAL APPROPRIATIONS		
	Voted and Permanent	Already voted		
		Carry-overs	Voted on over more than one year	
Program 1 - Employment Assistance Measures Voted Permanent	817 399			
	817 399		-	
Program 2 - Financial Assistance Measures Voted Permanent	2 672 910 5 500		279 000	
	2 678 410		279 000	
Program 3 - Administration Voted Permanent	466 102 10	14 386		
	466 112	14 386	-	
Program 4 - Status of Women Voted Permanent	11 577	221		
	11 577	221		
TOTAL FOR THE PORTFOLIO				
Voted Permanent	3 967 988 5 510	14 607	279 000	
	3 973 498	14 607	279 000	

SUP	PLEMENTARY APPROPRIA	TIONS	+,(-)	TRANSFERS AND JURISDICTION CHANGES	+	ADDITIONAL PERMANENT APPROPRIATIONS	=	AUTHORIZED APPROPRIATIONS
Associated with net voted appropriations	Associated with proceeds from sales	Allotted by rulings						
				33 735				851 134
				33 735				851 134
				59 129				3 011 040 5 500
				59 129				3 016 540
7 250				(17 121)		17_		470 617
7 250				(17 121)		17		470 644
								11 798
								11 798
7 250				75 744		17		4 344 589 5 527
7 250				75 744		17		4 350 116

TRANSFER EXPENDITURES BY BENEFICIARY AND CATEGORY

PROGRAMS	AUTHORIZED APPROPRIATIONS	TRANSFEF	REXPENDITURES
		Enterprises	Health and social services +institutions _+
Program 1 - Employment Assistance Measures			
Pacte pour l'emploi	10 000		
Total for Program 1	10 000		
Program 2 - Financial Assistance Measures			
Assistance to Individuals and Families	2 958 039	87	4
Community Action	3 748		
Cree Hunters and Trappers Income Security Board	26 057		
Social and Community Initiative Support Program	566		
Total for Program 2	2 988 410	87	4
Program 3 - Administration			
Other	875		
Total for Program 3	875		
Program 4 - Status of Women			
« À égalité pour décider » Program	1 000		
Consultation Tables on the Condition of Women	360		
Gender Equality	2 080		1
Other	140	10	
Total for Program 4	3 580	10	1
Total appropriations and expenditures	3 002 865	97	5

		TRAN	SFER EXPENDITURE	S (cont'd)		
School boards and educational establishments	+ Municipalities	Non-profit + organizations	+ Individuals	Government enterprises and + agencies	Total =2014	Total 2013
1	5	6 731 3 748	2 951 211	0.040	2 958 039 3 748	2 933 722 3 743
1	5	566 11 045	23 845	2 212	26 057 566 2 988 410	24 345 614 2 962 425
		450		425	875	525
		450		425	875	525
		1 000 360			1 000 360	1 000 360
1	1 136 2	820 85	28		1 957 125	1 425 155
1	1 138	2 264	28		3 441	2 940
2	1 143	13 759	2 975 084	2 637	2 992 726	2 940

TRANSFER EXPENDITURES BREAKDOWN BY EXPENDITURE CATEGORY

Fiscal year ended March 31, 2014 (in thousands of dollars)

	AUTHORIZED APPROPRIATIONS	TRANSFER EX	PENDITURES
		2014	2013
Remuneration	1 796	1 796	784
Operating	803	803	432
Capital	13	13	7
Support	3 000 254	2 990 115	2 964 666
TOTAL FOR THE PORTFOLIO	3 002 865	2 992 726	2 965 890

EXPENDITURES FOR ALLOCATION TO A SPECIAL FUND BREAKDOWN BY EXPENDITURE CATEGORY

	AUTHORIZED APPROPRIATIONS	EXPENDITURES FOR A SPECIA	
		2014	2013
Remuneration	154 649	154 649	179 249
Operating	55 203	55 203	61 976
Capital	10 926	10 926	10 154
Interest	835	835	892
Support	863 748	863 748	901 681
TOTAL FOR THE PORTFOLIO	1 085 361	1 085 361	1 153 952

REVENUE BY CATEGORY, SUBCATEGORY AND SUB-SUBCATEGORY

Fiscal year ended March 31, 2014 (in thousands of dollars)

	2014	2013
Miscellaneous revenue		
Sales of goods and services		
Recoveries from third parties	6 761	6 358
Miscellaneous	3_	
	6 764	6 358
Interest		
Interest - Loans	15 829	15 320
	15 829	15 320
Recoveries		
Prior years' expenditures	1 159	(2)
Prior years' subsidies	1 327	348
Scholarships	6 281	8 387
	8 767	8 733
Total miscellaneous revenue	31 360	30 412
Total own-source revenue	31 360	30 412
Total revenue	31 360	30 412

Note: This revenue excludes operations related to specified purpose accounts under the portfolio's responsibility (See Part A, Point 4).

APPROPRIATIONS, EXPENDITURES AND INVESTMENTS BY PROGRAM

(in thousands of donars)					
	AUTHORIZED			UNEXPENDED	
55005440	APPROPRIA-			APPROPRIA- TIONS	5/0500
PROGRAMS	TIONS	EXPENDITURES	INVESTMENTS	TIONS	EXCESS
PROGRAM 1					
Administration					
Voted	62 356	56 896	80	5 381	
Permanent	37	37	00	0.001	
Not requiring appropriations	01	14			
	62 393	56 947	80	5 381	
PROGRAM 2					
Organizations involved with Specialized Training Programs					
Voted	26 838	26 718		120	
Permanent					
Not requiring appropriations					
	26 838	26 718		120	
PROGRAM 3 Financial Assistance for Education					
Voted	691 080	584 289	75 094	31 697	
Permanent	27 916	27 916	75 094	51 097	
	27 910	27 910			
Not requiring appropriations					
	718 996	612 205	75 094	31 697	
PROGRAM 4					
Higher Education					
Voted	5 328 564	5 321 722		6 842	
Permanent	0 020 001	0.0211122		0012	
Not requiring appropriations					
	5 000 504	5 004 700		0.040	
	5 328 564	5 321 722		6 842	
PROGRAM 5					
Support for Science, Research and Innovation					
Voted	144 803	143 582		1 221	
Permanent	144 005	143 302		1 22 1	
Not requiring appropriations					
	144.002	142 502		1.001	
	144 803	143 582		1 221	
PROGRAM 6					
Research and Innovation Agencies					
Voted	174 435	174 097		338	
Permanent					
Not requiring appropriations					
	174 435	174 097		338	
PROGRAM 7					
Retirement Plans					
Voted					
Permanent	155 072	147 349		7 723	
Not requiring appropriations	·				
	155 072	147 349		7 723	
	6 611 101	6 482 620	75 174	53 322	-

APPROPRIATIONS, EXPENDITURES AND INVESTMENTS BY PROGRAM (cont'd)

PROGRAMS	AUTHORIZED APPROPRIA- TIONS	EXPENDITURES	INVESTMENTS	UNEXPENDED APPRO- PRIATIONS	EXCESS
TOTAL FOR THE PORTFOLIO					
Voted Permanent Not requiring appropriations	6 428 076 183 026 6 611 101	6 307 304 175 302 14 6 482 620	75 174 75 174	45 598 7 723 53 322	-
Expenditure Loans, investments, advances and other Fixed assets	6 505 945 104 105 1 051 6 611 101	6 482 620 6 482 620	75 095 79 75 174	23 339 29 011 972 53 322	

AUTHORIZED APPROPRIATIONS, EXPENDITURES AND OTHER COSTS BY PROGRAM, ELEMENT AND SUPERCATEGORY

Fiscal year ended March 31, 2014 (in thousands of dollars)

		AUTHORIZED APPROPRIA - TIONS	-	EXPENDED /	APPROPRIATIONS	
			INVESTME Loans, investments,	ENTS	EXPENDITURES requ	iiring appropriation
	OGRAMS ments		advances and other	Fixed assets	Remuneration	Operating
	OGRAM 1 sion: Education and Culture		Administration			
1.	Administration	10 235			6 826	1 434
	Permanent(1)	37				37
2.	Higher Education Administration	10 973			9 686	801
3.	Administration and Financial Assistance for Education	28 792		50	18 425	2 933
	Amortization of fixed assets					
4.	Administration of Research, Science and Technology	7 141			5 937	1 094
5.	Conseil supérieur de l'éducation	2 742		10	1 963	504
6.	Commission d'évaluation de l'enseignement collégial	2 474		20	1 841	435
	Amortization of fixed assets					
то	TAL	62 393		79	44 677	7 237
(1)	Executive Power Act (CQLR, chapter E-18).					

PROGRAM 2

Mission: Education and Culture

Organizations involved with Specialized Training Programs

1. Institut de tourisme et d'hôtellerie du Québec	25 838			
2. Institut national des mines	1 000			
TOTAL	26 838	-	-	

EXPI	ENDED APPROPF	RIATIONS (cont'd))	=	UNEXPENDE		RIATIO	NS (EXCESS)	EXPENDITURES NOT REQUIRING APPROPRIATIONS
EXPEND	ITURES requiring	appropriations (co	ont'd)		SUSPENSION OF RIGHT TO COMMIT	CAR OVE		LAPSED (EXCESS)	
Doubtful accounts and other allowances	Transfer	Allocation to a special fund	Debt service						

The objective of this program is to administer all programs of the Department and to support the action of the education networks by providing them with the services necessary to carry out their mandate. This program also ensures the operation of financial assistance for education as well as consulting and evaluation organizations within the education sector as well as administrative support for research, science and technology.

	1 586		390
	486		
	2 755		4 629
11			
	60	50	
	265		
	178		
3			
14	- 5 331	<u>-</u> <u>-</u> <u>50</u>	- 5 019

The objective of this program is to provide vocational, technical and university training activities in the hotel, restaurant and tourism fields. It also supports research and provides technical assistance and services in these fields. It also has as objective to realize coordination activities between the different participants of the mining sector, to estimate training needs and to increase diversification of training options in the mining sector.

25 738				100	
 980			 	20	
 26 718	-	-	 -	120	

AUTHORIZED APPROPRIATIONS, EXPENDITURES AND OTHER COSTS BY PROGRAM, ELEMENT AND SUPERCATEGORY (cont'd)

	AUTHORIZED APPROPRIA - TIONS		EXPENDED APPROPRIATIONS				
		INVEST	MENTS	EXPENDITURES r	equiring appropriations		
PROGRAMS Elements		Loans, investments, advances and other	Fixed assets	Remuneration	Operating		
PROGRAM 3 Mission: Education and Culture		Financial Assistar	nce for Education				
Scholarships Provided with Loans	518 983						
 Interest and Bank Repayments Permanent(1) 	153 554 27 916	75 094					
3. Other Scholarships	18 542						
TOTAL	718 996	75 094	-	-			
(1) Financial Administration Act (CQLR, chapter A-6.	.001).						
PROGRAM 4 Mission: Education and Culture		Higher Education					
1. CEGEPs	1 739 229						
2. Universities	2 859 817						
3. Private College Education	119 186						
4. Debt Service of CEGEPs	252 021						
5. Debt Service of Universities	350 170						
6. Support for Education Partners	1 553						
 Provision to provide, with the approval of the Conseil du trésor, any appropriation necessary for harmonization of the accounting method for fixed assets 	6 587						
TOTAL	5 328 564	-	-		-		
-							

EXPE	ENDED APPROPF	RIATIONS (cont'd))	=	UNEXPENDE	RIATIO	NS (EXCESS)	EXPENDITURES NOT REQUIRING APPROPRIATIONS
EXPEND	ITURES requiring	appropriations (co	ont'd)		SUSPENSION OF RIGHT TO COMMIT	RY- ERS	LAPSED (EXCESS)	
Doubtful accounts and other allowances	Transfer	Allocation to a special fund	Debt service					

This program promotes access to professional training at the secondary level and post-secondary full-time or part-time studies. It provides financial support to persons whose financial resources are judged insufficient.

	516 451			2 532	
4 727 27 916	44 572			29 161	
	18 538	 	 	4	
32 643	579 562	 	 	31 697	-

The objective of this program is to make teaching services available to college and university students, by providing financial resources to institutions that are necessary for their operation and development.

1 739 229				
2 834 817	25 000			
119 186				
252 021				
350 170				
1 298		50	205	
			6 587	
- 5 296 722	25 000	 50	 6 792	
5230722	23 000	 	 0102	

AUTHORIZED APPROPRIATIONS, EXPENDITURES AND OTHER COSTS BY PROGRAM, ELEMENT AND SUPERCATEGORY (cont'd)

	AUTHORIZED APPROPRIA - TIONS	EXPENDE	D APPROPRIATIONS	
PROGRAMS		INVESTMENTS Loans, investments, advances and Fixed	- <u></u>	equiring appropriations
Elements PROGRAM 5 Mission: Economy and Environment		other assets Support for Science, Research an		Operating
 Support for Science, Research and Innovation TOTAL 	<u> </u>			
PROGRAM 6 Mission: Economy and Environment		Research and Innovation Agencie		
 Québec Research Fund - Health 	75 444			
2. Québec Research Fund - Society and Culture	43 813			
 Québec Research Fund - Nature and Technology 	38 739			
4. Centre de recherche industrielle du Québec	15 833			
 Commission de l'éthique en science et en technologie 	607		371	137
TOTAL	174 435		371	137

EXPI	ENDED APPROPF	RIATIONS (cont'd))	=	UNEXPENDE	D APPROPRIA	TIONS (E)	XCESS)	EXPENDITURES NOT REQUIRING APPROPRIATIONS
EXPEND	ITURES requiring	appropriations (co	ont'd)		SUSPENSION OF RIGHT TO COMMIT	CARRY- OVERS		LAPSED (EXCESS)	
Doubtful accounts and other allowances	Transfer	Allocation to a special fund	Debt service						

The objective of this program is to stimulate and support research and innovation within a perspective of scientific development and sustainable development. More specifically, this program aims to intensify development of research and innovation as well as the transfer of the added value of research results while promoting concerted action and the mobilization of scientific actors and socio-economic stakeholders.

 143 582	 		 1 221	
 143 582	 	_	 1 221	

The objective of this program is to finance subsidy funds. Their mission is to promote and support the research funding, the training of researchers and the dissemination of knowledge. Moreover, it consists of budget allocations to the Centre de recherche industrielle du Québec, in order to support its specialized services concerning industrial research and innovation by businesses, and to the Commission de l'éthique en science et en technologie.

75 444					
43 813					
38 739					
45 500				0.40	
15 593				240	
		18	18	63	
	 	 		<u> </u>	
- 173 589	 -	 18	18	302	-

AUTHORIZED APPROPRIATIONS, EXPENDITURES AND OTHER COSTS BY PROGRAM, ELEMENT AND SUPERCATEGORY (cont'd)

		AUTHORIZED APPROPRIA - TIONS							
			-	EXPENDED APPROPRIATIONS					
			INVESTMEN	ITS	EXPENDITURES requi	ring appropriatio			
			Loans,		· · ·	0 11 1			
	OGRAMS	_	investments, advances and other	Fixed assets	Remuneration	Operating			
	OGRAM 7 ssion: Education and Culture		Retirement Plans						
1.	Government and Public Employees Retiremen Plan Permanent(1)	t 129 113							
2.	Pension Plan of Management Personnel								
	Permanent(2)	25 959							
	TAL	155 072	-	-	-	-			
ΤС		ployees Retirement Plar	n (CQLR, chapter R-10).						
TC (1) (2)	1 0	nt Personnel (CQLR, cha	apter R-12.1).						
(1) (2)		nt Personnel (CQLR, cha	apter R-12.1).						
(1) (2) TO	Act respecting the Pension Plan of Manageme	6 428 076	apter R-12.1). 75 095	79	45 048	7 337			
(1) (2) TO Vo	Act respecting the Pension Plan of Manageme TAL FOR THE PORTFOLIO ted rmanent		<u> </u>	79	45 048				
(1) (2) TO Vo Pe	Act respecting the Pension Plan of Manageme TAL FOR THE PORTFOLIO ted	6 428 076	<u> </u>	79	45 048 45 048 ⁽¹⁾	7 337 37			

SUMMARY OF EXPENDITURES BY SUPERCATEGORY	EXPENDITURES				
	REQUIRING APPROPRIA - TIONS	+	NOT REQUIRING APPROPRIA - TIONS	-	TOTAL
Remuneration	45 048				45 048
Operating	7 375		14		7 388
Doubtful accounts and other allowances	32 643				32 643
Transfer	6 372 540				6 372 540
Allocation to a special fund	25 000				25 000
Debt service					
	6 482 606	:	14	_	6 482 620

EXPENDED APPROPRIATIONS (cont'd)			=	UNEXPENDE		TIONS (EXCESS)	EXPENDITURES NOT REQUIRING APPROPRIATIONS
EXPEND	ITURES requiring appropriation	ns (cont'd)		SUSPENSION OF RIGHT TO COMMIT	CARRY- OVERS		
Doubtful accounts and other allowances	Allocatior a sper Transfer fu						

This program includes the government and public employees retirement plan and the pension plan of management personnel applicable to the staff of the networks.

	129 113						
	18 235					7 723	
	147 349					7 723	
4 727 27 916	6 225 191 147 349	25 000		118	18	45 463 7 723	
. <u></u>				<u> </u>			14
32 643	6 372 540	25 000	_	118	18	53 187	14

CHANGE IN INITIAL APPROPRIATIONS BY PROGRAM

PROGRAMS	INITIAL APPROPRIATIONS				
	Voted and Permanent	Already voted			
		Carry-overs	Voted on over more than one year		
Program 1 - Administration	00.470				
Voted Permanent	60 470 10	50			
Program 2 - Organizations involved with Specialized Training	60 480	50	-		
Voted	26 838				
Permanent	26 838		_		
Program 3 - Financial Assistance for Education					
Voted Permanent	748 021 6 000				
	754 021		_		
Program 4 - Higher Education Voted Permanent	5 179 977				
	5 179 977				
Program 5 - Support for Science, Research and Innovation Voted Permanent	137 563				
	137 563				
Program 6 - Research and Innovation Agencies Voted Permanent	165 327	18			
	165 327	18	-		
Program 7 - Retirement Plans Voted					
Permanent	152 043 152 043				
	102 043				
TOTAL FOR THE PORTFOLIO					
Voted Permanent	6 318 196 158 053	68			
	6 476 248	68	-		

Associated with net voted appropriations Associated with proceeds from sales Allotted by rulings N - - - 1836 28 62 - - - 1836 28 62 - - - 1836 28 62 - - - 1836 28 62 - - - 1836 28 62 - - - 1836 28 62 - - - - 28 62 - - - - 28 62 - - - - 28 62 - - - - 26 62 - - - - 21916 627 - - - 148 587 5 326 - - - - 5 326 - - - 7 240 -		SUPPLEMENTARY APPROPRIA	ATIONS	TRANSFERS AND JURISDICTION +,(-) CHANGES	ADDITIONAL PERMANENT + APPROPRIATIONS	AUTHORIZED = APPROPRIATIONS
$\begin{array}{c ccccccccccccccccccccccccccccccccccc$	Associated with net voted	Associated with proceeds from	Allotted by	T,(T)	·	
$\begin{array}{c ccccccccccccccccccccccccccccccccccc$						
$\begin{array}{c c c c c c c c c c c c c c c c c c c $				1 836	28	62 356 37
$\begin{array}{c ccccccccccccccccccccccccccccccccccc$				1 836		62 393
$\begin{array}{c ccccccccccccccccccccccccccccccccccc$						26 838
$\begin{array}{c ccccccccccccccccccccccccccccccccccc$						26 838
$ \begin{array}{c ccccccccccccccccccccccccccccccccccc$				(56 942)	21 916	691 080 27 916
$ \begin{array}{c ccccccccccccccccccccccccccccccccccc$			-	(56 942)		718 996
- - 7 240 144 - - 7 240 - 144 9 090 174				148 587		5 328 564
<u>-</u> <u>-</u> <u>7 240</u> <u>-</u> <u>144</u> 9 090 174				148 587		5 328 564
9 090 174				7 240		144 803
				7 240		144 803
<u> </u>				9 090		174 435
				9 090		174 435
						155 072
<u> </u>					3 029	155 072
				109 812	24 973	6 428 076 183 026
<u> </u>				109 812	24 973	6 611 101

TRANSFER EXPENDITURES BY BENEFICIARY AND CATEGORY

PROGRAMS	AUTHORIZED APPROPRIATIONS	TRANSFER	EXPENDITURES
			Health and social services
		Enterprises	+ institutions
Program 1 - Administration			
Other	5 020		
Total for Program 1	5 020	-	-
Program 2 - Organizations involved with Specialized Training Programs			
Institut de tourisme et d'hôtellerie du Québec	25 838		
Institut national des mines	1 000		
Total for Program 2	26 838		
Program 3 - Financial Assistance for Education			
Interest and Bank Repayments	45 146		
Scholarships Provided with Loans	518 983		
Other	18 542		
Total for Program 3	582 671		
rogram 4 - Higher Education			
Debt Service Debt Service for CEGEPs	218 383		
Debt Service for Universities	350 170		
Harmonization of the Accounting Method for Fixed Assets Operating	40 225		
CEGEPs	1 739 229		
Private College Education	119 186		
Universities Other	2 834 817 1 553		
Total for Program 4	5 303 564		
-			
Program 5 - Support for Science, Research and Innovation			
Catalyst projects: ecological airplane, electric bus, Ecolo ICT and other NovaScience	400 3 973	100	
Research Support Measures - Other	107 408	698	
Support for Innovation	181	141	
Support for the Promotion of Research Results	32 842	1 603	240
otal for Program 5	144 803	2 542	240
rogram 6 - Research and Innovation Agencies			
Centre de recherche industrielle du Québec	15 833		
Québec Research Fund - Health	75 444		28 563
Québec Research Fund - Nature and Technology	38 739		
Québec Research Fund - Society and Culture	43 813		
Total for Program 6	173 828		28 563
rogram 7 - Retirement Plans			
Government and Public Employees Retirement Plan	129 113		
Pension Plan of Management Personnel	25 959		
Total for Program 7	<u> </u>	2 542	
Total appropriations and expenditures	0 331 /3/	2 942	20 003

		TRAI	NSFER EXPENDITURE	S (cont'd)		
School boards				Government		
and educational		Non-profit		enterprises and	Total	Total
establishments	+ Municipalities	+ organizations	+ Individuals	+ agencies	= 2014	2013
330		473	37	4 179	5 019	4 799
330		473	37_	4 179	5 019	4 799
				25 738	25 738	24 536
				980	980	550
				26 718	26 718	25 086
			44 572		44 572	41 765
			516 451		516 451	464 347
			18 538		18 538	15 634
			579 562		579 562	521 747
217 720					217 720	209 968
350 170					350 170	345 291
34 301					34 301	12 326
1 735 879		3 350			1 739 229	1 720 245
119 186					119 186	110 620
2 834 817 238		1 061			2 834 817 1 298	2 619 321 1 846
5 292 311		4 411			5 296 722	5 019 617
150	50	400	400		400	0.070
158 48 360	50	3 296 57 317	180		3 785 106 375	3 370 107 312
40 000		40			181	4 755
2 416		28 583			32 842	51 982
50 934	50	89 636	180		143 582	167 420
				15 593	15 593	16 925
21 422			21 422	4 036	75 444	75 578
24 798			10 628	3 312	38 739	52 209
28 062			12 026	3 725	43 813	47 915
74 283			44 077	26 666	173 589	192 626
129 113					129 113	127 959
18 235					18 235	15 980
147 349 5 565 207		-			<u> </u>	143 939 6 075 233
5 565 207	50	94 520	623 855	57 563	6 372 540	6 075 233

TRANSFER EXPENDITURES BREAKDOWN BY EXPENDITURE CATEGORY

Fiscal year ended March 31, 2014 (in thousands of dollars)

	AUTHORIZED APPROPRIATIONS	TRANSFER EXPENDITURES	
		2014	2013
Remuneration	4 071 423	4 059 022	3 821 952
Operating	809 597	809 597	805 619
Capital	490 800	490 800	412 294
Interest	215 716	209 459	224 609
Support	804 261	803 661	810 759
TOTAL FOR THE PORTFOLIO	6 391 797	6 372 540	6 075 233

EXPENDITURES FOR ALLOCATION TO A SPECIAL FUND BREAKDOWN BY EXPENDITURE CATEGORY

	AUTHORIZED APPROPRIATIONS	EXPENDITURES FOR ALLOCATION TO A SPECIAL FUND		
		2014	2013	
Support	25 000	25 000	20 000	
TOTAL FOR THE PORTFOLIO	25 000	25 000	20 000	

REVENUE BY CATEGORY, SUBCATEGORY AND SUB-SUBCATEGORY

	2	014	2013
Duties and permits			
Other			
Case studies		93	261
Total duties and permits		93	261
Miscellaneous revenue			
Fines and forfeitures			
Miscellaneous		3	
		3	-
Recoveries			
Prior years' expenditures		87	51
Prior years' subsidies	1	620	4 271
	1	707	4 322
Total miscellaneous revenue	1	710	4 322
Total own-source revenue	1	803	4 582
Total revenue	1	803	4 582

APPROPRIATIONS, EXPENDITURES AND INVESTMENTS BY PROGRAM

Fiscal year ended March 31, 2014 (in thousands of dollars)

AUTHORIZED APPROPRIA- TIONS	EXPENDITURES	INVESTMENTS	UNEXPENDED APPROPRIA- TIONS	EXCESS
67 422	46 762	2 046	18 615	
10	10			
	7 196			
67 432	53 967	2 046	18 615	
2 417 388	2 402 760		14 628	
271	202		69	
2 417 659	2 402 962		14 697	
2 495 004	2 456 020	2.046	22.244	_
	APPROPRIA- TIONS 67 422 10 67 432 2 417 388 271	APPROPRIA- TIONS EXPENDITURES 67 422 46 762 10 10 7 196 53 967 67 432 53 967 2 417 388 2 402 760 271 202 2 417 659 2 402 962	APPROPRIA- TIONS EXPENDITURES INVESTMENTS 67 422 46 762 2 046 10 10 10 7 196 2 2 046 67 432 53 967 2 046 2 417 388 2 402 760 202 2 417 659 2 402 962 -	APPROPRIA- TIONS EXPENDITURES INVESTMENTS APPROPRIA- TIONS 67 422 46 762 2 046 18 615 10 10 10 10 67 432 53 967 2 046 18 615 2 417 388 2 402 760 14 628 69 2 417 659 2 402 962 - 14 697

TOTAL FOR THE PORTFOLIO

Voted	2 484 810	2 449 522	2 046	33 243	
Permanent	281	212		69	
Not requiring appropriations		7 196			
	2 485 091	2 456 929	2 046	33 311	-

Expenditure	2 468 283	2 456 929		18 549		
Experiature		2 400 929				
Loans, investments, advances and other	1 852			1 852		
Fixed assets	14 956		2 046	12 910		
	2 485 091	2 456 929	2 046	33 311	-	

AUTHORIZED APPROPRIATIONS, EXPENDITURES AND OTHER COSTS BY PROGRAM, ELEMENT AND SUPERCATEGORY

	AUTHORIZED APPROPRIA - TIONS	EXPENDED APPROPRIATIONS			
		INVEST	MENTS	EXPENDITURES re	quiring appropriations
PROGRAMS Elements		Loans, investments, advances and other	Fixed assets	Remuneration	Operating
PROGRAM 1 Mission: Support for Individuals and Families		Planning, Resear	ch and Administrat	tion	
 Planning, Research and Administration Permanent(1) Permanent(2) Amortization of fixed assets 	67 422 10		2 046	29 318	14 860 10
TOTAL(1) Executive Power Act (CQLR, chapter E-18).(2) Financial Administration Act (CQLR, chapter A-6)	<u>67 432</u> 5.001).		2 046	29 318	14 870
PROGRAM 2 Mission: Support for Individuals and Families		Assistance Meas	ures for Families		
1. Management of Family Services	22 200				2 126
2. Financial Support for Childcare Centres and Other Childcare Services	2 233 427				
Permanent(1)	100				
 Childcare Centre Infrastructure Funding Subsidy 	30 004				
4. Pension Plan for Employees Working in Childcare Services	80 216				
5. Child Assistance	32 084				
Permanent(1)	171				
6. Community Organizations	19 457				
TOTAL	2 417 659	-	-	-	2 126

EXPENDED APPROPRIATIONS (cont'd)			=	UNEXPENDE	D APPROPRIATIO	DNS (EXCESS)	EXPENDITURES NOT REQUIRING APPROPRIATIONS
EXPENDITURES requiring appropriations (cont'd)			SUSPENSION OF RIGHT TO COMMIT	CARRY- OVERS	LAPSED (EXCESS)		
Doubtful accounts and other allowances	Allocati a sp Transfer	ion to becial fund Debt service					

The objective of this program is to ensure research, as well as elaboration and evaluation of policies promoting the development and well-being of families and children, in concerted action with government departments and agencies. This program also allows for planning, directing and coordinating administrative activities essential to the Department's program management.

2 584		1 212	1 390	16 013	
<u> </u>	 -	1 212	1 390	16 013	7 196 7 196

The objective of this program is to promote access to quality educational childcare. It also has as objective the financing of infrastructure for childcare centres as well as the pension plan for employees working in childcare services. Moreover, this program provides financing for the overall missions of community organizations working with families as well as financing for services offered by community stop-over centres. It also supports municipalities and regional county municipalities that wish to implement municipal family policies. Finally it finances the administration of the Child Assistance program through a refundable income tax credit.

	17 173			58	57	2 786	
	2 222 860					10 567	
31						69	
	30 002					3	
	80 216						
171	30 927					1 157	
	19 457			 			
202	2 400 634	-	-	 58	57	14 582	

AUTHORIZED APPROPRIATIONS, EXPENDITURES AND OTHER COSTS BY PROGRAM, ELEMENT AND SUPERCATEGORY (cont'd)

Fiscal year ended March 31, 2014

(in thousands	of dollars)	
---------------	-------------	--

	AUTHORIZED APPROPRIA - TIONS						
			EXPENDED A	PPROPRIATIONS			
		INVES	TMENTS	EXPENDITURES requ	uiring appropriations		
PROGRAMS Elements		Loans, investments, advances and other	Fixed assets	Remuneration	Operating		
TOTAL FOR THE PORTFOLIO							
Voted Permanent Amortization of fixed assets	2 484 810 281		2 046	29 318	16 986 10		
TOTAL	2 485 091		2 046	29 318 ⁽¹⁾	16 996		

(1) Remuneration expenditure includes \$3 175K in wages for 28 senior public servants and management staff members.

SUMMARY OF EXPENDITURES BY SUPERCATEGORY	EXPENDITURES				
	REQUIRING APPROPRIA - TIONS	+	NOT REQUIRING APPROPRIA - TIONS	_	TOTAL
Remuneration	29 318				29 318
Operating	16 996		7 196		24 192
Doubtful accounts and other allowances	202				202
Transfer	2 403 218				2 403 218
Allocation to a special fund					
Debt service					
	2 449 734		7 196		2 456 929

EXPENDED APPROPRIATIONS (cont'd)			=	UNEXPENDED APPROPRIATIONS (EXCESS)			EXPENDITURES NOT REQUIRING APPROPRIATIONS	
EXPEN	NDITURES requirin	g appropriations (co	ont'd)		SUSPENSION OF RIGHT TO COMMIT	CARRY- OVERS	LAPSED (EXCESS)	
Doubtful accounts and other allowances	Transfer	Allocation to a special fund	Debt service					
202	2 403 218				1 270	1 447	30 526 69	7 196
202	2 403 218	_			1 270	1 447	30 595	7 196

CHANGE IN INITIAL APPROPRIATIONS BY PROGRAM

PROGRAMS	INITIAL APPROPRIATIONS					
	Voted and Permanent	Already v	oted			
		Carry-overs	Voted on over more than one year			
Program 1 - Planning, Research and Administration						
Voted Permanent	66 315 10	1 212				
	66 325	1 212	-			
Program 2 - Assistance Measures for Families						
- Voted Permanent	2 217 330 100	58	200 000			
	2 217 430	58	200 000			
TOTAL FOR THE PORTFOLIO						
Voted	2 283 645	1 270	200 000			
Permanent	110					
	2 283 755	1 270	200 000			

	SUPPLEMENTARY APPROPRI	ATIONS	+,(-)	TRANSFERS AND JURISDICTION CHANGES	+	ADDITIONAL PERMANENT APPROPRIATIONS	=	AUTHORIZED APPROPRIATIONS
Associated with net voted appropriations		Allotted by rulings						
				(105)				67 422 10
				(105)				67 432
						171 171		2 417 388 271 2 417 659
				(105)		171		2 484 810 281
_				(105)		171		2 485 091

TRANSFER EXPENDITURES BY BENEFICIARY AND CATEGORY

PROGRAMS	AUTHORIZED APPROPRIATIONS	TRANSFER EXPENDITURES			
		Enterprises +	Health and social services + institutions +		
Program 1 - Planning, Research and Administration	-	<u> </u>			
Equality Action Plan: Work-Family Reconciliation	3 285	26			
Other	885	2			
Total for Program 1	4 170	28			
Program 2 - Assistance Measures for Families					
Administration of Child Assistance by the Régie des rentes du Québec	31 984				
Annual Subsidy for Day Care Centres	451 013	448 010			
Childcare Centre Infrastructure Funding Subsidy	30 004				
Development and Investment Subsidies	2 500				
Family Allowance and Allowance for Handicapped Children	100				
Family-oriented Community Organizations	19 457				
Improvement in Childcare Quality	2 910	176			
Other Measures for Home Day Care Providers	9 727	4			
Pension Plan for Employees Working in Childcare Services	80 216				
Stop-over Centres	3 850				
Subsidies for Childcare Centres	1 111 916	159			
Subsidies for Home Childcare	666 998				
Other	2 784				
Total for Program 2	2 413 458	448 349			
Total appropriations and expenditures	2 417 629	448 377			

		TRAI	NSFE	REXPENDITURE	S (co	ont'd)		
School boards and educational establishments	+ <u>Municipalities</u>	Non-profit + organizations	+_	Individuals	+_	Government enterprises and agencies	=	Total 2013
203	251	1 610				40	2 129	1 681
53	11	283	_		_	105	454	512
255	262	1 893	_	-	-	145	2 584	2 193
						30 910	30 910	31 632
							448 010	438 310
		30 002					30 002	26 658
		1 324					1 324	800
				17			17	34
		19 457					19 457	19 423
		2 341					2 517	2 476
		2 497		6 565			9 067	2 899
		80 216					80 216	57 175
		3 848					3 848	3 839
		1 108 335					1 108 495	1 084 855
		665 032					665 032	645 191
	1 543	197			_		1 740	1 851
	1 543	1 913 250	. <u> </u>	6 582	-	30 910	2 400 634	2 315 144
255	1 805	1 915 143		6 582	_	31 055	2 403 218	2 317 337

FAMILLE

TRANSFER EXPENDITURES BREAKDOWN BY EXPENDITURE CATEGORY

	AUTHORIZED APPROPRIATIONS	TRANSFER EXI	PENDITURES
		2014	2013
Operating	32 090	31 015	31 902
Capital	22 566	21 400	17 983
Interest	9 918	9 917	9 455
Support	2 353 054	2 340 885	2 257 996
TOTAL FOR THE PORTFOLIO	2 417 629	2 403 218	2 317 337

REVENUE BY CATEGORY, SUBCATEGORY AND SUB-SUBCATEGORY

Fiscal year ended March 31, 2014 (in thousands of dollars)

(,		
	2014	2013
Income and property taxes		
Contributions dedicated to health services		
Employer contributions - Health Services Funds	6 539 774	6 377 612
Personal contributions - Health Services Funds	240 125	219 232
Total income and property taxes	6 779 900	6 596 844
Duties and permits		
Other		
Upholstering	1 654	1 367
Fashion design Visa - Tax credit	135	124
Miscellaneous	35	38
	1 824	1 529
Total dutias and normita	1 824	1 529
Total duties and permits		1020
Miscellaneous revenue		
Sales of goods and services		
Loan guarantees - Government corporations	206 176	200 580
Government-guaranteed fees	25 288	15 470
Miscellaneous	2	
	231 466	216 051
Interest		
Bank accounts	281	240
Loans	240	189
Dividends	27 807 (1)	6 677
	28 328	7 106
Fines and forfeitures		
Legal deposits	2 311	1 216
Proceeds from crime	3 920	3 480
	6 230	4 697
Recoveries		
Prior years' expenditures	26 511	26 755
Prior years' subsidies	221_	1 103
	26 733	27 859
Total miscellaneous revenue	292 756	255 711

(1) The increase is due primarily to the dividend received from the Société québécoise des infrastructures following a gain on disposal of the northern portion of Îlot Voyageur (Ref.: Order in Council 305-2014).

REVENUE BY CATEGORY, SUBCATEGORY AND SUB-SUBCATEGORY (cont'd)

Fiscal year ended March 31, 2014

(in thousands of dollars)

	2014	2013
Dividend revenue from Government enterprises(2)		
Hydro-Québec	2 207 000 ⁽³⁾	645 000
Loto-Québec	1 055 314 ⁽⁴⁾	1 194 457
Société des alcools du Québec	1 003 042	1 030 446
Total dividend revenue from Government enterprises	4 265 356	2 869 903
Total own-source revenue	11 339 836	9 723 987
Federal government transfers		
Equalization	7 833 036 ^(A)	7 391 127
Protection payment	(5)	362 127
Health transfers	5 289 540 ^(B)	4 791 546
Transfers for post-secondary education and other social programs	1 533 956 ^(C)	1 486 212
Compensation for QST-GST harmonization	1 037 000 ⁽⁶⁾	733 000
Other programs	(478 383) ^(D)	(336 373)
Total federal government transfers	15 215 149	14 427 639
Total revenue	26 554 984	24 151 626

Note: This revenue excludes operations related to specified purpose accounts under the portfolio's responsibility (See Part A, Point 4).

- (5) The decrease is due to the fact that no protection payment was attributed to Québec in 2013-2014.
- (6) The increase is due to the allocation to revenues established in the 2012-2013 and 2013-2014 budget plans.

⁽²⁾ For the purposes of the Government's consolidated financial statements, the Government's share in the results of its enterprises is \$5 430 517K in 2013-2014 (\$3 232 175K in 2012-2013). The breakdown is shown in Appendix 8 of the Government's consolidated financial statements.

⁽³⁾ This variation is due notably to the result of activities that were discontinued in 2012 (negative by \$1 876 000K) due to the accounting treatment of the definitive closure of the Gentilly-2 nuclear generating station. Furthermore, net electricity exports were up from the previous fiscal year.

⁽⁴⁾ The decrease is due primarily to a decline in sales in all sectors, but especially in the casino sector, whose slowdown is due to various factors, such as keen competition from the Montréal and Lac Leamy casinos.

REVENUE BY CATEGORY, SUBCATEGORY AND SUB-SUBCATEGORY (cont'd)

Fiscal year ended March 31, 2014 (in thousands of dollars)

<u> </u>			
		2014	2013
A)	Equalization		
	2013-2014	7 833 036	
	2013-2014 2012-2013	7 833 036	7 391 127
	2012 2010		
		7 833 036	7 391 127
B)	Health transfers		
	Total fees		
	2013-2014	10 454 020	
	2012-2013	183 309	9 787 790
	2011-2012	111 779	26 460
	2010-2011	59 413	30 243
		10 808 521	9 844 494
	Tax transfers	(2.005.504)	
	2013-2014 2012-2013	(3 225 564) (117 606)	(3 020 974)
	2011-2012	(57 763)	(24 829)
	2010-2011	(21 776)	(22 525)
		(3 422 709)	(3 068 328)
	Special abatements		
	(13.5 personal income tax points)	(0.000.000)	
	2013-2014	(2 080 923)	(1 007 541)
	2012-2013 2011-2012	(55 690) (16 468)	(1 997 541) (28 280)
	2011-2012	(10 408) (1 192)	(14 757)
	2009-2010	(1102)	(1 772)
		(2 154 273)	(2 042 350)
		50.004	57 700
	Waiting time reduction transfer fund	58 001	57 730
		5 289 540	4 791 546
C)	Transfers for post-secondary education and other social programs		
	Total fees		
	2013-2014	2 834 015	0 700 6 / 0
	2012-2013 2011-2012	20 303	2 738 612 (638)
	2011-2012 2010-2011		(030)
	2009-2010		
	Special abatements	2 854 318	2 737 974
	(13.5 personal income tax points)	(4.075.405)	
	2013-2014 2012-2013	(1 275 405)	(1 224 200)
	2012-2013 2011-2012	(34 133) (10 093)	(1 224 299) (17 332)
	2011-2012 2010-2011	(10 093) (731)	(17 332) (9 045)
	2009-2010	(· - · /	(1 086)
		(1 320 362)	(1 251 762)
		1 533 956	1 486 212
			1 100 212

(7) The increase is due notably to the rise in Québec's share in health transfer funding after a positive revision of its population from the 2011 Census.

REVENUE BY CATEGORY, SUBCATEGORY AND SUB-SUBCATEGORY (cont'd)

Fiscal year ended March 31, 2014 (in thousands of dollars)

		2014	2013
D)	Other programs		
	Fiscal transfer youth allowances (tax abatement reimbursement) (3 personal income tax points)	(767 263)	(727 946)
	Canada Student Loans program	294 162 ⁽⁸⁾) 238 308
	Share in special tax on preferred share dividends	54 736	59 380
	Others	(60 019)	93 885
		(478 383)	(336 373)

(8) The increase is due primarily to an increase in the compensatory payments received in 2013-2014 for the 2012-2013 loan year and the forecast growth rate in the compensatory amount contained in the Canada Student Loans Program's most recent actuarial report.

APPROPRIATIONS, EXPENDITURES AND INVESTMENTS BY PROGRAM

(In thousands of dollars)					
	AUTHORIZED			UNEXPENDED	
	APPROPRIA-			APPROPRIA-	
PROGRAMS	TIONS	EXPENDITURES	INVESTMENTS	TIONS	EXCESS
PROGRAM 1					
Department Administration					
•	76 681	70 154	660	3 865	
Voted		72 154	662	3 805	
Permanent	19	19			
Not requiring appropriations		1 762			
	76 700	73 935	662	3 865	
PROGRAM 2					
Budget and Taxation Policies, Economic Analysis and Administration of Government Financial and Accounting Activities	3				
Voted	E2 401	45 200	07	9 001	
	53 421	45 322	97	8 001	
Permanent	6 343	5 708		635	
Not requiring appropriations		176			
	59 763	51 206	97	8 636	
PROGRAM 3					
Debt Service					
Voted	8 544	8 544			
Permanent	8 626 343	8 439 891		186 453	
Not requiring appropriations		(18 335)			
	8 634 887	8 430 099	-	186 453	-
	·	·			
PROGRAM 4					
Technical and Financial Support for Economic					
Development					
Voted	179 430	171 907		7 523	
Permanent					
Not requiring appropriations		(247)			
	179 430	171 660		7 523	
PROGRAM 5					
Economic Development Fund Interventions					
Voted	229 180	221 106		8 074	
Permanent	172	172		0074	
	172	172			
Not requiring appropriations					
	229 352	221 277		8 074	
PROGRAM 6					
Promotion and Development of Tourism					
Voted	135 927	135 927			
Permanent	10	10			
Not requiring appropriations					
	135 937	135 937		_	_
	9 316 068	9 084 114	759	214 550	-

APPROPRIATIONS, EXPENDITURES AND INVESTMENTS BY PROGRAM (cont'd)

PROGRAMS	AUTHORIZED APPROPRIA- TIONS	EXPENDITURES	INVESTMENTS	UNEXPENDED APPRO- PRIATIONS	EXCESS
TOTAL FOR THE PORTFOLIO					
Voted Permanent Not requiring appropriations	683 182 8 632 886 9 316 068	654 960 8 445 799 (16 644) 9 084 114	759	27 463 187 087 214 550	-
Expenditure Loans, investments, advances and other Fixed assets	9 314 224 140 1 704 9 316 068	9 084 114	759	213 465 140 945 214 550	

AUTHORIZED APPROPRIATIONS, EXPENDITURES AND OTHER COSTS BY PROGRAM, ELEMENT AND SUPERCATEGORY

Fiscal year ended March 31, 2014 (in thousands of dollars)

(in thousands of dollars)					
	AUTHORIZED APPROPRIA - TIONS				
	1000		EXPENDED F	APPROPRIATIONS	
		INVESTME	NTC		ring appropriatio
PROGRAMS Elements		Loans, investments, advances and other	Fixed assets	EXPENDITURES requ	Operating
PROGRAM 1 Mission: Administration and Justice		Department Adminis	tration		
 Administration and Management Services Permanent(1) Amortization of fixed assets 	63 801 19		662	24 356	23 103 19
2. Institut de la statistique du Québec	12 880				
TOTAL 1) Executive Power Act (CQLR, chapter E-18).	76 700		662	24 356	23 122
PROGRAM 2 Mission: Administration and Justice		Budget and Taxation Administration of Go Accounting Activities	vernment Finan		
 Budget and Taxation Policies, Analysis of Economic Policies and Financial Institutions 	19 622			14 147	1 405
 Financing, Debt Management and Financial Operations 	6 467		95	5 832	67
. Bank Service Fees					
Permanent(1)	6 343				5 708
 Comptroller of Finance and Government Accounting 	14 262		2	13 375	273
Amortization of fixed assets					
. Financial and Taxation Affairs and Institutional Research	10 224				7 489
 Provision to increase, with the approval of the Conseil du trésor, any appropriation for revenue initiatives 	2 846				
	2 846		97	33 354	14 942

EXPI	ENDED APPROF	PRIATIONS (cont'd)	=	UNEXPENDE	D APPROPRIATIO	ONS (EXCESS)	EXPENDITURES NOT REQUIRING APPROPRIATIONS
EXPEND	ITURES requiring	g appropriations (co	ont'd)		SUSPENSION OF RIGHT TO COMMIT	CARRY- OVERS	LAPSED (EXCESS)	
Doubtful accounts and other allowances	Transfer	Allocation to a special fund	Debt service					

The objective of this program is to assure the administration of the Department and central services concerning planning, coordination, public affairs and management support. It is also to provide statistical information on the situation of Québec and to assure the financing of infrastructures.

	11 815			3 865			
							1 762
	12 880		<u> </u>				
-	24 695	-	-	3 865	-	-	1 762

The objective of this program is to assure the administration of the financial and accounting activities of the Government, the development of orientations concerning taxation and budgetary matters and the preparation of economic analyses.

			1 257	1 291	1 523	
					473	
					635	
					611	
2 425	310					176
					2 846	
 2 425	310	-	1 257	1 291	6 088	176

AUTHORIZED APPROPRIATIONS, EXPENDITURES AND OTHER COSTS BY PROGRAM, ELEMENT AND SUPERCATEGORY (cont'd)

Fiscal year ended March 31, 2014 (in thousands of dollars)

		AUTHORIZED APPROPRIA - TIONS		EXPENDED A	APPROPRIATIONS	
			INVESTME	ENTS	EXPENDITURES req	uiring appropriations
	DGRAMS nents		Loans, investments, advances and other	Fixed assets	Remuneration	Operating
	DGRAM 3 sion: Debt Service		Debt Service			
1.	Direct Debt Service					
1.	Direct Debt Service Permanent(1)	5 331 000				
1.		5 331 000				
	Permanent(1)	5 331 000 3 295 343				
	Permanent(1) Interest on the Retirement Plans Account					
2.	Permanent(1) Interest on the Retirement Plans Account Permanent(2)	3 295 343				

(1) Financial Administration Act (CQLR, chapter A-6.001).

(2) Permanent appropriations refer to the following acts: Act respecting the Civil Service Superannuation Plan (CQLR, chapter R-12), Act respecting the Pension Plan of Certain Teachers (CQLR, chapter R-9.1), Act respecting the Teachers Pension Plan (CQLR, chapter R-11), Act respecting The Government and Public Employees Retirement Plan (CQLR, chapter R-10), Act respecting the conditions of employment and the pension plan of the Members of the National Assembly (CQLR, chapter C-52.1), Act respecting the Pension Plan of Peace Officers in Correctional Services (CQLR, chapter R-9.2), Courts of Justice Act (CQLR, chapter T-16), Police Act (CQLR, chapter P-13.1) and Act respecting the Pension Plan of Management Personnel (CQLR, chapter P-12.1).

(3) Debt service is reduced by revenue of \$376 292K, including \$277 561K from the Sinking Fund relating to Government Borrowings.

(4) Debt service is reduced by revenue of \$2 030 638K, including \$1 988 589K from the Retirement Plans Sinking Fund (RPSF).

(5) Debt service is reduced by revenue of \$15 958K from the Survivors' Pension Plan Fund.

(6) Debt service is reduced by revenue of \$50 305K from the Accumulated Sick Leave Fund.

EXPENDED APPROPRIATIONS (cont'd)				=	UNEXPENDE	D APPROPRIATI	ONS (EXCESS)	EXPENDITURES NOT REQUIRING APPROPRIATIONS
EXPENDITURES requiring appropriations (cont'd)				SUSPENSION OF RIGHT TO COMMIT	CARRY- OVERS	LAPSED (EXCESS)		
Doubtful accounts and other allowances	Transfer	Allocation to a special fund	Debt service					

The objective of this program is to fund the payment of interest on the direct debt, interest expenses on the retirement plans account, on obligation relating to accumulated sick leave and on the surviving spouses' pension plan.

		5 144 547 (3)			186 453	
		3 295 343 (4)				
		8 544 (5)				
 						(18 335) (6)
 	-	8 448 434	-	-	186 453	(18 335)

AUTHORIZED APPROPRIATIONS, EXPENDITURES AND OTHER COSTS BY PROGRAM, ELEMENT AND SUPERCATEGORY (cont'd)

(
		AUTHORIZED APPROPRIA - TIONS	_ EXPENDED APPROPRIATIONS					
			INVESTM	ENTS	EXPENDITURES re	quiring appropriations		
	OGRAMS ments		Loans, investments, advances and other	Fixed assets	Remuneration	Operating		
PROGRAM 4 Technical and Financial Support for Economic Mission: Economy and Environment Development								
1.	Economic Policy Development and Entrepreneurial Assistance	26 443			5 080	1 046		
2.	Development of Strategic Industrial Sectors	44 449			5 171	735		
3.	Development of Businesses and Regional Affairs	102 297			14 783	2 135		
	Downward changes in provisions							
4.	Development of Major Economic Projects and Government Corporations	6 141			3 764	885		
5.	Provision to increase, with the approval of the Conseil du trésor, any appropriation for the carrying out of regional and local economic development projects	100						
то	TAL	179 430		-	28 798	4 800		

EXPENDED APPROPRIATIONS (cont'd)			=	UNEXPENDE	ROPRIATIC	NS (EXCESS)	EXPENDITURES NOT REQUIRING APPROPRIATIONS	
EXPENDITURES requiring appropriations (cont'd)				SUSPENSION OF RIGHT TO COMMIT	CARRY- OVERS	LAPSED (EXCESS)		
Doubtful accounts and other allowances	Transfer	Allocation to a special fund	Debt service					

The objective of this program is to stimulate and support economic and regional development as well as strategic industrial sectors within a perspective of job creation, economic prosperity and sustainable development. More specifically, this program procures financing that encourages business development and competitiveness, renewal of entrepreneurial foundations in order to support diversification and regional consolidation by Québec businesses. Moreover, it promotes concerted action and the mobilization of economic actors.

	3 614	1	1 128			15 574	
	1 075	3				37 464	
	527	22	62			84 768	
(247)							
	259	671	60			503	
	100						
(247)	5 575	698	1 249	-	-	138 309	-

AUTHORIZED APPROPRIATIONS, EXPENDITURES AND OTHER COSTS BY PROGRAM, ELEMENT AND SUPERCATEGORY (cont'd)

		AUTHORIZED APPROPRIA - TIONS _ EXPENDED APPROPRIATIONS					
			INVEST	[MENTS	EXPENDITURES	requiring appropriations	
PROGRAMS Elements			Loans, investments, advances and other	Fixed assets	Remuneration	Operating	
PROGRAM 5 Mission: Economy a	and Environment		Economic Develo	opment Fund Interve	entions		
1. Government M	flandates and Other Programs	195 080					
Permanent(1)		172					
2. ESSOR Progra	am	34 000					
Conseil du trés	crease, with the approval of the sor, any appropriation associated mentation of economic nterventions	100					
TOTAL		229 352	-				
(1) Civil Protectior	n Act (CQLR, chapter S-2.3).						
PROGRAM 6 Mission: Economy :	and Environment		Promotion and D	Development of Tour	ism		
 Tourisme Qué Permanent(1) 		65 368 10					
2. Société du Ce	ntre des congrès de Québec	13 120					
 Société du Pal 	lais des congrès de Montréal	38 341					
 Régie des inst 	tallations olympiques	19 098					
TOTAL		135 937					

EXPENDED APPROPRIATIONS (cont'd)			=	UNEXPENDE		FIONS	S (EXCESS)	EXPENDITURES NOT REQUIRING APPROPRIATIONS	
EXPENDITURES requiring appropriations (cont'd)				SUSPENSION OF RIGHT TO COMMIT	CARRY- OVERS		LAPSED (EXCESS)		
Doubtful accounts and other allowances	All Transfer	location to a special fund	Debt service						

This program is allocated to administration and disbursement of any financial assistance provided by a program created or designated by the Government as well as financial assistance granted by the Economic Development Fund in the execution of a mandate given to it by the Government. The Fund was instituted within the Department and is managed by Investissement Québec.

122 626	65 630		6 824	
171	1			
7 791	25 059	1 150		
			100	
130 588	- 90 690	- 1 150	- 6 924	-

The objective of this program is to encourage the growth of Québec's tourism industry by orienting and coordinating government and private tourism initiatives, by stimulating and supporting the development of tourism products, by assuring the promotion of Québec, as well as by developing and operating public facilities which are tourist attractions.

		65 368 10					
	13 120						
	38 341						
	19 098						
-	70 559	65 378	-	-	-	-	

AUTHORIZED APPROPRIATIONS, EXPENDITURES AND OTHER COSTS BY PROGRAM, ELEMENT AND SUPERCATEGORY (cont'd)

Fiscal year ended March 31, 2014

(in thousand	s of c	ollars)
--------------	--------	--------	---

	AUTHORIZED APPROPRIA - TIONS		EXPENDED /	APPROPRIATIONS	
		INVEST	TMENTS	EXPENDITURES rec	uiring appropriations
PROGRAMS Elements		Loans, investments, advances and other	Fixed assets	Remuneration	Operating
TOTAL FOR THE PORTFOLIO					
Voted	683 182		759	86 507	37 137
Permanent Amortization of fixed assets Revenue posted against debt service Downward changes in provisions	8 632 886				5 727
TOTAL	9 316 068	-	759	86 507 (1)	42 864

(1) Remuneration expenditure includes \$16 166K in wages for 134 senior public servants and management staff members.

SUMMARY OF EXPENDITURES BY SUPERCATEGORY	EXPENDITURES					
	REQUIRING APPROPRIA - TIONS	NOT REQUIRING APPROPRIA - TIONS				
Remuneration	86 507		86 507			
Operating	42 864	1 937	44 801			
Doubtful accounts and other allowances	130 588	(247)	130 341			
Transfer	235 988		235 988			
Allocation to a special fund	156 377		156 377			
Debt service	8 448 434	(18 335)	8 430 099			
	9 100 759	(16 644)	9 084 114			

EXF	PENDED APPROF	PRIATIONS (cont'd)	1	=	UNEXPENDED) APPROPRIATIO	NS (EXCESS)	EXPENDITURES NOT REQUIRING APPROPRIATIONS
EXPEN	DITURES requiring	g appropriations (co	ont'd)		SUSPENSION OF RIGHT TO COMMIT	CARRY- OVERS	LAPSED (EXCESS)	
Doubtful accounts and other allowances	Transfer	Allocation to a special fund	Debt service					
130 417 171	235 988	156 367 11	8 544 8 439 891		7 521	1 988	17 953 187 087	1 937 (18 335) (247)
130 588	235 988	156 377	8 448 434		7 521	1 988	205 041	(16 644)

CHANGE IN INITIAL APPROPRIATIONS BY PROGRAM

PROGRAMS	INIT	TAL APPROPRIATIONS	
	Voted and Permanent	Already v	oted
		Carry-overs	Voted on over more than one year
Program 1 - Department Administration			
Voted	78 460	822	
Permanent	19		
	78 479	822	
Program 2 - Budget and Taxation Policies, Economic Analysis and Administration of Government Financial and Accounting Activities			
Voted Permanent	93 107 6 343	1 257	
Permanent	<u> </u>	4 957	
	99 450	1 257	
Program 3 - Debt Service			
Voted Permanent	3 000 8 618 000		
Permanent			
Program 4 - Technical and Financial Support for Economic Development	8 621 000		
Voted Permanent	178 880	324	
	178 880	324	
Program 5 - Economic Development Fund Interventions Voted Permanent	229 680		
	229 680	-	-
Program 6 - Promotion and Development of Tourism			
Voted	130 127		
Permanent	10		
	130 137		-
TOTAL FOR THE PORTFOLIO			
Voted	713 254	2 403	
Permanent	8 624 372		
	9 337 625	2 403	

	SUPPLEMENTARY APPROPRIA	TIONS	+,(-) TRANSFERS AND JURISDICTION CHANGES	ADDITIONAL PERMANENT + APPROPRIATIONS	AUTHORIZED = APPROPRIATIONS
Associated with net voted appropriations	Associated with proceeds from	Allotted by rulings			
			(2 601)		76 681
					19
			(2 601)		76 700
			(40 944)		53 421 6 343
	·		(40 944)		<u> </u>
			(40 344)		
			5 544	8 343	8 544 8 626 343
			5 544	8 343	8 634 887
					0 004 007
			226		179 430
-			226		179 430
			(500)	172	229 180 172
			(500)	172	229 352
			5 800		135 927 10
_			5 800		135 937
			(32 475)	8 515	683 182 8 632 886
	- <u> </u>		(32 475)	8 515	9 316 068
	·		(02 470)		

TRANSFER EXPENDITURES BY BENEFICIARY AND CATEGORY

PROGRAMS	AUTHORIZED APPROPRIATIONS	TRANSFER E	EXPENDITURES
		Enterprises	Health and social services + institutions +
Program 1 - Department Administration			
Institut de la statistique du Québec Other	12 880 11 971	59	
Total for Program 1	24 851	59	
Program 2 - Budget and Taxation Policies, Economic Analysis and Administration of Government Financial and Accounting Activities			
Counter Unreported Work and Tax Evasion Other	1 009 2 425		
Total for Program 2	3 434		
Program 4 - Technical and Financial Support for Economic Development			
Catalyst projects: ecological airplane, electric bus, Ecolo ICT and other Support for Adjustment and Retention of Strategic Businesses and for Territories in Difficulty	33 088 4 825	3 942	
Support for Development of Strategic Sectors and Niches of Excellence	15 555	901	76
Support for Entrepreneurship	19 751	39	
Support for Innovation	12 500	12 492	
Support for Local Development Centres	55 235	9 390	
Other	3 716	287	
Total for Program 4	144 671	27 051	76
Program 5 - Economic Development Fund Interventions			
Other			
Total for Program 5			
Program 6 - Promotion and Development of Tourism			
Régie des installations olympiques	19 098		
Société du Centre des congrès de Québec	13 120		
Société du Palais des congrès de Montréal	38 341		
Total for Program 6	70 559		
Total appropriations and expenditures	243 514	27 110	76

		nt'd)	S (cor	XPENDITURE	SFER E	TRAN		
Tc 20	Total 2014	Government enterprises and agencies =	+	Individuals	+	Non-profit organizations	Municipalities +	School boards and educational establishments +
13 5	12 880	12 880						
1 5	11 815	10 754				977	13	12
15 1	24 695	23 634		-		977	13	12
2 2	2 425					1 675		750
2 2	2 425	<u> </u>	_			1 675		750
30 7	32 136					32 136		
5 (4 410					32 130 468		
15 3	15 243					13 812		454
15 4	15 205	10				15 120	29	7
10 8 44 1	12 492 55 235					45 845		
7 1	3 589					3 074	227	
128 7	138 309	10	_			110 454	257	461
17								
17			_	-		_	_	
47 -	10.000	10.000						
17 1 13 5	19 098 13 120	19 098 13 120						
38 9	38 341	38 341						
69 6	70 559	70 559	_			-	-	-
217 4	235 988	94 202		-		113 106	270	1 223

TRANSFER EXPENDITURES BREAKDOWN BY EXPENDITURE CATEGORY

Fiscal year ended March 31, 2014 (in thousands of dollars)

	AUTHORIZED APPROPRIATIONS	TRANSFER EX	PENDITURES
		2014	2013
Remuneration	39 630	39 630	37 828
Operating	14 188	14 188	54 491
Capital	14 563	14 563	14 206
Interest	15 057	15 057	14 466
Support	160 076	152 550	96 504
TOTAL FOR THE PORTFOLIO	243 514	235 988	217 495

EXPENDITURES FOR ALLOCATION TO A SPECIAL FUND BREAKDOWN BY EXPENDITURE CATEGORY

	AUTHORIZED APPROPRIATIONS	ALLOCATION TO . FUND	
		2014	2013
Remuneration	14 035	14 035	14 543
Operating	9 591	9 591	9 297
Capital	2 343	2 343	3 393
Interest	425	425	2 429
Support	131 265	129 982	65 155
TOTAL FOR THE PORTFOLIO	157 660	156 377	94 817

REVENUE BY CATEGORY, SUBCATEGORY AND SUB-SUBCATEGORY

Fiscal year ended March 31, 2014 (in thousands of dollars)

Other 3 243 3 369 Sponsorship application - Foreign nationals 3 243 3 369 Immigration Consultant 1 24 228 Certificate of selection - Foreign nationals 39 190 10 29 076 Certificate of acceptance - Workers 2 651 2 730 Certificate of acceptance - Students 40 637 Total duties and permits 50 983 40 637 Miscellaneous revenue 50 983 40 637 Sales of goods and services 2 123 2 414 Miscellaneous 5 6 Prior years' expenditures 169 102 Prior years' expenditures 169 102 Prior years' expenditures 36 50 43 462 Total own-source revenue 53 650 43 462 Total own-source revenue 53 650 43 462 Prior years' subsidies 369 303 Total own-source revenue 53 650 43 462 Federal government transfers 319 967 28 4501 Total federal government transfers 319 967 28 4501		2014	2013
Sponsorship application - Foreign nationals 3 243 3 369 Employer's request regarding employment 1 642 1 689 Immigration Consultant 1 24 2 288 Certificate of selection - Foreign nationals 3 9 10 10 2 20 76 Certificate of acceptance - Workers 2 651 2 730 Certificate of acceptance - Students 4 132 3 545 50.983 40.637 Total duties and permits 50.983 40.637 Miscellaneous revenue 50.983 40.637 Sales of goods and services 2 123 2 414 Comparative assessment of studies conducted outside Québec 2 123 2 414 Miscellaneous 5 6 2 128 2 420 2 420 Recoveries 169 102 Prior years' expenditures 169 102 Prior years' subsidies 3 650 43 462 Total miscellaneous revenue 2 3 667 2 825 Total miscellaneous revenue 53 650 43 462 Federal government transfers 319 967 2 Other programs 319 967	Duties and permits		
Employer's request regarding employment 1 642 1 689 Immigration Consultant 124 228 Certificate of selection - Foreign nationals 39 190 10 29 076 Certificate of acceptance - Workers 2 651 2 730 Certificate of acceptance - Students 4 132 3 545 50 983 40 637 Total duties and permits 50 983 40 637 Miscellaneous revenue 5 6 Sales of goods and services 2 123 2 414 Miscellaneous 5 6 Prior years' subsidies 169 102 Prior years' subsidies 369 303 538 4065 2 123 Cotal miscellaneous revenue 2 667 2 825 Total own-source revenue 2 867 2 825 Total miscellaneous revenue 2 867 2 825 Total own-source revenue 53 860 43 462 Federal government transfers 319 967 24 501 Total federal government transfers 319 967 28 4 501	Other		
Immigration Consultant 124 228 Certificate of selection - Foreign nationals 39 190 ⁽¹⁾ 29 076 Certificate of acceptance - Workers 2 651 2 730 Certificate of acceptance - Students 4 132 3 545 50 983 40 637 Total duties and permits 50 983 40 637 Miscellaneous revenue 5 6 2 123 2 414 Miscellaneous 5 6 2 123 2 414 Miscellaneous 5 6 2 123 2 414 Miscellaneous 5 6 2 123 2 420 Prior years' expenditures 169 102 Prior years' subsidies 369 303 5 5 667 2 825 Total own-source revenue 53 650 43 462 Federal government transfers 319 967 28 4 501 Total federal government transfers 319 967 28 4 501	Sponsorship application - Foreign nationals	3 243	3 369
Certificate of selection - Foreign nationals 39 190 (1) 29 076 Certificate of acceptance - Workers 2 651 2 730 Certificate of acceptance - Students 4 132 3 545 50 983 40 637 Total duties and permits 50 983 40 637 Miscellaneous revenue 5 6 Sales of goods and services 2 123 2 414 Miscellaneous 5 6 Quertificate of sevenue 5 6 Recoveries 2 128 2 420 Prior years' expenditures 169 102 Sales of goods and services 2 667 2 825 Comparative assessment of studies conducted outside Québec 2 167 2 825 Prior years' expenditures 169 102 Sales of goods and services 369 303 Cotal miscellaneous revenue 2 667 2 825 Total own-source revenue 53 650 43 462 Federal government transfers 319 967 22 Other programs 319 967 24 84 501 Integration of immigrants 319 967 28 4 501 </td <td>Employer's request regarding employment</td> <td>1 642</td> <td>1 689</td>	Employer's request regarding employment	1 642	1 689
Certificate of acceptance - Workers 2 651 2 730 Certificate of acceptance - Students 4 132 3 545 50 983 40 637 Total duties and permits 50 983 40 637 Miscellaneous revenue 50 983 40 637 Sales of goods and services 2 123 2 414 Miscellaneous 5 6 Comparative assesment of studies conducted outside Québec 2 123 2 414 Miscellaneous 5 6 Prior years' expenditures 169 102 Prior years' subsidies 369 303 538 4055 2825 Total miscellaneous revenue 2 667 2 825 Total own-source revenue 53 650 43 462 Federal government transfers 319 967 284 501 Total federal government transfers 319 967 284 501 Total federal government transfers 319 967 284 501 Total federal government transfers 319 967 284 501		124	228
Certificate of acceptance - Students 4 132 3 545 50 983 40 637 Total duties and permits 50 983 40 637 Miscellaneous revenue 50 983 40 637 Sales of goods and services 2 123 2 414 Comparative assessment of studies conducted outside Québec 2 123 2 414 Miscellaneous 5 6 Prior years' expenditures 169 102 Prior years' subsidies 369 303 538 405 40 637 Total miscellaneous revenue 2 667 2 825 Total miscellaneous revenue 53 650 43 462 Federal government transfers 319 967 284 501 Total federal government transfers 319 967 284 501 Comparation 319 967 284 501 Total federal government transfers 319 967 284 501	Certificate of selection - Foreign nationals	39 190 ⁽¹⁾	29 076
Total duties and permits 50.983 40.637 Miscellaneous revenue 50.983 40.637 Sales of goods and services 2.123 2.414 Miscellaneous 5 6 Comparative assessment of studies conducted outside Québec 2.128 2.420 Recoveries 169 102 Prior years' subsidies 369 303 538 405 538 Total miscellaneous revenue 2.667 2.825 Total own-source revenue 53.650 43.462 Federal government transfers 319.967 (2) Other programs 319.967 (2) 2.84.501 Total federal government transfers 319.967 2.84.501 2.84.501	Certificate of acceptance - Workers	2 651	2 730
Total duties and permits 50 983 40 637 Miscellaneous revenue Sales of goods and services 2 123 2 414 Miscellaneous 2 123 2 414 Miscellaneous	Certificate of acceptance - Students	4 132	3 545
Miscellaneous revenue Sales of goods and services Comparative assesment of studies conducted outside Québec 2 123 2 414 Miscellaneous 2 123 2 414 Miscellaneous 2 123 2 414 Miscellaneous 2 128 2 420 2 128 2 128 2 128 2 128 2 12 2 12 2 12		50 983	40 637
Sales of goods and services Comparative assesment of studies conducted outside Québec 2 123 2 414 Miscellaneous 2 128 2 420 2 128 2 420 2 128 2 420 2 12 2 128 2 420 2 12 2 12 2 12 2 12 2 12 2 12 2 12 2	Total duties and permits	50 983	40 637
Comparative assessment of studies conducted outside Québec 2 123 2 414 Miscellaneous 5 6 2 128 2 420 Recoveries 169 102 Prior years' expenditures 169 102 Prior years' subsidies 369 303 538 405 538 405 538 405 538 405 538 405 538 405 538 405 538 405 538 405 538 405 538 405 538 405 538 405 538 405 538 405 538 405 70tal own-source revenue 53 650 43 462 Federal government transfers 319 967 28 4 501 Other programs 319 967 28 4 501 101 51 60 319 967 28 4 501 201 201 201 201	Miscellaneous revenue		
Miscellaneous 5 6 2128 2128 2420 Recoveries 169 102 Prior years' expenditures 169 102 Prior years' subsidies 369 303 538 405 538 405 538 405 538 405 538 405 538 405 538 405 538 405 538 405 538 405 538 405 538 405 538 405 538 405 538 405 538 405 538 405 538 405 538 405 538 43462 Federal government transfers 319.967 Other programs 319.967 Integration of immigrants 319.967 284.501 319.967 284.501 319.967	Sales of goods and services		
Recoveries 169 102 Prior years' expenditures 169 102 Prior years' subsidies 369 303 538 405 Total miscellaneous revenue 2 667 2 825 Total own-source revenue 53 650 43 462 Federal government transfers 319 967 (2) 284 501 Total federal government transfers 319 967 284 501 284 501	Comparative assesment of studies conducted outside Québec	2 123	2 414
Recoveries Prior years' expenditures Prior years' subsidies Prior years' subsidies S38	Miscellaneous	5	6
Prior years' expenditures 169 102 Prior years' subsidies 369 303 538 405 Total miscellaneous revenue 2 667 2 825 Total own-source revenue 53 650 43 462 Federal government transfers 319 967 (2) 284 501 Total federal government transfers 319 967 284 501 284 501		2 128	2 420
Prior years' subsidies 369 303	Recoveries		
Total miscellaneous revenue 538 405 Total miscellaneous revenue 2 667 2 825 Total own-source revenue 53 650 43 462 Federal government transfers 53 650 43 462 Other programs Integration of immigrants 319 967 (2) 284 501 Total federal government transfers 319 967 284 501 284 501	Prior years' expenditures	169	102
Total miscellaneous revenue 2 667 2 825 Total own-source revenue 53 650 43 462 Federal government transfers 0ther programs 119 967 284 501 Total federal government transfers 319 967 284 501 284 501	Prior years' subsidies		303
Total own-source revenue 53 650 43 462 Federal government transfers 0ther programs 319 967 284 501 Total federal government transfers 319 967 284 501			405
Federal government transfers Other programs Integration of immigrants 319 967 Total federal government transfers 319 967 284 501	Total miscellaneous revenue	2 667	2 825
Federal government transfers Other programs Integration of immigrants 319 967 Total federal government transfers 319 967 284 501	Total own-source revenue	53 650	43 462
Other programs Integration of immigrants 319 967 ⁽²⁾ 284 501 Total federal government transfers 319 967 284 501			
Integration of immigrants 319 967 ⁽²⁾ 284 501 Total federal government transfers 319 967			
Total federal government transfers 319 967 284 501	Other programs Integration of immigrants	319 967 ⁽²⁾	284 501
		319 967	284 501
Total revenue 373 617 327 963			
	Total revenue	373 617	327 963

Note: This revenue excludes operations related to specified purpose accounts under the portfolio's responsibility (See Part A, Point 4).

(1) The increase is due primarily to an increase in applications for selection certificates by foreign nationals in the "skilled worker" category.

The increase is due to a 12.5% indexation of federal government transfer payments under the Canada-Québec Accord Relating to the Immigration and Temporary Admission of Aliens.

APPROPRIATIONS, EXPENDITURES AND INVESTMENTS BY PROGRAM

Fiscal year ended March 31, 2014 (in thousands of dollars)

PROGRAMS	AUTHORIZED APPROPRIA- TIONS	EXPENDITURES	INVESTMENTS	UNEXPENDED APPROPRIA- TIONS	EXCESS
PROGRAM 1					
Immigration, Integration and Cultural Communities					
Voted	184 258	162 242	4 890	17 126	
Permanent	11	11			
Not requiring appropriations		2 789			
	184 268	165 042	4 890	17 126	
PROGRAM 2					
Charter of the French Language					
Voted	29 416	25 925	58	3 433	
Permanent					
Not requiring appropriations		185			
	29 416	26 109	58	3 433	
	213 684	191 151	4 948	20 559	-

TOTAL FOR THE PORTFOLIO

Voted Permanent	213 673 11	188 166 11	4 948	20 559	
Not requiring appropriations		2 974			
	213 684	191 151	4 948	20 559	-

Expenditure	197 594	191 151		9 417	
Loans, investments, advances and other	4 086		14	4 072	
Fixed assets	12 004		4 934	7 070	
	213 684	191 151	4 948	20 559	-

AUTHORIZED APPROPRIATIONS, EXPENDITURES AND OTHER COSTS BY PROGRAM, ELEMENT AND SUPERCATEGORY

		AUTHORIZED APPROPRIA - TIONS	EXPENDED APPROPRIATIONS				
PROGRAMS Elements			INVESTMEI Loans, investments, advances and other	Fixed assets	EXPENDITURES requ	iring appropriati Operating	
	GRAM 1 on: Education and Culture		Immigration, Integrat	ion and Cultura	I Communities		
1. lı	mmigration	31 814	4		20 233	10 388	
2. F	Francization	68 957			31 961	20 696	
	ntegration, Regionalization and Intercultural Relations	42 857		2	11 860	5 688	
	Management, Information and Centralized Services	40 629	10	4 874	14 662	7 976	
F	Permanent(1) Permanent(2) Amortization of fixed assets	10 1				10	
C	Provision to increase, with the approval of the Conseil du trésor, any appropriation for arrying on activities supporting the integration and francization of immigrants						
τοτα	AL.	184 268	14	4 876	78 717	44 758	
	Executive Power Act (CQLR, chapter E-18). Financial Administration Act (CQLR, chapter A-6.	001).					
	GRAM 2 on: Education and Culture		Charter of the French	n Language			
	anguage Policy Coordination	2 439			921	233	
	Dffice québécois de la langue française Amortization of fixed assets	24 688		58	16 493	4 065	
	Conseil supérieur de la langue française Amortization of fixed assets	1 712			816	416	
C	Provision to increase, with the approval of the Conseil du trésor, any appropriation to Indertake activities to promote the French	576					
	anguage						

EXPENDED APPROPRIATIONS (cont'd)			=	UNEXPENDE	D APPROPRIAT	TIONS (EXCESS)	EXPENDITURES NOT REQUIRING APPROPRIATIONS	
EXPENDITURES requiring appropriations (cont'd)				SUSPENSION OF RIGHT TO COMMIT	CARRY- OVERS			
Doubtful accounts and other allowances	Transfer	Allocation to a special fund	Debt service					

The objective of this program is to recruit and select immigrants and ensure their linguistic, social and economic integration. In addition, it seeks to promote a society open to pluralism and intercultural reconciliation.

		1 189			
	1 090	300		14 910	
	1 535	225		23 546	
	44.005	450	4 000	004	
	11 005	453	1 328	321	
					1
2 789					
2 789	13 631	2 167	1 328	 38 777	

This program ensures the dissemination, development, quality, respect and promotion of French in all sectors of activity and the coordination and development of policies and government activities related to language issues.

2	395	42	179		670	
179	1 135	644			2 294	
4	141	41	282		17	
	576					
185	2 247	726	460	 	2 981	

AUTHORIZED APPROPRIATIONS, EXPENDITURES AND OTHER COSTS BY PROGRAM, ELEMENT AND SUPERCATEGORY (cont'd)

Fiscal year ended March 31, 2014

	AUTHORIZED APPROPRIA - TIONS		EXPENDED A	APPROPRIATIONS			
		INVESTMENTS		EXPENDITURES require	ring appropriations		
PROGRAMS Elements		Loans, investments, advances and other	Fixed assets	Remuneration	Operating		
TOTAL FOR THE PORTFOLIO							
Voted Permanent Amortization of fixed assets	213 673 11	14	4 934	96 947	49 462 10		
TOTAL	213 684	14	4 934	96 947 ⁽¹⁾	49 471		

(1) Remuneration expenditure includes \$7 543K in wages for 69 senior public servants and management staff members.

SUMMARY OF EXPENDITURES BY SUPERCATEGORY	EXPENDITURES					
	REQUIRING APPROPRIA - TIONS	NOT REQUIRING APPROPRIA - TIONS	= TOTAL			
Remuneration	96 947		96 947			
Operating	49 471	2 974	52 445			
Doubtful accounts and other allowances	1		1			
Transfer	41 757		41 757			
Allocation to a special fund						
Debt service						
	188 177	2 974	191 151			

EX	EXPENDED APPROPRIATIONS (cont'd)			=	UNEXPENDED	APPROPRIATIO	NS (EXCESS)	EXPENDITURES NOT REQUIRING APPROPRIATIONS
EXPEN	EXPENDITURES requiring appropriations (cont'd)				SUSPENSION OF RIGHT TO COMMIT	CARRY- OVERS	LAPSED (EXCESS)	
Doubtful accounts and other allowances	Transfer	Allocation to a special fund	Debt service					
1	41 757				1 788	2 893	15 878	0.074
1	41 757				1 788	2 893	15 878	2 974 2 974

CHANGE IN INITIAL APPROPRIATIONS BY PROGRAM

PROGRAMS	INIT	IAL APPROPRIATIONS		
	Voted and Permanent	Already voted		
		Carry-overs	Voted on over more than one year	
Program 1 - Immigration, Integration and Cultural Communities				
Voted	311 671	1 328		
Permanent	10			
	311 681	1 328		
Program 2 - Charter of the French Language				
Voted	28 956	460		
Permanent				
	28 956	460		
TOTAL FOR THE PORTFOLIO				
Voted	340 627	1 788		
Permanent	10			
	340 636	1 788	_	

Associated with net voted appropriations	SUPPLEMENTARY APPROPRIA Associated with proceeds from sales	TIONS Allotted by rulings	+,(-)	TRANSFERS AND JURISDICTION CHANGES	+	ADDITIONAL PERMANENT APPROPRIATIONS	=	AUTHORIZED APPROPRIATIONS
45 492 45 492				(174 233) (174 233)		1 1		184 258 11 184 268
								29 416 29 416
45 492 45 492				(174 233) (174 233)		1 1		213 673 11 213 684

TRANSFER EXPENDITURES BY BENEFICIARY AND CATEGORY

PROGRAMS	AUTHORIZED APPROPRIATIONS	TRANSFER	EXPENDITURES
		Enterprises	Health and social services + institutions +
Program 1 - Immigration, Integration and Cultural Communities			
Access to Professional Orders Program	952		
Financial Assistance Program for the Linguistic Integration of Immigrants	16 000		
Mission Support Program	1 355		
Mobilisation-Diversity Program	6 871		
Successful Integration Program	15 904		
Other	330	1	
Total for Program 1	41 412	11	
Program 2 - Charter of the French Language			
Réussir ensemble en français	2 600	495	
Spread and Promotion of the French Language	1 170	1	
Other	334		
Total for Program 2	4 104	496	
Total appropriations and expenditures	45 516	497	

			nt'd)	S (co	SFER EXPENDITURES	TRAN		
Tota 201	Total 2014	and	Government enterprises and agencies	+	+ Individuals	Non-profit organizations	Municipalities +	School boards and educational establishments +
99	952					952		
16 12	14 910				14 860	50		
1 34	1 355					1 355		
6 44	6 871					2 416	4 454	
12 81	14 369				1 810	12 559		
32	321			-		320		
38 04	38 777			-	16 670	17 652	4 454	
2 21	1 887					1 392		
1 04	1 077				50	981	24	21
1	17			-	17			
3 26	2 981		_	-	67	2 373	24	21
41 31	41 757	-	-		16 736	20 024	4 479	21

TRANSFER EXPENDITURES BREAKDOWN BY EXPENDITURE CATEGORY

	AUTHORIZED APPROPRIATIONS	TRANSFER EX	PENDITURES
		2014	2013
Support	45 516	41 757	41 310
TOTAL FOR THE PORTFOLIO	45 516	41 757	41 310

JUSTICE

REVENUE BY CATEGORY, SUBCATEGORY AND SUB-SUBCATEGORY

	2014	2013
Duties and permits		
Other		
Travelling salesmen	302	321
Health spa	120	107
Travel agents	638	682
Travel counsellors	317	271
Exemption certificate	76	47
Miscellaneous	44	35
	1 497	1 463
Total duties and permits	1 497	1 463
Miscellaneous revenue		
Sales of goods and services		
Forms and documents	547	606
Examination fees	59	70
Recoveries from third parties	134	138
Judicial documents	35 519	34 451
Legal transactions	36 774	35 451
Miscellaneous	15	22
	73 049	70 738
Fines and forfeitures		
Offences under the Highway Safety Code	58 666	58 178
Offences under the Criminal Code	16 831	13 023
Offences under miscellaneous legislation	28 432	27 876
Assistance for victims of criminal acts	20 470	18 128
Miscellaneous	2	1
	124 402	117 206
Recoveries		
Prior years' expenditures	395	859
Prior years' subsidies	1 634	
Surplus - Special funds and agencies	515	769
	2 544	1 628
Total miscellaneous revenue	199 995	189 572
Total own-source revenue	201 491	191 035
		.0.500

REVENUE BY CATEGORY, SUBCATEGORY AND SUB-SUBCATEGORY (cont'd)

Fiscal year ended March 31, 2014 (in thousands of dollars)

	2014	2013
Federal government transfers		
Other programs		
Legal aid	26 183	24 158
Legal counsel to Native people	530	493
Information on sentences	64	54
Registration of divorce suits	34	35
Québec family law measures	42	342
Total federal government transfers	26 853	25 082
Total revenue	228 345	216 117

Note: This revenue excludes operations related to specified purpose accounts under the portfolio's responsibility (See Part A, Point 4).

APPROPRIATIONS, EXPENDITURES AND INVESTMENTS BY PROGRAM

	AUTHORIZED APPROPRIA-			UNEXPENDED APPROPRIA-	
PROGRAMS	TIONS	EXPENDITURES	INVESTMENTS	TIONS	EXCESS
PROGRAM 1					
Judicial Activity					
Voted	31 226	30 479	432	316	
Permanent	80 000	79 852		148	
Not requiring appropriations					
	111 226	110 331	432	463	
PROGRAM 2					
Administration of Justice					
Voted	290 007	279 144	7 749	3 113	
Permanent	13 952	13 304		649	
Not requiring appropriations		12 819			
	303 959	305 267	7 749	3 762	-
PROGRAM 3					
Administrative Justice					
Voted	13 046	13 043		3	
Permanent					
Not requiring appropriations					
	13 046	13 043		3	
PROGRAM 4					
Justice Accessibility					
Voted	163 378	163 378			
Permanent					
Not requiring appropriations					
	163 378	163 378		_	_
PROGRAM 5					
Agencies Reporting to the Minister					
Voted	25 245	24 222	211	811	
Permanent					
Not requiring appropriations		329			
	25 245	24 551	211	811	
PROGRAM 6					
Criminal and Penal Prosecutions					
Voted	123 472	122 038	1 434		
Permanent	120 472	122 030	1 434		
Not requiring appropriations		1 145			
	123 472	123 183	1 434		
PROGRAM 7					
Compensation and Recognition					
Voted Permanent	110 007	110 007			
Permanent Not requiring appropriations	113 897	113 897			
	440.007	440.007			
	113 897	113 897			
	854 223	853 650	9 826	5 040	-

APPROPRIATIONS, EXPENDITURES AND INVESTMENTS BY PROGRAM (cont'd)

PROGRAMS	AUTHORIZED APPROPRIA- TIONS	EXPENDITURES	INVESTMENTS	UNEXPENDED APPRO- PRIATIONS	EXCESS
TOTAL FOR THE PORTFOLIO					
Voted Permanent	646 373 207 849	632 304 207 053	9 826	4 243 796	
Not requiring appropriations	854 223	14 293 853 650	9 826	5 040	-
Expenditure	840 904	853 650		1 546	
Loans, investments, advances and other Fixed assets	2 226 11 093		11 9 815	2 215 1 278	
	854 223	853 650	9 826	5 040	-

AUTHORIZED APPROPRIATIONS, EXPENDITURES AND OTHER COSTS BY PROGRAM, ELEMENT AND SUPERCATEGORY

Fiscal year ended March 31, 2014 (in thousands of dollars)

	AUTHORIZED APPROPRIA - TIONS		EXPENDED	APPROPRIATIONS	
		INVEST	MENTS	EXPENDITURES req	uiring appropriation
PROGRAMS Elements	_	Loans, investments, advances and other	Fixed assets	Remuneration	Operating
PROGRAM 1 Mission: Administration and Justice		Judicial Activity			
1. Magistrature Permanent(1)	3 292 77 405		305	2 324 73 901	369 3 504
2. Judiciary Ethics and Advanced Courses for Judges					
Permanent(1)	2 253			396	1 709
3. Support for Magistrature	27 934		127	26 088	1 697
 Committee on Judges' Remuneration Permanent(1) 	343				343
TOTAL	111 226	-	432	102 709	7 622
(1) Courts of Justice Act (CQLR, chapter T-16).					
PROGRAM 2 Mission: Administration and Justice		Administration of	Justice		
1. Administrative Support for Judicial Activity	157 750	11	1 052	59 671	95 809
2. Legal and Legislative Affairs	43 403			41 039	2 359
 Management, Planning and Organizational Services 	76 995		6 364	37 512	18 548
Permanent(1) Permanent(2) Permanent(3) Amortization of fixed assets	16 5 785 8 152			5 136	16
 Processing of Violations and Collection of Fines 	11 859		322	8 670	2 867
TOTAL	303 959	11	7 738	152 028	119 599
 Executive Power Act (CQLR, chapter E-18). Courts of Justice Act (CQLR, chapter T-16). 					

(2) Courts of Justice Act (CQLR, chapter T-16).

(3) Financial Administration Act (CQLR, chapter A-6.001).

EXPENDED APPROPRIATIONS (cont'd)					UNEXPENDE	ED /	APPROPRIATIO	NS (EXCESS)	EXPENDITURES NOT REQUIRING APPROPRIATIONS
EXPENDITURES requiring appropriations (cont'd)					SUSPENSION OF RIGHT TO COMMIT		CARRY- OVERS	LAPSED (EXCESS)	
Doubtful accounts and other allowances	Transfer	Allocation to a special fund	Debt service						

The objective of this program is to allow the courts of various jurisdictions to exercise judiciary authority and jurisdictional functions associated with it, i.e. to grant judgment or promote resolution of litigation through judicial mediation. It includes activities associated with the rules of ethics that apply to the Bench, further training of judges, and necessary administrative support. The program also includes the committee responsible for evaluating the compensation, the retirement plan, and other employee benefits of judges of the Court of Québec, judges of the municipal courts, and presiding justices of the peace as well as formulating recommendations to the Government.

				295	
				148	
				21	
 	 	-	-	463	

The objective of this program is to provide administrative support necessary for the operation of the courts of justice and for the publication of rights, to provide legal, legislative and regulatory support for all government activities.

	1 186			20	
				5	
	979	10 505	550	2 538	
				649	
8 152					12 819
8 152	2 164	10 505	 550	 3 212	12 819

AUTHORIZED APPROPRIATIONS, EXPENDITURES AND OTHER COSTS BY PROGRAM, ELEMENT AND SUPERCATEGORY (cont'd)

(In thousands of dollars)								
	AUTHORIZED APPROPRIA - TIONS		EXPENDED APPROPRIATIONS					
		INVEST	MENTS	EXPENDITURES rea	quiring appropriation			
PROGRAMS Elements		Loans, investments, advances and other	Fixed assets	Remuneration	Operating			
PROGRAM 3 Mission: Administration and Justice		Administrative Ju	ıstice					
 Contribution of the Ministère de la Justice to the fund of the Administrative Tribunal of Québec 	12 632							
2. Conseil de la justice administrative	415			227	184			
TOTAL	13 046			227	184			
1. Commission des services juridiques	160 381							
2. Fonds d'aide aux recours collectifs	417							
3. Other Measures for Justice Accessiblity	2 580							
TOTAL	163 378							
PROGRAM 5 Mission: Administration and Justice		Agencies Reporti	ing to the Minister					
 Office de la protection du consommateur Amortization of fixed assets 	9 694		55	6 944	2 043			
 Commission des droits de la personne et des droits de la jeunesse Amortization of fixed assets 	15 551		157	11 847	3 258			
TOTAL	25 245	-	211	18 790	5 302			

EXPENDED APPROPRIATIONS (cont'd)					UNEXPENDE		ONS (EXCESS)	EXPENDITURES NOT REQUIRING APPROPRIATIONS
EXPENDITURES requiring appropriations (cont'd)					SUSPENSION OF RIGHT TO COMMIT	CARRY- OVERS	LAPSED (EXCESS)	
Doubtful accounts and other allowances	Transfer	Allocation to a special fund	Debt service					

The objective of this program is to ensure the Department's share in the financing of the Administrative Tribunal of Québec, whose function, in cases provided for by the Act respecting administrative justice (CQLR, chapter J-3), is to rule on proceedings instituted concerning decisions rendered by an administrative or decentralized authority. This program also includes the financing of the Conseil de la justice administrative, an agency concerned with professional ethics, intervening with respect to the members of the different administrative courts.

	12 632			
 	12 632	 	 <u> </u>	

The objective of this program is to assure accessibility to justice for those who need it through legal aid offered to persons who are economically disadvantaged and to children and families faced with social problems related to justice, assistance for class actions as well as certain other measures involving accessibility to justice, particularly concerning family mediation.

160 381				
417				
	2 580	 	 	
- 160 797	2 580	 	 	-

This program includes two budget-funded agencies, the Office de la protection du consommateur which has the mandate to ensure the protection of the rights of citizens in regard to the application of the Consumer Protection Act (CQLR, chapter P-40.1) and the Commission des droits de la personne et des droits de la jeunesse which oversees respect for the Charter of Human Rights and Freedoms (CQLR, chapter C-12).

	130			55	467	117
				125	164	
		 				211
-	130	 	-	180	632	329

AUTHORIZED APPROPRIATIONS, EXPENDITURES AND OTHER COSTS BY PROGRAM, ELEMENT AND SUPERCATEGORY (cont'd)

Fiscal year ended March 31, 2014 (in thousands of dollars)

(III)	thousands of dollars)							
		AUTHORIZED APPROPRIA - TIONS		EXPENDED A	EXPENDED APPROPRIATIONS			
			INVEST	MENTS	EXPENDITURES req	uiring appropriatio		
			Loans,		EX ENDITORIZO ING			
	OGRAMS ments		investments, advances and other	Fixed assets	Remuneration	Operating		
	OGRAM 6 ssion: Administration and Justice		Criminal and Per	nal Prosecutions				
1.	Director of Criminal and Penal Prosecutions Amortization of fixed assets	123 472		1 434	95 239	26 799		
2.	Committee on the Remuneration of Criminal and Penal Prosecuting Attorneys							
	Permanent(1)							
то	TAL	123 472		1 434	95 239	26 799		
(1)	Act respecting the process for determining the re (CQLR, chapter P-27.1)	emuneration of criminal a	nd penal prosecuting	g attorneys and respe	cting their collective bar	gaining plan		
	OGRAM 7		Compensation a	nd Recognition				
Mis	sion: Support for Individuals and Families							
1.	Crime Victims Compensation Permanent(1)	112 708				14 119		
_		112 700				14 119		
2.	Act to promote good citizenship Permanent(2)	1 189				225		
	TAL	113 897				14 344		
TO								

(2) Act to promote good citizenship (CQLR, chapter C-20).

EXPENDED APPROPRIATIONS (cont'd)				=	UNEXPENDE		DNS (EXCESS)	EXPENDITURES NOT REQUIRING APPROPRIATIONS
EXPENDITURES requiring appropriations (cont'd)				SUSPENSION OF RIGHT TO COMMIT	CARRY- OVERS	LAPSED (EXCESS)		
Doubtful accounts and other allowances	Transfer	Allocation to a special fund	Debt service					

This program finances the activities of the Director of Criminal and Penal Prosecutions. This individual directs the criminal and penal prosecutions within Québec for the Government. The program also covers the financing of the committee on the remuneration of criminal and penal prosecutors which has the mandate to evaluate, every four years, remuneration and certain terms and conditions of employment having a pecuniary impact for criminal and penal prosecutors.

				1 145
 <u> </u>	 	<u> </u>	-	1 145

The objective of this program is to ensure financial compensation to individuals injured as a result of an act of good citizenship, or to crime victims. It also concerns itself with the recognition of individuals who have performed acts of good citizenship.

	98 590				
	964	 			
-	99 554	 -	-	-	

AUTHORIZED APPROPRIATIONS, EXPENDITURES AND OTHER COSTS BY PROGRAM, ELEMENT AND SUPERCATEGORY (cont'd)

Fiscal year ended March 31, 2014

(in thousands of dollars	5)
--------------------------	----

	AUTHORIZED APPROPRIA - TIONS		EXPENDED A	APPROPRIATIONS			
		INVESTM	ENTS	EXPENDITURES requi	ring appropriations		
PROGRAMS Elements		Loans, investments, advances and other	Fixed assets	Remuneration	Operating		
TOTAL FOR THE PORTFOLIO							
Voted	646 373	11	9 815	289 561	153 934		
Permanent Amortization of fixed assets	207 849			79 433	19 915		
TOTAL	854 223	11	9 815	368 994 ⁽¹⁾	173 849		

(1) Remuneration expenditure includes \$14 292K in wages for 148 senior public servants and management staff members.

SUMMARY OF EXPENDITURES BY SUPERCATEGORY	EXPENDITURES					
	REQUIRING APPROPRIA - TIONS	NOT REQUIRING APPROPRIA - TIONS	= TOTAL			
Remuneration	368 994		368 994			
Operating	173 849	14 293	188 142			
Doubtful accounts and other allowances	8 152		8 152			
Transfer	262 645		262 645			
Allocation to a special fund	25 717		25 717			
Debt service						
	839 357	14 293	853 650			

EXI	PENDED APPROF	PRIATIONS (cont'd)	I	=	UNEXPENDED) APPROPRIATIO	NS (EXCESS)	EXPENDITURES NOT REQUIRING APPROPRIATIONS
EXPEN	DITURES requirin	g appropriations (co	ont'd)		SUSPENSION OF RIGHT TO COMMIT	CARRY- OVERS	LAPSED (EXCESS)	
Doubtful accounts and other allowances	Transfer	Allocation to a special fund	Debt service					
8 152	163 092 99 554	25 717			550	180	3 514 796	14 293
8 152	262 645	25 717			550	180	4 310	14 293

CHANGE IN INITIAL APPROPRIATIONS BY PROGRAM

PROGRAMS	INI	TIAL APPROPRIATIONS	
	Voted and Permanent	Already	roted
		Carry-overs	Voted on over more than one year
Program 1 - Judicial Activity			
Voted Permanent	30 508 78 174		
	108 682		
Program 2 - Administration of Justice			
Voted Permanent	290 255 10 794		
	301 049		
Program 3 - Administrative Justice Voted	12 217		
Permanent	40.047		
	12 217		
Program 4 - Justice Accessibility Voted Permanent	167 374		
	167 374		
Program 5 - Agencies Reporting to the Minister Voted	24 237		
Permanent			
	24 237		
Program 6 - Criminal and Penal Prosecutions Voted Permanent	117 754		
	117 754		-
Program 7 - Compensation and Recognition Voted			
Permanent	97 202		
	97 202		
TOTAL FOR THE PORTFOLIO			
Voted	642 345		
Permanent	186 170		
	828 515		

	SUPPLEMENTARY APPROPRIA	ATIONS	+,(-)	TRANSFERS AND JURISDICTION CHANGES	+	ADDITIONAL PERMANENT APPROPRIATIONS	 AUTHORIZED APPROPRIATIONS
Associated with	Associated with		•,(-)		·		
net voted appropriations	proceeds from sales	Allotted by rulings					
		Tunings					
				718		4 000	31 226
						1 826	80 000
-	-			718		1 826	111 226
				(248)			290 007
						3 158	13 952
	-			(248)		3 158	303 959
				829			13 046
				829			13 046
				(3 996)			163 378
				(0.000)			100 070
-	-			(3 996)		-	163 378
							05.045
930				78			25 245
930				78			25 245
				5 717			123 472
							400.470
				5 717			123 472
						10 07 T	
						16 696	113 897
	-			-		16 696	113 897
930				3 098			646 373
						21 680	207 849
930				3 098		21 680	854 223

TRANSFER EXPENDITURES BY BENEFICIARY AND CATEGORY

PROGRAMS	AUTHORIZED APPROPRIATIONS	TRANSFER EXPENDITURES			
		Enterprises	Health and social services + institutions _+		
Program 2 - Administration of Justice					
Other	2 414	4			
Total for Program 2	2 414	4			
Program 4 - Justice Accessibility					
Commission des services juridiques	100 644				
Fonds d'aide aux recours collectifs - Operation	417				
Legal Aid	59 737				
Total for Program 4	160 797				
Program 5 - Agencies Reporting to the Minister					
Scholarships	1				
Strategic Projects and Partnerships	150				
Total for Program 5	151				
Program 7 - Compensation and Recognition					
Acts of Good Citizenship	964				
Crime Victims Compensation	98 590				
Total for Program 7	99 554	_			
Total appropriations and expenditures	262 916	4			

		TRAN	SFER EXPENDITURE	S (cont'd)		
School boards and educational establishments +	• Municipalities +	Non-profit organizations	+ Individuals	Government enterprises and + agencies	=	Total 2013
9	251	1 849		50	2 164	2 404
9	251	1 849		50	2 164	2 404
				100 644	100 644	103 712
				417	417	419
			59 737		59 737	63 424
			59 737	101 061	160 797	167 556
1					1	2
3		126			129	172
4		126			130	174
			964		964	870
			98 590		98 590	92 792
			99 554		99 554	93 662
13	251	1 976	159 290	101 111	262 645	263 795

TRANSFER EXPENDITURES BREAKDOWN BY EXPENDITURE CATEGORY

Fiscal year ended March 31, 2014 (in thousands of dollars)

TOTAL FOR THE PORTFOLIO	262 916	262 645	263 795
Support	161 855	161 585	159 664
Capital	347	347	347
Operating	19 490	19 490	15 329
Remuneration	81 224	81 224	88 455
		2014	2013
	AUTHORIZED APPROPRIATIONS	TRANSFER EXF	PENDITURES

EXPENDITURES FOR ALLOCATION TO A SPECIAL FUND BREAKDOWN BY EXPENDITURE CATEGORY

	AUTHORIZED APPROPRIATIONS	EXPENDITURES FOR ALLOCATION TO A SPECIAL FUND
		2014 2013
Remuneration	9 795	9 795 8 975
Operating	5 241	5 241 5 707
Capital	176	176 176
Support	10 505	10 505 9 226
TOTAL FOR THE PORTFOLIO	25 717	25 717 24 084

REVENUE BY CATEGORY, SUBCATEGORY AND SUB-SUBCATEGORY

Fiscal year ended March 31, 2014 (in thousands of dollars)

	2014	2013
Miscellaneous revenue		
Interest		
Miscellaneous	(1)	1
	(1)	1
Recoveries		
Prior years' expenditures	384	380
Prior years' subsidies	26	209
	410	588
Total miscellaneous revenue	409	590
Total own-source revenue	409	590
Total revenue	409	590

Note: This revenue excludes operations related to specified purpose accounts under the portfolio's responsibility (See Part A, Point 4).

APPROPRIATIONS, EXPENDITURES AND INVESTMENTS BY PROGRAM

Fiscal year ended March 31, 2014 (in thousands of dollars)

PROGRAMS	AUTHORIZED APPROPRIA- TIONS	EXPENDITURES	INVESTMENTS	UNEXPENDED APPROPRIA- TIONS	EXCESS
PROGRAM 1					
International Affairs					
Voted	146 106	126 865	11 693	7 548	
Permanent	597	597			
Not requiring appropriations		3 292			
	146 703	130 754	11 693	7 548	-
	146 703	130 754	11 693	7 548	-

TOTAL FOR THE PORTFOLIO

Voted	146 106	126 865	11 693	7 548	
Permanent	597	597			
Not requiring appropriations		3 292			
	146 703	130 754	11 693	7 548	-

Expenditure	127 636	130 754		175	
Loans, investments, advances and other	2 225		324	1 901	
Fixed assets	16 841		11 369	5 473	
	146 703	130 754	11 693	7 548	-

AUTHORIZED APPROPRIATIONS, EXPENDITURES AND OTHER COSTS BY PROGRAM, ELEMENT AND SUPERCATEGORY

		AUTHORIZED APPROPRIA - TIONS		EXPENDED	ED APPROPRIATIONS			
			 INVEST		EXPENDITURES requ	uiring appropriati		
	IGRAMS nents		Loans, investments, advances and other	Fixed	Remuneration	Operating		
	GRAM 1 ion: Economy and Environment		International Affa	irs				
	Policies and Francophone and Multilateral Affairs	25 345	1	58	7 959	1 567		
	Permanent(1) Amortization of fixed assets	597				597		
	Québec Representation Abroad Amortization of fixed assets	62 609	313	10 598	32 281	14 124		
3.	Bilateral Relations	12 984	4		4 542	1 008		
4.	External Trade	22 807	3		4 950	2 986		
	Protocol, Missions and Administration Amortization of fixed assets	22 362	3	712	12 360	7 206		
	Provision to increase, with the approval of the Conseil du trésor, any appropriation for the realization of Québec's International Policy							
тот	AL	146 703	324	11 369	62 093	27 489		
(1)	Executive Power Act (CQLR, chapter E-18).							
тот	AL FOR THE PORTFOLIO							
	d nanent rtization of fixed assets	146 106 597	324	11 369	62 093	26 892 597		
тот	A1	146 703	324	11 369	62 093 ⁽¹⁾	27 489		

SUMMARY OF EXPENDITURES BY SUPERCATEGORY	EXPENDITURES					
	REQUIRING APPROPRIA - TIONS	NOT REQUIRING APPROPRIA - TIONS	= TOTAL			
Remuneration	62 093		62 093			
Operating	27 489	3 292	30 781			
Doubtful accounts and other allowances						
Transfer	37 880		37 880			
Allocation to a special fund						
Debt service						
	127 462	3 292	130 754			

EXPENDED APPROPRIATIONS (cont'd)			=	UNEXPENDE		FIONS (E	EXCESS)	EXPENDITURES NOT REQUIRING APPROPRIATIONS	
EXPENDITURES requiring appropriations (cont'd)			SUSPENSION OF RIGHT TO COMMIT	CARRY- OVERS		LAPSED (EXCESS)			
Doubtful accounts and other allowances		ocation to a special fund	Debt service						

The objective of this program is to plan, organize and direct the action of the Gouvernement du Québec in other countries as well as that of its departments and agencies.

15 738			22	
				19
			5 292	2 480
7 428				
14 714		151	3	
		20	2 060	
				793
- 37 880	 	172	 7 376	3 292
37 880		172	7 376	
				3 292
- 37 880	 	172	 7 376	3 292

CHANGE IN INITIAL APPROPRIATIONS BY PROGRAM

PROGRAMS	INITIAL APPROPRIATIONS					
	Voted and Permanent	Already v	voted			
		Carry-overs	Voted on over more than one year			
Program 1 - International Affairs						
Voted	137 475 110	172				
Permanent	137 585	172				
	107 475	170				
Voted Permanent	137 475 110	172				
	137 585	172	-			

SI	JPPLEMENTARY APPROPRIA	ATIONS	+,(-)	TRANSFERS AND JURISDICTION CHANGES	+	ADDITIONAL PERMANENT APPROPRIATIONS	=	AUTHORIZED APPROPRIATIONS
Associated with net voted appropriations	Associated with proceeds from sales	Allotted by rulings						
				8 459		487		146 106 597
				8 459		487		146 703
				8 459				146 106
				0 400		487		597
				8 459		487		146 703

TRANSFER EXPENDITURES BY BENEFICIARY AND CATEGORY

PROGRAMS	AUTHORIZED APPROPRIATIONS	TRANSFER EXPENDITURES		
		Enterprises	Health and social services + institutions +	
Program 1 - International Affairs				
Cooperation Programs	1 391	35		
Exports	14 274	10 599		
Organizations of La Francophonie	8 633	75		
Québec sans frontières and Other	2 664			
Subsidies for Bilateral Affairs	1 181	41	24	
Support for Development of Strategic Sectors and Niches of Excellence	440			
Support for the Establishment of International Organizations	3 308			
Youth Organizations	4 857			
Other	1 132	3		
Total for Program 1	37 880	10 752	24	
Total appropriations and expenditures	37 880	10 752	24	

	TRANSFER EXPENDITURES (cont'd)									
School boards and educational establishments	+ Municipalities	Non-profit + organizations	+ Individuals	Government enterprises and + agencies	=	Total 2013				
366	39	761	162	28	1 391	1 972				
	60	2 470		1 146	14 274	25 086				
2	15	8 542			8 633	11 063				
		2 664			2 664	3 240				
305		732	54	25	1 181	1 432				
		440			440	111				
		3 308			3 308	4 107				
		3 351		1 506	4 857	6 318				
403	14	383	323	6	1 132	1 591				
1 076	128	22 650	539	2 711	37 880	54 920				
1 076	128	22 650	539	2 711	37 880	54 920				

TRANSFER EXPENDITURES BREAKDOWN BY EXPENDITURE CATEGORY

	AUTHORIZED APPROPRIATIONS	TRANSFER EXPENDITURES		
		2014	2013	
Remuneration	999	999	1 025	
Operating	2 843	2 843	1 843	
Interest			42	
Support	34 038	34 038	52 009	
TOTAL FOR THE PORTFOLIO	37 880	37 880	54 920	

RESSOURCES NATURELLES

REVENUE BY CATEGORY, SUBCATEGORY AND SUB-SUBCATEGORY

Fiscal year ended March 31, 2014 (in thousands of dollars)

	2014	2013
Duties and permits		
Forest resources		
Logging - Domestic use	188	181
Wood processing plants	604	628
Timber harvesting	1 250	
Other wood	455	
Free timber market		2 432
Sugar bushes	2 464	2 152
Permits - Public utility work	182	28
Permits - Mining operations	197	189
Other duties related to forest management	260	38
Regular sylvicultural treatments	(1)	(91 211)
Forest resources development program - component 1		(3 442)
Special plans - Recovery and production	(1)	(26 358)
Forest management permits - Supply of timber from public forests	(2)	121 011
Miscellaneous	53	38
	5 652	5 685
Mining resources		
Mining concessions	7 972	10 183
Mining lease operations	1 920	1 859
General information	67	158
Processing - Sand, gravel and other	3 165	4 258
Mining operations	23 656 ⁽³⁾	170 808
Miscellaneous	16_	16
	36 795	187 282
Nater resources		
Electric power produced		2 719
Water supply	1 307	1 290
	1 307	4 009
Dther		
Operating and utilization lease		52
Prospecting licence-exploration for petroleum, natural gas, underground reservoir		1 054
Miscellaneous	43	45
	43	1 151
Total duties and permits	43 798	198 127

(1) The increase is due to the new Forest Regime introduced by the Sustainable Forest Development Act. The costs linked to forest management activities, previously subtracted from revenues, have been posted to the Natural Resources Fund as operating expenses since April 1, 2013.

(2) The decrease is due primarily to implementation of the new Forest Regime and transfer of the related fees to the Natural Resources Fund (Ref.: Orders in Council 708-2012, 613-2013, 327-2014).

(3) The variation is due to a decrease in mining profits resulting from a drop in the price of certain mineral substances and an overall increase in mining companies' production costs.

RESSOURCES NATURELLES

REVENUE BY CATEGORY, SUBCATEGORY AND SUB-SUBCATEGORY (cont'd)

Fiscal year ended March 31, 2014 (in thousands of dollars)

	2014	2013
Miscellaneous revenue		
Sales of goods and services		
Forms and documents	88	174
Forest protection	3 482	
Public land	2 174	2 611
Rental of land for the development of hydroelectric power	198	193
Fees for the sale and rental of land	560	528
Rental and concessions	16 850	15 037
Registry of transfers	155	246
Registration fees for draws	169	143
Gains on sale immoveables	121	1 254
Wind generator file – Annual rate for a surface reserve	167	185
Miscellaneous	43	46
	24 007	20 418
		20410
Interest		
Other revenues receivable	1 047	516
Duties on profits from mining operations	399	395
Payment of hydraulic royalties		3 878
Accounts receivable		52
	1 445	4 842
Fines and forfeitures		
Penalties	54	52
Miscellaneous	11	7
	65	59
Recoveries		
Prior years' expenditures	636	98
Prior years' subsidies		949
	636	1 047
Total miscellaneous revenue	26 154	26 366
Total own-source revenue	69 952	224 493
Total revenue	69 952	224 493

Note: This revenue excludes operations related to specified purpose accounts under the portfolio's responsibility (See Part A, Point 4).

APPROPRIATIONS, EXPENDITURES AND INVESTMENTS BY PROGRAM

Fiscal year ended March 31, 2014 (in thousands of dollars)

PROGRAMS	AUTHORIZED APPROPRIA- TIONS	EXPENDITURES	INVESTMENTS	UNEXPENDED APPROPRIA- TIONS	EXCESS
PROGRAM 1					
Management of Natural Resources					
Voted	426 609	354 505	5 638	66 465	
Permanent	41 668	41 668			
Not requiring appropriations		8 025			
	468 277	404 198	5 638	66 465	
	468 277	404 198	5 638	66 465	-

TOTAL FOR THE PORTFOLIO

Voted	426 609	354 505	5 638	66 465	
Permanent	41 668	41 668			
Not requiring appropriations		8 025			
	468 277	404 198	5 638	66 465	-

Expenditure	414 687	404 198		18 514	
Loans, investments, advances and other	30 100		1	30 100	
Fixed assets	23 489		5 638	17 852	
	468 277	404 198	5 638	66 465	-

RESSOURCES NATURELLES

AUTHORIZED APPROPRIATIONS, EXPENDITURES AND OTHER COSTS BY PROGRAM, ELEMENT AND SUPERCATEGORY

Fiscal year ended March 31, 2014 (in thousands of dollars)

		AUTHORIZED APPROPRIA - TIONS	EXPENDED APPROPRIATIONS				
			INVEST	MENTS	EXPENDITURES requ	uiring appropriation	
	DGRAMS ments		Loans, investments, advances and other	Fixed assets	Remuneration	Operating	
	DGRAM 1 sion: Economy and Environment		Management of N	atural Resources			
1.	Chief Forester Amortization of fixed assets	6 567		25	4 794	908	
2.	Forestry Resources Permanent(1) Permanent(2) Permanent(3)	171 540 2 692 20 38 789				38 789	
3.	Mining Resources Permanent(1) Amortization of fixed assets	15 296 80		264	8 524	3 339	
4.	Energy Resources Permanent(1) Amortization of fixed assets	14 712 72		112	3 573	1 334	
5.	Department Management and Administration Permanent(4) Amortization of fixed assets	94 016 10	1	2 195	16 619	10 468 10	
6.	Regional Operations Permanent(1) Amortization of fixed assets	124 477 4		3 042	70 555	29 398	
тот	ΓAL	468 277	1	5 638	104 065	84 246	

(2) Forestry Credit Act (CQLR, chapter C-78).

(3) Sustainable Forest Development Act (CQLR, chapter A-18.1).

(4) Executive Power Act (CQLR, chapter E-18).

EXPENDED APPROPRIATIONS (cont'd)			=	UNEXPENDE	D APPRO	PRIATIO	NS (EXCESS)	EXPENDITURES NOT REQUIRING APPROPRIATIONS	
EXPENDITURES requiring appropriations (cont'd)				SUSPENSION OF RIGHT TO COMMIT		ARRY- VERS	LAPSED (EXCESS)		
Doubtful accounts and other allowances	Transfer	Allocation to a special fund	Debt service						

The objective of this program is to assure the development, protection, knowledge and enhancement of the value of forestry, mining and energy resources within a context of sustainable development and integrated management.

2 692	20	171 540		737	104	33
	20					
				741	2 429	
80						868
72	5 284	2 561		1 184	663	
12						8
	1 223	7 500	13 408	4	42 598	
						3 000
4	35	16 849	1 185	383	3 029	
						4 117
2 849	6 562	198 450	<u> </u>	3 048	48 824	8 025

RESSOURCES NATURELLES

AUTHORIZED APPROPRIATIONS, EXPENDITURES AND OTHER COSTS BY PROGRAM, ELEMENT AND SUPERCATEGORY (cont'd)

Fiscal year ended March 31, 2014 (in thousands of dollars)

<u>.</u>	AUTHORIZED APPROPRIA - TIONS	EXPENDED APPROPRIATIONS				
		INVEST	MENTS	EXPENDITURES rec	quiring appropriations	
PROGRAMS Elements		Loans, investments, advances and other	Fixed assets	Remuneration	Operating	
TOTAL FOR THE PORTFOLIO						
Voted Permanent Amortization of fixed assets	426 609 41 668	1	5 638	104 065	45 448 38 799	
TOTAL	468 277	1	5 638	104 065 ⁽¹⁾	84 246	

(1) Remuneration expenditure includes \$13 894K in wages for 128 senior public servants and management staff members.

SUMMARY OF EXPENDITURES BY SUPERCATEGORY			
	REQUIRING APPROPRIA - TIONS	NOT REQUIRING APPROPRIA - TIONS	= TOTAL
Remuneration	104 065		104 065
Operating	84 246	8 025	92 271
Doubtful accounts and other allowances	2 849		2 849
Transfer	6 562		6 562
Allocation to a special fund	198 450		198 450
Debt service			
	396 173	8 025	404 198

EXPENDED APPROPRIATIONS (cont'd)			=	UNEXPENDE	EXPENDITURES NOT REQUIRING APPROPRIATIONS			
EXPENDITURES requiring appropriations (cont'd)				SUSPENSION OF RIGHT TO COMMIT	CARRY- OVERS	LAPSED (EXCESS)		
Doubtful accounts and other allowances	Transfer	Allocation to a special fund	Debt service					
2 849	6 542 20	198 450			14 593	3 048	48 824	8 025
2 849	6 562	198 450			14 593	3 048	48 824	8 025

RESSOURCES NATURELLES

CHANGE IN INITIAL APPROPRIATIONS BY PROGRAM

PROGRAMS	INITIAL APPROPRIATIONS				
	Voted and Permanent	Already voted			
		Carry-overs	Voted on over more than one year		
Program 1 - Management of Natural Resources					
Voted	442 395				
Permanent	5 030				
	447 424				
TOTAL FOR THE PORTFOLIO					
Voted	442 395				
Permanent	5 030				
	447 424	_	-		

SL	JPPLEMENTARY APPROPRIA	TIONS	+,(-)	TRANSFERS AND JURISDICTION CHANGES	+	ADDITIONAL PERMANENT APPROPRIATIONS	=	AUTHORIZED APPROPRIATIONS
Associated with net voted appropriations	Associated with proceeds from sales	Allotted by rulings						
109				(15 895)		36 638		426 609 41 668
109				(15 895)		36 638		468 277
109				(15 895)				426 609
						36 638		41 668
109	-			(15 895)		36 638		468 277

RESSOURCES NATURELLES

TRANSFER EXPENDITURES BY BENEFICIARY AND CATEGORY

PROGRAMS	AUTHORIZED APPROPRIATIONS	TRANSFER	EXPENDITURES
			Health and social services
		Enterprises	+ institutions +
Program 1 - Management of Natural Resources			
Assistance for Bioenergy	1 900	1 900	
Fonds d'aide au développement des territoires de la région Gaspésie-Îles-de-la-Madeleine			
Fonds d'intervention stratégique régional			
Fonds pour la réalisation d'initiatives régionales et locales			
Forestry Loans	20		
Power Line Burial	2 459		
Support in Aboriginal Communities	10 235		
Other	2 908	8	
Total for Program 1	17 521	1 908	
Total appropriations and expenditures	17 521	1 908	

	TRANSFER EXPENDITURES (cont'd)								
School boards and educational establishments +	- Municipalities +	Non-profit organizations	+ Individuals	Government enterprises and + agencies	Total =2014	Total 2013			
					1 900	1 900 1 254			
						610			
				20	20	1 058 20			
	2 276			20	2 276	2 3 18			
						1 182			
48	33	2 263	9	5	2 366	2 341			
48	2 310	2 263	9	25	6 562	10 683			
48	2 310	2 263	9	25	6 562	10 683			

RESSOURCES NATURELLES

TRANSFER EXPENDITURES BREAKDOWN BY EXPENDITURE CATEGORY

Fiscal year ended March 31, 2014 (in thousands of dollars)

	AUTHORIZED APPROPRIATIONS	TRANSFER EXPENDITURES		
		2014	2013	
Capital	1 610	1 596	1 539	
Interest	710	701	799	
Support	15 201	4 266	8 346	
TOTAL FOR THE PORTFOLIO	17 521	6 562	10 683	

EXPENDITURES FOR ALLOCATION TO A SPECIAL FUND BREAKDOWN BY EXPENDITURE CATEGORY

	AUTHORIZED APPROPRIATIONS	EXPENDITURES FOR ALLOCATION TO A SPECIAL FUND		
		2014	2013	
Remuneration	45 004	45 004	61 526	
Operating	65 059	65 059	97 637	
Capital			7 192	
Interest	2 400	2 400	7 608	
Support	85 987	85 987	102 409	
TOTAL FOR THE PORTFOLIO	198 450	198 450	276 372	

REVENU

REVENUE BY CATEGORY, SUBCATEGORY AND SUB-SUBCATEGORY

Fiscal year ended March 31, 2014 (in thousands of dollars)

	2014	2013
Income and property taxes		
Personal income tax	19 399 373	18 753 403
Corporate tax	3 253 573 (1)	3 919 313
Total income and property taxes	22 652 947	22 672 716
Consumption taxes		
Sales	15 148 067	14 287 127
Fuel	16 755	19 791
Торассо	889 275 ⁽²⁾	794 540
Alcoholic beverages	551 301 ⁽²⁾	479 690
Pari-mutuel	1 990	1 308
Total consumption taxes	16 607 388	15 582 455
Duties and permits		
Other		
Creation and modification of legal entities	11 108	11 419
Legal of enterprises advertising	51 771	49 489
International and interprovincial carriers	822	799
Miscellaneous	51	41
	63 751	61 747
Total duties and permits	63 751	61 747
Miscellaneous revenue		
Sales of goods and services		
Photocopies of documents		655
Collection charges	8 114	6 861
Collection of contributions for the Québec Pension Plan	19 182	19 035
Judicial documents		381
Collection costs - Conseil de gestion (QPIP)	3 196	2 966
Advance rulings		87
Miscellaneous		17
	30 492	30 002

Note: The Revenu portfolio is the responsibility of the Minister of Finance.

(1) The change is due to the decrease in the corporations' net operating surplus, which reduced their instalment payments, and to an increase in the transfers linked to the taxation system.

(2) The variation is due primarily to the increase in the specific tax in effect on November 21, 2012.

REVENU

REVENUE BY CATEGORY, SUBCATEGORY AND SUB-SUBCATEGORY (cont'd)

	2014	2013
Miscellaneous revenue (cont'd)		
Interest		
Personal income tax receivable	169 621	205 158
Corporate tax receivable	84 378	155 879
Sales tax collectable	77 351	73 324
Fuel tax collectable	7 360	3 463
Tobacco tax collectable	(778)	(1 398)
Late remittance of unclaimed property	129	107
Miscellaneous	1	
	338 062	436 534
Fines and forfeitures		
Legal deposits	247	483
Offences under fiscal laws	1 378	2 092
Penalties	342 232	288 910
Charges - Cheques without sufficient funds	1 595	1 608
Miscellaneous	24	21
	345 476	293 113
Recoveries		
Voluntary taxation	5 566	1 254
Miscellaneous		1
	5 566	1 255
Total miscellaneous revenue	719 596	760 904
Total own-source revenue	40 043 682	39 077 822
Total revenue	40 043 682	39 077 822

REVENUE BY CATEGORY, SUBCATEGORY AND SUB-SUBCATEGORY

Fiscal year ended March 31, 2014 (in thousands of dollars)

2014	2013
4 707	4 700
	1 763 12 779
	34
15 110	14 577
15 110	14 577
66	
9 652	5 937
1 299	956
257	139
1	1
11 275	7 033
53	54
53	54
3 102	11 114
535	
3 637	11 114
14 965	18 200
30 076	32 777
29 716	36 983
45 893	45 893
75 609	82 876
	$ \begin{array}{r} 1 787 \\ 13 272 \\ 51 \\ \hline 15 110 \\ \hline 1$

Note: This revenue excludes operations related to specified purpose accounts under the portfolio's responsibility (See Part A, Point 4).

APPROPRIATIONS, EXPENDITURES AND INVESTMENTS BY PROGRAM

	AUTHORIZED APPROPRIA-			UNEXPENDED APPROPRIA-	
PROGRAMS	TIONS	EXPENDITURES	INVESTMENTS	TIONS	EXCESS
PROGRAM 1					
Québec-wide Operations					
Voted	384 260	361 835	2 391	20 034	
Permanent	459	422		37	
Not requiring appropriations		1 364			
	384 719	363 621	2 391	20 071	
PROGRAM 2					
Regional Operations					
Voted	17 573 086	17 166 835		406 251	
Permanent	4 456 778	4 456 778			
Not requiring appropriations		3 556			
	22 029 864	21 627 169		406 251	
PROGRAM 3					
Office des personnes handicapées du Québec					
Voted	13 388	12 057	55	1 276	
Permanent					
Not requiring appropriations		90			
	13 388	12 147	55	1 276	
PROGRAM 4					
Régie de l'assurance maladie du Québec					
Voted					
Permanent	9 183 737	9 085 192		98 545	
Not requiring appropriations					
	9 183 737	9 085 192		98 545	-
PROGRAM 5					
Condition of Seniors					
Voted	29 542	23 054		6 487	
Permanent					
Not requiring appropriations					·
	29 542	23 054		6 487	
PROGRAM 6					
Public Curator					
Voted	51 849	39 575	12 274		
Permanent	13 385	13 315		70	
Not requiring appropriations		3 461			
	65 234	56 351	12 274	70	
	31 706 483	31 167 534	14 720	532 700	_
	51700483	51 107 534	14 720	552700	

APPROPRIATIONS, EXPENDITURES AND INVESTMENTS BY PROGRAM (cont'd)

PROGRAMS	AUTHORIZED APPROPRIA- TIONS	EXPENDITURES	INVESTMENTS	UNEXPENDED APPRO- PRIATIONS	EXCESS
TOTAL FOR THE PORTFOLIO					
Voted Permanent Not requiring appropriations	18 052 123 13 654 360 31 706 483	17 603 356 13 555 708 8 471 31 167 534	14 720 14 720	434 048 98 652 532 700	-
Expenditure Loans, investments, advances and other Fixed assets	31 685 318 4 000 17 165 31 706 483	31 167 534 31 167 534	3 14 717 14 720	526 255 3 997 2 449 532 700	-

AUTHORIZED APPROPRIATIONS, EXPENDITURES AND OTHER COSTS BY PROGRAM, ELEMENT AND SUPERCATEGORY

Fiscal year ended March 31, 2014 (in thousands of dollars)

	AUTHORIZED APPROPRIA - TIONS		EXPENDED APPROPRIATIONS				
		INVESTMEN		EXPENDITURES requ	uiring appropriations		
PROGRAMS Elements		Loans, investments, advances and other	Fixed assets	Remuneration	Operating		
PROGRAM 1 Mission: Health and Social Services		Québec-wide Operati	ons				
 Administration and Departmental Management Permanent(1) Amortization of fixed assets 	114 980 41	3	2 388	55 090	38 528 41		
2. Advisory Agencies	16 071			1 245	1 149		
3. Québec-wide Activities Permanent(2)	253 209 419				1 418		

(2) Public Health Act (CQLR, chapter S-2.2).

EXPENDED APPROPRIATIONS (cont'd)		=	UNEXPENDED	APPROPRIATIO	ONS (EXCESS)	EXPENDITURES NOT REQUIRING APPROPRIATIONS		
EXPENDITURES requiring appropriations (cont'd)			SUSPENSION OF RIGHT TO COMMIT	CARRY- OVERS	LAPSED (EXCESS)			
Doubtful accounts and other allowances	Transfer	Allocation to a special fund	Debt service					

This program provides the Department and its advisory agencies with the resources and services necessary to establish, implement and monitor their health and social services programs. It also enables the general public to voice its needs, ensures Québec-wide coordination of the development and delivery of health and social services, and funds Québec-wide projects.

	1 108		3 180		14 683	
						1 364
13 00	1				676	
250 290 38					1 495 37	
- 263 678	8 1 108	-	3 180	-	16 891	1 364

AUTHORIZED APPROPRIATIONS, EXPENDITURES AND OTHER COSTS BY PROGRAM, ELEMENT AND SUPERCATEGORY (cont'd)

Fiscal year ended March 31, 2014 (in thousands of dollars)

		AUTHORIZED APPROPRIA - TIONS	EXPENDED APPROPRIATIONS					
PROGRAMS			INVESTMEN Loans, investments, advances and	TS	EXPENDITURES rec	quiring appropriation		
	ments		other	assets	Remuneration	Operating		
	OGRAM 2 sion: Health and Social Services		Regional Operations					
1.	Health and Social Services Agencies	98 682						
2.	Health and Social Services Establishments	13 767 522						
2.	Health and Social Services Establishments Permanent(1) Inventory comsumption	13 767 522 3 389 950						
2. 3.	Permanent(1)							
3.	Permanent(1) Inventory comsumption Community Organizations and Other	3 389 950				28 802		
3.	Permanent(1) Inventory comsumption Community Organizations and Other Organizations	3 389 950 523 543				28 802		
3.	Permanent(1) Inventory comsumption Community Organizations and Other Organizations Related Activities Permanent(2) Permanent(3)	3 389 950 523 543 2 129 181				28 802		
3.	Permanent(1) Inventory comsumption Community Organizations and Other Organizations Related Activities Permanent(2)	3 389 950 523 543 2 129 181 892 371				28 802		
3.	Permanent(1) Inventory comsumption Community Organizations and Other Organizations Related Activities Permanent(2) Permanent(3)	3 389 950 523 543 2 129 181 892 371				28 802		
	Permanent(1) Inventory comsumption Community Organizations and Other Organizations Related Activities Permanent(2) Permanent(3) Inventory comsumption	3 389 950 523 543 2 129 181 892 371 174 457				28 802		

(1) Act respecting the Régie de l'assurance maladie du Québec (CQLR, chapter R-5).

(2) Act respecting The Government and Public Employees Retirement Plan (CQLR, chapter R-10).

(3) Act respecting the Pension Plan of Management Personnel (CQLR, chapter R-12.1).

(4) This amount represents the expenditures funded using the permanent appropriations allocated based on the value of revenues from Health Services Fund contributions, as stipulated in the Act respecting the Régie de l'assurance maladie du Québec. The portion of these appropriations attributed to the program corresponds to half of the value of these revenues.

EXPE	ENDED APPROPRIATIONS (C	=	UNEXPENDE	D APPROPRIATIC	ONS (EXCESS)	EXPENDITURES NOT REQUIRING APPROPRIATIONS	
EXPEND	EXPENDITURES requiring appropriations (cont'd)				CARRY- OVERS	LAPSED (EXCESS)	
Doubtful Allocation to accounts and Allocation to other a special allowances Transfer fund							

This program provides public services that meet the objectives defined in the policy on health and well-being with regard to social adaptation, physical and mental health, public health and social integration.

	4 295			94 387
	311 178			13 456 345
				3 389 950 (4)
326				
	332	8 000		515 211
	82 446		14 426	2 003 506
				892 371
				174 457
3 230				
				1 054 157
3 556	398 251	8 000 -	14 426 –	- 21 580 384

AUTHORIZED APPROPRIATIONS, EXPENDITURES AND OTHER COSTS BY PROGRAM, ELEMENT AND SUPERCATEGORY (cont'd)

Fiscal year ended March 31, 2014 (in thousands of dollars)

(in	thousands of dollars)					
		AUTHORIZED APPROPRIA -				
		TIONS		EXPENDED	APPROPRIATIONS	
			INVEST	IMENTS	EXPENDITURES req	uiring appropriations
			Loans, investments,			
	ROGRAMS ements		advances and other	Fixed assets	Remuneration	Operating
DE	ROGRAM 3		Office des perso	nnes handicapées c	lu Québoc	
	ssion: Health and Social Services		Office des perso	nnes nanuicapees c		
1.	Administration and support for the integration of handicapped persons	13 388		55	8 502	2 530
	Amortization of fixed assets					
тс	DTAL	13 388	_	55	8 502	2 530
	ROGRAM 4 ssion: Health and Social Services		Régie de l'assurance maladie du Québec			
1.	Medical Care Permanent(1)	6 141 482				
2.	Optometric Care					
	Permanent(1)	53 392				
3.	Dental Care Permanent(1)	176 382				
^		110 002				
4.	Pharmaceutical Services and Drugs Permanent(1)	2 446 593				
5.	Other Services					
	Permanent(1)	191 832				
6.	Administration					
	Permanent(1)	174 056				<u> </u>
тс	DTAL	9 183 737	-	-	-	-

(1) Act respecting the Régie de l'assurance maladie du Québec (CQLR, chapter R-5).

 (2) This amount includes expenditures of \$3 389 950K funded by permanent appropriations allocated based on the value of revenues from Health Services Fund contributions, as stipulated in the Act respecting the Régie de l'assurance maladie du Québec. The portion of these appropriations attributed to the program corresponds to half of the value of these revenues.

EXPENDED APPROPRIATIONS (cont'd)					UNEXPENDE		ONS (EXCESS)	EXPENDITURES NOT REQUIRING APPROPRIATIONS
EXPENDITURES requiring appropriations (cont'd)					SUSPENSION OF RIGHT TO COMMIT	CARRY- OVERS	LAPSED (EXCESS)	
EXPENDITURES requiring appropriations (cont d) Doubtful accounts and Allocation to other a special allowances Transfer fund								

The objective of this program is to ensure the rights of handicapped persons in order to encourage their academic, professional and social integration.

1 025		357	357	561	
<u> </u>	 	357	357	561	<u> </u>

The objective of this program is to defray the cost of insured services under the health insurance, health assistance, and drug insurance plans and the associated administrative expenses.

6 141 482			
51 177		2 216	
166 905		9 477	
2 361 471		85 122	
190 101		1 731	
174 056	 		
- <u>9 085 192</u> ⁽²⁾ -	 	98 545	-

AUTHORIZED APPROPRIATIONS, EXPENDITURES AND OTHER COSTS BY PROGRAM, ELEMENT AND SUPERCATEGORY (cont'd)

Fiscal year ended March 31, 2014 (in thousands of dollars)

	AUTHORIZED APPROPRIA - TIONS		EXPENDED APPROPRIATIONS				
PROGRAMS Elements PROGRAM 5 Mission: Support for Individuals and Families		INVEST Loans, investments, advances and other Condition of Senior	VENTS Fixed assets	EXPENDITURES requ	iiring appropriation		
1. Secrétariat aux aînés	<u> </u>	·		<u> </u>	1 232		
PROGRAM 6 Mission: Support for Individuals and Families		Public Curator					
 Public Curator Permanent(1) Permanent(2) Amortization of fixed assets 	51 849 100 13 285		12 274	30 096 11 725	9 479 1 560		
Amortization of fixed assets	65 234		12 274	41 821	11 039		

(2) The Public Curator Act (CQLR, chapter C-81).

EXPE	ENDED APPROPRIATIONS (C	=	UNEXPENDE		ONS (EXCESS)	EXPENDITURES NOT REQUIRING APPROPRIATIONS	
EXPEND	EXPENDITURES requiring appropriations (cont'd)			SUSPENSION OF RIGHT TO COMMIT	CARRY- OVERS	LAPSED (EXCESS)	
Doubtful accounts and other allowances	Allocation a speci Transfer fur	al					

The objective of this program is to ensure the financing of the Secrétariat aux aînés. It supports the promotion of participation by seniors in Québec society in order to encourage an equitable Québec for all generations.

	19 942	 	117	116	6 254	
-	19 942	 	117	116	6 254	

The objective of this program is to assure the protection of citizens declared to be incapacitated and to represent them concerning their rights and property.

30				70	
	 	 			3 461
30	 	 	-	70	3 461

AUTHORIZED APPROPRIATIONS, EXPENDITURES AND OTHER COSTS BY PROGRAM, ELEMENT AND SUPERCATEGORY (cont'd)

Fiscal year ended March 31, 2014 (in thousands of dollars)

	AUTHORIZED APPROPRIA - TIONS		EXPENDED A	PPROPRIATIONS	
		INVES	TMENTS	EXPENDITURES requ	iring appropriations
PROGRAMS Elements		Loans, investments, advances and other	Fixed assets	Remuneration	Operating
TOTAL FOR THE PORTFOLIO					
Voted	18 052 123	3	14 717	96 815	83 138
Permanent Amortization of fixed assets	13 654 360			11 725	1 601
Inventory comsumption					
TOTAL	31 706 483	3	14 717	108 539 ⁽¹⁾	84 739

(1) Remuneration expenditure includes \$15 239K in wages for 137 senior public servants and management staff members.

SUMMARY OF EXPENDITURES BY SUPERCATEGORY	EXPENDITURES				
	REQUIRING APPROPRIA - TIONS	NOT REQUIRING APPROPRIA - TIONS	= TOTAL		
Remuneration	108 539		108 539		
Operating	84 739	4 915	89 653		
Doubtful accounts and other allowances	30		30		
Transfer	30 950 221	3 556	30 953 777		
Allocation to a special fund	15 535		15 535		
Debt service					
	31 159 064	8 471	31 167 534		

EX	EXPENDED APPROPRIATIONS (cont'd)		EXPENDED APPROPRIATIONS (cont'd) = UNEXPENDED APPROPRIATIONS (EXCESS)						EXPENDITURES NOT REQUIRING APPROPRIATIONS
EXPENDITURES requiring appropriations (cont'd)		URES requiring appropriations (cont'd)			SUSPENSION OF RIGHT TO COMMIT	CARRY- OVERS	LAPSED (EXCESS)		
Doubtful accounts and other allowances	Transfer	Allocation to a special fund	Debt service						
30	17 407 869 13 542 352	15 535			11 655	473	421 920 98 652	4 915 3 556	
30	30 950 221	15 535	-		11 655	473	520 573	<u> </u>	

CHANGE IN INITIAL APPROPRIATIONS BY PROGRAM

Fiscal year ended March 31, 2014 (in thousands of dollars)

PROGRAMS	INIT	IAL APPROPRIATIONS	
	Voted and Permanent	Already vo	oted
		Carry-overs	Voted on ove more thar one yea
Program 1 - Québec-wide Operations Voted	382 487	2 100	
Permanent	438	3 180	
	382 925	3 180	-
Program 2 - Regional Operations			
Voted Permanent	17 552 528 4 130 212		
	21 682 740	-	-
Program 3 - Office des personnes handicapées du Québec			
Voted Permanent	13 030	357	
	13 030	357	-
Program 4 - Régie de l'assurance maladie du Québec			
Voted Permanent	9 115 514		
	9 115 514		-
Program 5 - Condition of Seniors			
Voted Permanent	29 419	117	
	29 419	117	-
Program 6 - Public Curator			
Voted Permanent	50 339 100		
Permanent	50 439		
TOTAL FOR THE PORTFOLIO			
Voted	18 027 804	3 655	
Permanent	13 246 264	· .	
	31 274 068	3 655	-

(1) This amount includes permanent appropriations valued at \$27 900K related to surplus revenues from Health Services Fund contributions over forecasts. These permanent appropriations are divided equally between programs 2 and 4.

	SUPPLEMENTARY APPROPRI	ATIONS	+,(-)	TRANSFERS AND JURISDICTION CHANGES	ADDITIONAL PERMANENT + APPROPRIATIONS =	AUTHORIZED APPROPRIATIONS
Associated with net voted appropriations	Associated with proceeds from sales	Allotted by rulings				
				(1 408)	21	384 260 459
				(1 408)	21	384 719
				20 558		17 573 086
				20 558	<u>326 566</u> 326 566	4 456 778 22 029 864
	- <u>-</u>			20 558	320 500	22 029 884
						13 388
_	-	-		-		13 388
					68 223	9 183 737
					68 223	9 183 737
				5		29 542
				5		29 542
		13 285		1 509		51 849 13 385
		13 285		1 509		65 234
		13 285		20 665	394 811 (1)	18 052 123 13 654 360
	- <u> </u>	13 285 13 285		20 665	<u> </u>	<u> </u>

TRANSFER EXPENDITURES BY BENEFICIARY AND CATEGORY

PROGRAMS	AUTHORIZED APPROPRIATIONS	TRANSFER EX	PENDITURES
			Health and social
		Enterprises +	services institutions
Program 1 - Québec-wide Operations	-	· · ·	
Government Contribution to the Prescription Drug Insurance Fund			
Hospital Services Outside Québec	212 015		
Other	53 232	133	2 202
otal for Program 1	265 247	133	2 202
rogram 2 - Regional Operations			
Ambulance Services	442 958	348 283	
Blood System	380 274		309 973
Community Organizations	523 543	223	71
Debt Service	875 739		869 134
Family Resources	381 388		380 377
Financial Assistance to Handicapped Persons for Various Special Needs	104 068		103 77
Financial Exemption Program for Home Assistance Services	73 493	73 493	
Government Contribution to Retirement Plans	892 371		892 37
Harmonization of the Accounting Method for Fixed Assets	178 419		178 41
Operations			
Health and Social Services Agencies	98 682		94 38
Private Institutions	545 196		526 54
Public Health	86 483	20 507	78 64
Public Institutions Rent - Network Establishments	16 472 281 139 996	38 587	16 086 68
	174 457		137 33 174 45
Pension Plan of Management Personnel Purchase of Vaccines and Biological Products	113 793	3 179	90 32
Remuneration of Interns and Residents	254 415	5175	245 22
Other	245 083	1 707	123 69
otal for Program 2	21 982 638	465 472	20 292 072
rogram 3 - Office des personnes handicapées du Québec			
Support for the Integration of Handicapped Persons	1 025		
otal for Program 3	1 025		-
rogram 4 - Régie de l'assurance maladie du Québec			
Dental Care	176 382		
Expenses Related to the Administration of the Health Insurance Plan	174 056		
Medical Care	6 141 482		
Optometric Care	53 392		
Pharmaceutical Services and Drugs	2 446 593		
Study and Research Grants	14 948	14 712	
Technical Assistance	176 884		
otal for Program 4	9 183 737	14 712	-
rogram 5 - Condition of Seniors			
Action Strategy for the Elderly			
Aging at Home Policy	22 489		
Fight Against the Abuse of Seniors	2 914		2 180
Other	160	12	
otal for Program 5	25 563	12	2 18
otal appropriations and expenditures	31 458 211	480 328	20 296 45

TRANSFER EXPENDITURES (cont'd)										
To 20	Total 2014	Government enterprises and agencies =	s +	Individuals	+	Non-profit organizations	e 1	Municipalities	+	School boards and educational establishments
20	2011		<u> </u>	Individuals	·	organizationo	<u> </u>	Wullicipanties	· · —	
137 59										
203 39	212 015		5	212 015						
51 29	51 663	22 437	0	200		26 235	1	61		395
392 28	263 678	22 437	5	212 215		26 235	1	61		395
423 7	442 958	94 527				149				
374 5	354 115	42 230				1 912				
490 9	515 211	6				513 308	7	867		91
846 33	875 739	5 490				1 115				
308 6	380 401									23
101 4	103 844					69				
67 1	73 493									
797 49	892 371									
282 7	178 419									
98 5	94 387									
509 3	526 790									250
83 2	81 798	1 579				1 573				
16 112 6	16 180 135	19 759	7	2 507		30 291	7	437		1 864
144 4	139 695	2 361								
149 54	174 457									
99 24	94 249	744								
232 27	245 229									
195 10	230 650	53 637	<u> </u>	30		46 455	1	1		5 124
21 317 5	21 583 940	220 333	7	2 537		594 870	5	1 305		7 352
5	1 025		1	1		1 017				7
50	1 025		1	1		1 017				7
164 1	166 905	166 905								
164 5	174 056	174 056								
5 416 2	6 141 482	6 141 482								
47 5	51 177	51 177								
2 278 7	2 361 471	566 753	8	1 794 718						
14 7	14 712									
163 8	175 389		9	175 389						
8 250 0	9 085 192	7 100 373	7	1 970 107						
75	17 000					0 700	e	7 000		040
15 7	17 320					9 738	Ö	7 336		246
30 14	2 462 160					80 125	4	24		202
1:								7 360		
16 9	19 942	-		-		9 943	0	7 300		447

TRANSFER EXPENDITURES BREAKDOWN BY EXPENDITURE CATEGORY

Fiscal year ended March 31, 2014 (in thousands of dollars)

TOTAL FOR THE PORTFOLIO	31 458 211	30 953 777	29 977 461
Support	3 529 459	3 470 843	3 322 772
Interest	273 484	273 484	298 228
Capital	811 003	811 003	862 520
Operating	5 952 750	5 853 890	5 975 194
Remuneration	20 891 514	20 544 557	19 518 747
		2014	2013_
	AUTHORIZED APPROPRIATIONS	TRANSFER EXP	ENDITURES

EXPENDITURES FOR ALLOCATION TO A SPECIAL FUND BREAKDOWN BY EXPENDITURE CATEGORY

	AUTHORIZED APPROPRIATIONS	EXPENDITURES FOR ALLOCATION TO A SPECIAL FUND		
		2014	2013	
Support	15 535_	15 535_	11 598	
TOTAL FOR THE PORTFOLIO	15 535	15 535	11 598	

REVENUE BY CATEGORY, SUBCATEGORY AND SUB-SUBCATEGORY

	2014	2013
Duties and permits		
Alcoholic beverages		
Retailers	22 959	22 366
Industrial beverage production	898	856
	23 857	23 222
Publicity contests and amusement machines		
Publicity contests	4 705	4 972
Amusement machines	1 986	2 124
Bingo	1 320	1 410
Lotteries	5 057	5 140
Races	68_	57
	13 136	13 702
Other		
Case studies	851	790
Organization - Combat sports events	327	747
Permits for the possession of explosives	416	402
Miscellaneous	29	29
	1 623	1 968
Total duties and permits	38 615	38 892
Miscellaneous revenue		
Sales of goods and services		
Auditing fees - Past convictions	497	518
Room and board	3 535	2 752
Reconciliation and investigation - Police conduct and ethics	994	972
Miscellaneous	39	55
	5 065	4 296
Interest		
Miscellaneous	29	38
	29	38
Fines and forfeitures		
Seizure of money - Drugs and narcotics	3 993	3 176
Miscellaneous	63	17
	4 056	3 192

REVENUE BY CATEGORY, SUBCATEGORY AND SUB-SUBCATEGORY (cont'd)

Fiscal year ended March 31, 2014 (in thousands of dollars)

	2014	2013
Miscellaneous revenue (cont'd)		
Recoveries		
Prior years' expenditures	1 579	6 495
Prior years' subsidies	1 304	407
Recovery - Police Services - CARRA	340	535
Miscellaneous	4	20
	3 227	7 456
Total miscellaneous revenue	12 378	14 983
Total own-source revenue	50 993	53 875
Federal government transfers		
Other programs		
Financial assistance - Disasters	4 820	1 007
Total federal government transfers	4 820	1 007
Total revenue	55 813	54 881

Note: This revenue excludes operations related to specified purpose accounts under the portfolio's responsibility (See Part A, Point 4).

APPROPRIATIONS, EXPENDITURES AND INVESTMENTS BY PROGRAM

Fiscal year ended March 31, 2014 (in thousands of dollars)

PROGRAMS	AUTHORIZED APPROPRIA- TIONS	EXPENDITURES	INVESTMENTS	UNEXPENDED APPROPRIA- TIONS	EXCESS
PROGRAM 1					
Security, Prevention and Internal Management					
Voted	610 249	580 858	6 698	22 693	
Permanent	50 266	50 266			
Not requiring appropriations		5 414			
	660 514	636 537	6 698	22 693	
PROGRAM 2					
Sûreté du Québec					
Voted	657 831	641 516	16 315		
Permanent	3 993	3 993			
Not requiring appropriations		12 176			
	661 824	657 684	16 315		
PROGRAM 3					
Agencies Reporting to the Minister					
Voted	41 513	38 316	441	2 756	
Permanent	34	19		16	
Not requiring appropriations		113			
	41 548	38 448	441	2 771	
	1 363 886	1 332 670	23 454	25 465	-

TOTAL FOR THE PORTFOLIO

Voted Permanent Not requiring appropriations	1 309 593 54 293 1 363 886	1 260 690 54 277 17 703 1 332 670	23 454 23 454	25 449 16 25 465	-
Expenditure Loans, investments, advances and other Fixed assets	1 316 146 7 459 40 281 1 363 886	1 332 670	16 23 438 23 454	1 179 7 443 16 843 25 465	-

AUTHORIZED APPROPRIATIONS, EXPENDITURES AND OTHER COSTS BY PROGRAM, ELEMENT AND SUPERCATEGORY

Fiscal year ended March 31, 2014 (in thousands of dollars)

	AUTHORIZED APPROPRIA - TIONS		EXPENDED /	APPROPRIATIONS		
		INVESTMEI	NTS	EXPENDITURES requ	uiring appropriations	
PROGRAMS Elements		Loans, investments, advances and other	Fixed assets	Remuneration	Operating	

Security, Prevention and Internal Management

PROGRAM 1

Mission: Administration and Justice

 Administration and Management Support Services 	64 942			18 081	2 909
Permanent(1)	10				10
2. Correctional Services	309 499			232 793	75 819
3. Forensic Examinations	9 350			7 493	1 853
4. Police, Security and Protection	53 490	2		26 373	6 291
5. Public Safety and Fire Prevention	15 836			11 199	2 375
Permanent(2)	50 256			2 675	1 744
 Central Management Items Amortization of fixed assets 	157 133		6 696	37 833	90 032
TOTAL	660 514	2	6 696	336 447	181 032
(1) Executive Power Act (CQLR, chapter E-18).					

(2) Civil Protection Act (CQLR, chapter S-2.3).

PROGRAM 2 Mission: Administration and Justice		Sûreté du Québec			
 Protection of Society, People and their Property Permanent(1) 	417 808 3 993	5		214 240 3 993	13 259
2. Internal Management and Support Amortization of fixed assets	240 023	1	16 309	52 369	86 235
TOTAL	661 824	6	16 309	270 602	99 493

(1) Act respecting the forfeiture, administration and appropriation of proceeds and instruments of unlawful activity (CQLR, chapter C-52.2).

EXPENDED APPROPRIATIONS (cont'd)			=	UNEXPENDE	D APPROPRIAT	ONS (EXCESS)	EXPENDITURES NOT REQUIRING APPROPRIATIONS	
EXPENDITURES requiring appropriations (cont'd)				SUSPENSION OF RIGHT TO COMMIT	CARRY- OVERS	LAPSED (EXCESS)		
Doubtful accounts and other allowances	Transfer	Allocation to a special fund	Debt service					

The objective of this program is to plan, administer and coordinate the resources required for program management. Its objective is also to protect society by encouraging it to participate in the administration of justice and by ensuring services for adults on probation, in custody and on parole, which will facilitate their reintegration, to provide a variety of expert advice of a legal nature, ensure the security of persons and their property as well as certain government buildings, inspect police forces and fund aboriginal police services. It includes a central management system in which expenses for elements of this program and certain other programs sponsored by the Department are recorded.

43 931			1	20	
874			3	10	
20 759			4	64	
2 243 45 837			2	16	
	 		923	21 648	5 414
- 113 644	 	-	935	21 759	5 414

The objective of this program is to protect society, people and their property.

	190 304				
	85 109				12 176
 	275 413	-	_	_	 12 176

AUTHORIZED APPROPRIATIONS, EXPENDITURES AND OTHER COSTS BY PROGRAM, ELEMENT AND SUPERCATEGORY (cont'd)

	AUTHORIZED APPROPRIA - TIONS		EXPENDED APPROPRIATIONS						
		INVEST	MENTS	EXPENDITURES requi	ring appropriations				
PROGRAMS Elements	-	Loans, investments, advances and other	Fixed assets	Remuneration	Operating				
PROGRAM 3 Mission: Administration and Justice		Agencies Report	ing to the Minister						
 Régie des alcools, des courses et des jeux 	18 067	8	412	12 308	2 876				
Permanent(1) Permanent(2) Amortization of fixed assets	31 3								
2. Commission québécoise des libérations conditionnelles	4 842			3 446	1 337				
3. Coroner's Office	7 385			4 748	2 540				
4. Police Ethics Commissioner	3 385			2 884	453				
5. Comité de déontologie policière	1 874		16	1 280	535				
6. Anti-Corruption Commissioner	5 961		5	4 598	1 311				
TOTAL(1) Financial Administration Act (CQLR, chapter A-(2) Act respecting lotteries, publicity contests and a		8 QLR, chapter L-6).	434	29 264	9 052				
TOTAL FOR THE PORTFOLIO									
Voted	1 309 593	16	23 438	629 646	287 824				
Permanent Amortization of fixed assets	54 293			6 668	1 753				
TOTAL	1 363 886	16	23 438	636 313 ⁽¹⁾	289 578				
(1) Remuneration expenditure includes \$63 705K i SUMMARY OF EXPENDITURES BY SUPERCATE		iblic servants and ma	anagement staff men	EXPENDITURES					
			REQUIRING APPROPRIA - TIONS	NOT REQUIRING APPROPRIA - TIONS =	TOTAL				
Remuneration Operating Doubtful accounts and other allowances			636 313 289 578 19	17 703	636 313 307 280 19				
Transfer Allocation to a special fund Debt service			113 644 275 413		113 644 275 413				

EXPENDED APPROPRIATIONS (cont'd)			=	UNEXPENDE	D APPROPRIATIC	ONS (EXCESS)	EXPENDITURES NOT REQUIRING APPROPRIATIONS
EXPENDITURES requiring appropriations (cont'd)			SUSPENSION OF RIGHT TO COMMIT	CARRY- OVERS	LAPSED (EXCESS)		
Doubtful accounts and other allowances	Allocation to a special Transfer fund	Debt service					

The objective of this program is to fund activities with regard to monitoring the sale and production of alcohol, gambling and amusement machines, horse racing, and combat sports. The program also seeks to protect society while encouraging the social reintegration of the detainee, act in the event of death occurring in obscure or violent circumstances, and process complaints against police officers relating to their duties.

19						2 463 12	
						3	11
					28	32	
					15	81	
					36	12	
					37	6	
				 	35	11	
19 _		<u> </u>		 	151	2 621	11
	67 807	275 413			1 085	24 364	
19	45 837	213413			1 065	24 364 16	17 70
	113 644	275 413	_	 -	1 085	24 379	17 70

CHANGE IN INITIAL APPROPRIATIONS BY PROGRAM

ROGRAMS	INIT	TAL APPROPRIATIONS		
	Voted and Permanent	Already voted		
		Carry-overs	Voted on over more than one year	
Program 1 - Security, Prevention and Internal Management				
Voted	602 249			
Permanent	4 414			
	606 663			
rogram 2 - Sûreté du Québec				
Voted	635 987			
Permanent	·			
	635 987			
rogram 3 - Agencies Reporting to the Minister				
Voted	36 573			
Permanent	34			
	36 607			
OTAL FOR THE PORTFOLIO Voted	1 274 809			
Permanent	4 448			
· ·····				

5	SUPPLEMENTARY APPROPRIA	TIONS	+,(-)	TRANSFERS AND JURISDICTION CHANGES	+	ADDITIONAL PERMANENT APPROPRIATIONS	=	AUTHORIZED APPROPRIATIONS
Associated with net voted appropriations	Associated with proceeds from sales	Allotted by rulings						
				7 999		45 852		610 249 50 266
				7 999		45 852		660 514
397		3 993_		21 447				657 831 3 993
397		3 993		21 447				661 824
				4 941				41 513 34
				4 941				41 548
397		3 993		34 387		45 852		1 309 593 54 293
397		3 993		34 387		45 852		1 363 886

TRANSFER EXPENDITURES BY BENEFICIARY AND CATEGORY

PROGRAMS	AUTHORIZED APPROPRIATIONS	TRANSFER EXPENDITURES			
		Enterprises -	Health and social services +institutions _+		
Program 1 - Security, Prevention and Internal Management					
Aboriginal Police Services	30 419				
Analytical Framework for Prevention and Mitigation of Important Natural Risks	777				
Combatting Illegal Trade in Tobacco Products	6 388				
Crime Prevention, Security and Victim Assistance	18 797				
Fire Safety Coverage Plans	807				
Police and Firefighter Training	7 045				
Public Safety	46 012	2 593			
Street Gangs	2 118		175		
Other	1 360				
Total for Program 1	113 722	2 594	175		
Total appropriations and expenditures	113 722	2 594	175		

	TRANSFER EXPENDITURES (cont'd)								
School boards and educational establishments	+ Municipalities	Non-profit + organizations	+ Individuals	Government enterprises and + agencies	=	Total 2013			
	30 409				30 409	27 786			
300	477				777	1 841			
	6 300	15		23	6 338	6 672			
	5 339	13 419		34	18 791	28 032			
	796				796	861			
				7 045	7 045	7 056			
	33 976	276	9 167		46 012	27 481			
	285	1 657			2 117	1 914			
11	142	1 216			1 359	15 575			
301	77 723	16 583	9 167	7 102	113 644	117 220			
301	77 723	16 583	9 167	7 102	113 644	117 220			

TRANSFER EXPENDITURES BREAKDOWN BY EXPENDITURE CATEGORY

Fiscal year ended March 31, 2014 (in thousands of dollars)

	AUTHORIZED APPROPRIATIONS	TRANSFER EXPENDITURES	
		2014	2013
Operating	6 589	6 589	6 589
Capital	1 226	1 222	389
Support	105 907	105 833	110 241
TOTAL FOR THE PORTFOLIO	113 722	113 644	117 220

EXPENDITURES FOR ALLOCATION TO A SPECIAL FUND BREAKDOWN BY EXPENDITURE CATEGORY

	AUTHORIZED APPROPRIATIONS	EXPENDITURES FOR ALLOCATION TO A SPECIAL FUND	
		2014	2013
Remuneration	220 005	220 005	216 366
Operating	50 481	50 481	51 749
Capital	4 928	4 928	4 821
TOTAL FOR THE PORTFOLIO	275 413	275 413	272 936

TRANSPORTS

REVENUE BY CATEGORY, SUBCATEGORY AND SUB-SUBCATEGORY

	2014	2013
Duties and permits		
Motor vehicles		
Registration fees	32 117	30 639
Public commercial transport	288	459
Inspection and updating fees - Category A1	2 697	2 451
Inspection and updating fees - Category A2	2 719	2 539
Inspection and renewal fees - Transportation	99	163
	37 920	36 252
Other		
Transfer of licences	625	550
	625	550
Total duties and permits	38 545	36 801
Miscellaneous revenue		
Sales of goods and services		
Disposal of surplus		863
Land and buildings	296	(1 434)
Rental of land and buildings	256	730
Publication fees - Licence applications	106	102
Québec Central Railway	63	69
Laboratory analysis	105	104
Miscellaneous	103_	64
	929	498
Interest		
Miscellaneous	(1)	6
	(1)	6
Fines and forfeitures		
Alco-frein	423	729
Miscellaneous	2	20
	425	749
Recoveries		
Prior years' expenditures	6 776	5 790
Prior years' subsidies	678	2 011
Miscellaneous	(33)	(2)
	7 421	7 800
Total miscellaneous revenue	8 774	9 053
Total own-source revenue	47 319	45 854

REVENUE BY CATEGORY, SUBCATEGORY AND SUB-SUBCATEGORY (cont'd)

Fiscal year ended March 31, 2014 (in thousands of dollars)

	201	4 2013
Federal government transfers		
Other programs Maintenance of federal roads	5	3146_
Total federal government transfers	5	3 146
Total revenue	47 37	1 46 000

Note: This revenue excludes operations related to specified purpose accounts under the portfolio's responsibility (See Part A, Point 4).

APPROPRIATIONS, EXPENDITURES AND INVESTMENTS BY PROGRAM

Fiscal year ended March 31, 2014 (in thousands of dollars)

PROGRAMS	AUTHORIZED APPROPRIA- TIONS	EXPENDITURES	INVESTMENTS	UNEXPENDED APPROPRIA- TIONS	EXCESS
PROGRAM 1					
Infrastructures and Transportation Systems					
Voted	691 958	618 594	23 467	49 896	
Permanent					
Not requiring appropriations		11 789			
	691 958	630 384	23 467	49 896	
PROGRAM 2					
Administration and Corporate Services					
Voted	244 396	66 909	5 835	171 652	
Permanent	137	42		95	
Not requiring appropriations		11 110			
	244 534	78 061	5 835	171 747	
	936 491	708 445	29 302	221 643	-

TOTAL FOR THE PORTFOLIO

Voted	936 354	685 504	29 302	221 548	
Permanent	137	42		95	
Not requiring appropriations		22 899			
	936 491	708 445	29 302	221 643	-

Expenditure	690 680	708 445		5 135	
Loans, investments, advances and other	165 200			165 200	
Fixed assets	80 611		29 302	51 309	
	936 491	708 445	29 302	221 643	-

AUTHORIZED APPROPRIATIONS, EXPENDITURES AND OTHER COSTS BY PROGRAM, ELEMENT AND SUPERCATEGORY

	AUTHORIZED APPROPRIA - TIONS	EXPENDED APPROPRIATIONS			
PROGRAMS Elements	_	INVESTMEN Loans, investments, advances and other	NTS Fixed assets	EXPENDITURES requ Remuneration	iring appropriation
PROGRAM 1 Mission: Economy and Environment		Infrastructures and T	ransportation S	Systems	
 Land Transportation Amortization of fixed assets Inventory comsumption 	523 048		6 227	48 927	303 634
 Maritime Transportation Amortization of fixed assets 	101 360		108	911	49
 Air Transportation Amortization of fixed assets 	55 974		16 932	955	4 690
 Commission des transports du Québec Amortization of fixed assets 	11 575		200	8 526	1 882
TOTAL	691 958		23 467	59 320	310 255
PROGRAM 2 Mission: Economy and Environment		Administration and C	orporate Servic	ces	
1. Administration Permanent(1)	9 500 10		15	7 935	598 10
 Corporate Services Permanent(2) Amortization of fixed assets 	227 060 128		5 804	39 373	12 224
	7 000		15	5 358	691
3. Planning, Research and Development	7 836	<u></u>			

EXPENDED APPROPRIATIONS (cont'd)			=	UNEXPENDE		DNS (EXCESS)	EXPENDITURES NOT REQUIRING APPROPRIATIONS	
EXPENDITURES requiring appropriations (cont'd)				SUSPENSION OF RIGHT TO COMMIT	CARRY- OVERS	LAPSED (EXCESS)		
Doubtful accounts and other allowances	Transfer	Allocation to a special fund	Debt service					

The objective of this program is to ensure the improvement, reparation and maintenance of transportation infrastructures and to ensure the development of transportation infrastructures. It also aims to establish policies and regulations concerning transportation of people and merchandise, to provide financial assistance to agencies offering transportation services, to deliver transportation or leasing permits for different modes of transportation and to administer the Register of Owners and Operators of Heavy Vehicles.

148 797	3 147			365	11 951	2 524 1 059
94 180				6	6 106	134
2 895				104	30 397	6 446
			353	343	271	1 626
- 245 872	3 147	-	353	818	48 726	11 789

This program provides various management and management support services for activities of the Department and ensures the formulation of plans for the transportation of persons and goods. The objective is also to promote expertise by supporting research and development activities.

	398			66	471	16	
32				503	1 391	167 766 95	11 110
	332			1 045	368	27	
32	730	-	-	1 614	2 229	167 903	11 110

AUTHORIZED APPROPRIATIONS, EXPENDITURES AND OTHER COSTS BY PROGRAM, ELEMENT AND SUPERCATEGORY (cont'd)

Fiscal year ended March 31, 2014

(in thousand	is of c	dollars)
--------------	---------	---------	---

	AUTHORIZED APPROPRIA - TIONS		EXPENDED /	APPROPRIATIONS	
		INVEST	MENTS	EXPENDITURES requi	iring appropriations
PROGRAMS Elements		Loans, investments, advances and other	Fixed assets	Remuneration	Operating
TOTAL FOR THE PORTFOLIO					
Voted Permanent Amortization of fixed assets Inventory comsumption	936 354 137		29 302	111 987	323 768 10
TOTAL	936 491	-	29 302	111 987 ⁽¹⁾	323 778

(1) Remuneration expenditure includes \$10 628K in wages for 100 senior public servants and management staff members.

SUMMARY OF EXPENDITURES BY SUPERCATEGORY		EXPENDITURES				
	REQUIRING APPROPRIA - TIONS	NOT REQUIRING APPROPRIA - TIONS	= TOTAL			
Remuneration	111 987		111 987			
Operating	323 778	22 899	346 677			
Doubtful accounts and other allowances	32		32			
Transfer	246 602		246 602			
Allocation to a special fund	3 147		3 147			
Debt service						
	685 546	22 899	708 445			

EX	EXPENDED APPROPRIATIONS (cont'd)				UNEXPENDED	APPROPRIATIO	NS (EXCESS)	EXPENDITURES NOT REQUIRING APPROPRIATIONS
EXPEN	EXPENDITURES requiring appropriations (cont'd)			SUSPENSION OF RIGHT TO COMMIT	CARRY- OVERS	LAPSED (EXCESS)		
Doubtful accounts and other allowances	Transfer	Allocation to a special fund	Debt service					
32	246 602	3 147			1 967	3 047	216 534 95	21 840 1 059
32	246 602	3 147			1 967	3 047	216 629	22 899

CHANGE IN INITIAL APPROPRIATIONS BY PROGRAM

PROGRAMS	INITIAL APPROPRIATIONS			
	Voted and Permanent	Already voted		
		Carry-overs	Voted on over more than one year	
Program 1 - Infrastructures and Transportation Systems				
Voted Permanent	684 138	361		
	684 138	361		
Program 2 - Administration and Corporate Services				
Voted Permanent	251 942 137	23		
	252 079	23		
TOTAL FOR THE PORTFOLIO				
Voted	936 080	384		
Permanent	137			
	936 217	384	-	

S Associated with net voted appropriations	UPPLEMENTARY APPROPRI/ Associated with proceeds from sales	ATIONS Allotted by rulings	+,(-)	TRANSFERS AND JURISDICTION CHANGES	+	ADDITIONAL PERMANENT APPROPRIATIONS	=	AUTHORIZED APPROPRIATIONS
				7 458 7 458 (7 568)				691 958 691 958 244 396 137
				(7 568) (110) (110)				<u>936 354</u> 137 936 491

TRANSFER EXPENDITURES BY BENEFICIARY AND CATEGORY

PROGRAMS	AUTHORIZED APPROPRIATIONS	TRANSFER EXPENDITURES		
		Enternisee	Health and social services + institutions +	
		Enterprises	+ <u>Institutions</u> +	
Program 1 - Infrastructures and Transportation Systems				
Air Transportation	2 895	1 441		
Assistance for Adapting Vehicles to Handicapped Persons	8 500			
Financial Assistance for the Local Road System	35 950			
Land Transportation	21 709	6 852		
Maritime Transportation	4 852			
Public Transportation: Adapted Transportation for Handicapped Persons	79 714			
Rail Transport	1 974	1 974		
Road Network Maintenance	950			
Société des Traversiers du Québec	89 328			
Total for Program 1	245 872	10 267		
Program 2 - Administration and Corporate Services				
Assistance for Transport-related Research and Development	332			
Other	400	16		
Total for Program 2	732	16		
Total appropriations and expenditures	246 604	10 283		

	TRANSFER EXPENDITURES (cont'd)					
School boards and educational establishments +	Municipalities +	Non-profit organizations	+ Individuals	Government enterprises and + agencies	=	Total 2013
	401	187	866		2 895	3 361
				8 500	8 500	8 484
	35 950				35 950	6 783
	2 833	12 024			21 709	18 640
	4 722	130			4 852	4 905
	79 712	3			79 714	93 480
					1 974	1 745
	950				950	1 214
				89 328	89 328	90 126
	124 568	12 344	866	97 828	245 872	228 737
118		214			332	1 105
14	29	338		1	398	400
131	29	552	-	1	730	1 505
131	124 597	12 896	866	97 829	246 602	230 242

TRANSFER EXPENDITURES BREAKDOWN BY EXPENDITURE CATEGORY

Fiscal year ended March 31, 2014 (in thousands of dollars)

	AUTHORIZED APPROPRIATIONS	TRANSFER EXPENDITURES	
		2014	2013
Remuneration	43 971	43 969	32 238
Operating	45 359	45 359	50 765
Capital	14 198	14 198	18 353
Interest	1 773	1 773	4 754
Support	141 304	141 304	124 133
TOTAL FOR THE PORTFOLIO	246 604	246 602	230 242

EXPENDITURES FOR ALLOCATION TO A SPECIAL FUND BREAKDOWN BY EXPENDITURE CATEGORY

	AUTHORIZED APPROPRIATIONS	EXPENDITURES FOR ALLOC A SPECIAL FUND	
		2014	2013
Capital	2 819	2 819	310
Interest	328	328	127
TOTAL FOR THE PORTFOLIO	3 147	3 147	437

REVENUE BY CATEGORY, SUBCATEGORY AND SUB-SUBCATEGORY

Fiscal year ended March 31, 2014 (in thousands of dollars)

	2014	2013
Miscellaneous revenue		
Sales of goods and services		
Miscellaneous	8	6
Recoveries		
Miscellaneous	46	20
		20
Total miscellaneous revenue	54	26
Total own-source revenue	54	26
Total revenue	54	26

Note: This revenue excludes operations related to specified purpose accounts under the portfolio's responsibility (See Part A, Point 4).

APPROPRIATIONS, EXPENDITURES AND INVESTMENTS BY PROGRAM

Fiscal year ended March 31, 2014 (in thousands of dollars)

PROGRAMS	AUTHORIZED APPROPRIA- TIONS	EXPENDITURES	INVESTMENTS	UNEXPENDED APPROPRIA- TIONS	EXCESS
PROGRAM 1					
Labour					
Voted	40 551	35 911	303	4 337	
Permanent	1			1	
Not requiring appropriations		134	. <u> </u>		
	40 551	36 045	303	4 337	
	40 551	36 045	303	4 337	-

TOTAL FOR THE PORTFOLIO

Voted	40 551	35 911	303	4 337	
Permanent	1			1	
Not requiring appropriations		134			
	40 551	36 045	303	4 337	-

Expenditure	36 987	36 045		1 076	
Loans, investments, advances and other	1 571			1 571	
Fixed assets	1 993		303	1 690	
	40 551	36 045	303	4 337	-

AUTHORIZED APPROPRIATIONS, EXPENDITURES AND OTHER COSTS BY PROGRAM, ELEMENT AND SUPERCATEGORY

	AUTHORIZED APPROPRIA - TIONS		EXPENDED APPROPRIATIONS			
			TMENTS	EXPENDITURES requi	ring appropriation	
PROGRAMS Elements	-	Loans, investments, advances and other	Fixed assets	Remuneration	Operating	
PROGRAM 1 Mission: Administration and Justice		Labour				
1. Labour Relations	24 788		160	8 863	5 221	
Permanent(1)	24 788		100	0 000	5 22 1	
Amortization of fixed assets						
2. Commission de l'équité salariale	8 582		143	6 302	1 998	
Amortization of fixed assets						
Use of prepaid expenses						
 Financial Contribution of the Ministère du Travail to the Commission des relations du travail 	7 181					
TOTAL	40 551	-	303	15 164	7 219	
(1) Financial Administration Act (CQLR, chapter A-	6.001).					
TOTAL FOR THE PORTFOLIO						
Voted	40 551		303	15 164	7 219	
Permanent	1					
Amortization of fixed assets						
Use of prepaid expenses						
TOTAL	40 551		303	15 164 ⁽¹⁾	7 219	
(1) Remuneration expenditure includes \$2 235K in	wages for 20 senior publ	ic servants and man	agement staff membe	rs.		
	5 poor		0			
SUMMARY OF EXPENDITURES BY SUPERCATE	CORY			EXPENDITURES		
DOMINANT OF EAFENDITURES DI SUFERCATE						

	REQUIRING APPROPRIA - TIONS	NOT REQUIRING APPROPRIA - TIONS	TOTAL
Remuneration	15 164		15 164
Operating	7 219	134	7 352
Doubtful accounts and other allowances			
Transfer	6 715		6 715
Allocation to a special fund	6 813		6 813
Debt service			
	35 911	134	36 045

EXP	ENDED APPROP	RIATIONS (cont'd)	=	UNEXPENDE	D APP	ROPRIATIO	NS (EXCESS)	EXPENDITURES NOT REQUIRING APPROPRIATIONS
EXPEND	DITURES requiring	appropriations (co	ont'd)		SUSPENSION OF RIGHT TO COMMIT		CARRY- OVERS	LAPSED (EXCESS)	
Doubtful accounts and other allowances	Transfer	Allocation to a special fund	Debt service						

The objective of this program is to develop, implement, supervise the application and coordinate the execution of policies and measures regarding minimum working conditions, labour relations and pay equity.

3 411	418				6 715	
1						
7	100					
/	133					
368				6 813		
				0010		
3 797				6.913	6 715	
5 787				0013	0715	
3 786	551			6 813	6 715	
1						
3 787	551	-	-	6 813	6 715	-
	1 7 368 <u>3 787</u> 3 786 1	1 133 7 368 551 3787 551 3786 1	1 133 7 368 - 551 3787 551 3786 1	1 133 7 368 <u>551</u> <u>3787</u> 551 <u>3786</u> 1	1 133 7 6 813 551 3787 6 813 551 3786 1	$\begin{array}{c ccccccccccccccccccccccccccccccccccc$

CHANGE IN INITIAL APPROPRIATIONS BY PROGRAM

PROGRAMS		TIAL APPROPRIATIONS	
	Voted and Permanent	Already v	roted
		Carry-overs	Voted on over more than one year
Program 1 - Labour			
Voted Permanent	33 993 1		
	33 994		
TOTAL FOR THE PORTFOLIO			
Voted	33 993		
Permanent	1		
	33 994		

Associated with	SUPPLEMENTARY APPROPRIA Associated with	ATIONS	+,(-)	TRANSFERS AND JURISDICTION CHANGES	+	ADDITIONAL PERMANENT APPROPRIATIONS	=	AUTHORIZED APPROPRIATIONS
net voted appropriations	proceeds from sales	Allotted by rulings						
				6 558				40 551 1
				6 558				40 551
				6 558				40 551 1
-				6 558				40 551

TRANSFER EXPENDITURES BY BENEFICIARY AND CATEGORY

PROGRAMS	AUTHORIZED APPROPRIATIONS	TRANSFER EXPENDITURES	
		Health and social services Enterprises + institutions	+
Program 1 - Labour			
Fight against Crime in the Construction Industry	1 200		
Fight against Moonlighting and Tax Evasion in the Construction Industry	5 347		
Other	325		
Total for Program 1	6 872		
Total appropriations and expenditures	6 872		

				TRAN	ISFE	ER EXPENDITURE	6 (co	nt'd)			
School boards and educational establishments	+	Municipalities	+	Non-profit organizations	+_	Individuals	+_	Government enterprises and agencies	=	Total 2014	Total 2013
								1 200		1 200	3 226
								5 228		5 228	7 500
				288	_		_			288	294
		-		288	_	-	_	6 428		6 715	11 020
-		-		288		-		6 428		6 715	11 020

TRANSFER EXPENDITURES BREAKDOWN BY EXPENDITURE CATEGORY

Fiscal year ended March 31, 2014 (in thousands of dollars)

	AUTHORIZED APPROPRIATIONS	TRANSFER EXF	PENDITURES
		2014	2013
Remuneration	6 237	6 237	8 501
Operating	191	191	2 225
Support	444	288	294
TOTAL FOR THE PORTFOLIO	6 872	6 715	11 020

EXPENDITURES FOR ALLOCATION TO A SPECIAL FUND BREAKDOWN BY EXPENDITURE CATEGORY

	AUTHORIZED APPROPRIATIONS	EXPENDITURES FOR A SPECIAL	
		2014	2013
Remuneration	5 530	5 246	5 584
Operating	1 651	1 567	1 669
TOTAL FOR THE PORTFOLIO	7 181	6 813	7 253

4. SPECIFIED PURPOSE ACCOUNTS

REVENUE FOR SPECIFIED PURPOSE ACCOUNTS

Fiscal year ended March 31, 2014 (in thousands of dollars)

(In thousands of dollars)					
	Miscellaneous revenue	+	Federal government transfers	= TOTAL = 2014	TOTAL 2013
NATIONAL ASSEMBLY					
National Assembly own-source revenue	845			845	157
Total for the portfolio	845	. <u> </u>		845	157
AFFAIRES MUNICIPALES, RÉGIONS ET OCCUPATION DU TERRITOIRE					
Infrastructure Stimulation Fund					986
Infrastructures 2005			7 947	7 947 ⁽¹⁾	19 030
Infrastructures 2008			85 802	85 802	83 288
Total for the portfolio			93 748	93 748	103 304
AGRICULTURE, PÊCHERIES ET ALIMENTATION					
Financing of agricultural risk management programs			118 440	118 440 ⁽²⁾	135 887
Financing of certain activities in agriculture and fisheries sectors	6 421			6 421	5 690
Financing of periodic assistance to Standardbred breeders program	121			121	
Training, partnership and special events organization	2 730			2 730	2 673
Total for the portfolio	9 272		118 440	127 712	144 250
CONSEIL DU TRÉSOR ET ADMINISTRATION GOUVERNEMENTALE					
Training, partnership and special events organization	85			85	369
Total for the portfolio	85			85	369
CONSEIL EXÉCUTIF					
Training, partnership and special events organization	66			66	131
Total for the portfolio	66			66	131
CULTURE ET COMMUNICATIONS					
Application of the policy to integrate arts into the architecture and environment of government buildings and sites and public buildings and sites	1 800			1 800	1 864
Financing of independent service units	1 025			1 025	1 109
Infrastructure Stimulation Fund			129	129	3 571
Infrastructures 2008			9 986	9 986 ⁽³⁾	650
Support for the Orchestre symphonique de Montréal	8 500		<u> </u>	8 500	8 500
Total for the portfolio	11 324		10 114	21 439	15 694

(1) The decrease is due primarily to the fact that certain projects of lesser scope, approved under the Canada-Québec Infrastructure Program Agreement – Municipal Rural Infrastructure Fund (MRIF), could not be completed at March 31, 2014. Order in Council 219-2014 postpones the agreement end date to March 31, 2015.

(2) The decrease is due primarily to the decrease in agricultural producers' claims under the AgriStability and AgriInsurance programs.

(a) The increase is due primarily to the expansion work performed on the Musée national des beaux-arts du Québec under the Canada-Québec Infrastructure Program Agreement's Building Canada Fund—Major Infrastructure Component.

REVENUE FOR SPECIFIED PURPOSE ACCOUNTS (cont'd)

Fiscal year ended March 31, 2014 (in thousands of dollars)

	Miscellaneous revenue +	Federal government transfers =	TOTAL 2014	TOTAL 2013
DÉVELOPPEMENT DURABLE, ENVIRONNEMENT, FAUNE ET PARCS				
Financing of independent service units	2 274		2 274	2 445
Training, partnership and special events organization	2 620	867	3 487	1 911
Total for the portfolio	4 895	867	5 761	4 356
ÉDUCATION, LOISIR ET SPORT				
Financing of Cree and Kativik school board immoveables and the Naskapi school		9 983	9 983 (4)	29 529
Instruction in the language of the minority and second language instruction		28 776	28 776	20 948
Training in federal penitentiaries		4 063	4 063	5 614
Training, partnership and special events organization	28	1 365	1 393	1 060
Total for the portfolio	28	44 187	44 216	57 151
EMPLOI ET SOLIDARITÉ SOCIALE				
Financing of pilot projects for older workers		7 997	7 997	9 595
Training, partnership and special events organization	141		141	189
Total for the portfolio	141	7 997	8 138	9 784
ENSEIGNEMENT SUPÉRIEUR, RECHERCHE, SCIENCE ET TECHNOLOGIE				
Knowledge infrastructure program		2 806	2 806 ⁽⁵⁾	25 193
Training, partnership and special events organization	340	6 300	6 640	
Total for the portfolio	340	9 106	9 446	25 193
FINANCES ET ÉCONOMIE				
Application of the agreement governing the transfer of revenue of a portion of the federal gasoline excise tax and additional amount provided for under Bill C-66		463 550	463 550	463 550
Training, partnership and special events organization	430		430	671
Total for the portfolio	430	463 550	463 980	464 221
IMMIGRATION ET COMMUNAUTÉS CULTURELLES				
Training, partnership and special events organization	3 396		3 396	4 594
Total for the portfolio	3 396		3 396	4 594
JUSTICE				
Application of the Accord governing the Contraventions Act Training, partnership and special events organization		544	544	543 10
Total for the portfolio		544	544	553
RELATIONS INTERNATIONALES, FRANCOPHONIE ET COMMERCE EXTÉRIEUR				
Training, partnership and special events organization	1 034		1 034	225
Total for the portfolio	1 034	-	1 034	225

(4) The decrease is due notably to the fact that the expenditures funded were lower in 2013-2014.

(5) The decrease is due to the end of the Canada-Québec Agreement—Knowledge infrastructure program.

Fiscal year ended March 31, 2014 (in thousands of dollars)

	Miscellaneous revenue +	Federal government transfers =	TOTAL 2014	TOTAL 2013
RESSOURCES NATURELLES				
Accessibility to public-domain lands with recognized wildlife and multi-resource potential	224		224	
Maintaining accessibility to public-domain lands with a wildlife or multi-resource vocation				7 393
Mining site protection, safety, redevelopment and restoration financing measures				193
Training, partnership and special events organization	507		507	2 756
Total for the portfolio	731		731	10 342
SANTÉ ET SERVICES SOCIAUX				
Car-accident-related health services costs	86 524		86 524 (6)	111 541
Financing of services to less autonomous seniors	29 633		29 633	29 876
Financing of the assistance program for pathological gamblers	22 165		22 165	22 146
Implementation of the health and social services network automation plan	16 599		16 599	16 578
Training, partnership and special events organization	107	6 983	7 089	9 929
Total for the portfolio	155 028	6 983	162 011	190 070
SÉCURITÉ PUBLIQUE				
Administration of the Firearms Act		5 354	5 354	5 510
Financing of independent service units	3 124		3 124	3 701
Financing of the assistance program for pathological gamblers	3 000		3 000	2 984
Financing of the Joint Emergency Preparedness Program		358	358	598
Training, partnership and special events organization	1 193	51 463	52 656	43 561
Total for the portfolio	7 317	57 175	64 492	56 353
TRANSPORTS				
Rail infrastructure financing				7 466
Training, partnership and special events organization	(230)	436	206	631
Total for the portfolio	(230)	436	206	8 097
TRAVAIL				
Bureau d'évaluation médicale financing	2 532		2 532	2 413
Training, partnership and special events organization	361		361	242
Total for the portfolio	2 893	<u> </u>	2 893	2 654
TOTAL	197 595	813 148	1 010 743	1 097 498

(6) The decrease is due primarily to the improvement in the road safety record.

EXPENDITURES BY MISSION FOR SPECIFIED PURPOSE ACCOUNTS

		HEALTH AND SOCIAL SERVICES	+	EDUCATION AND CULTURE
NA	TIONAL ASSEMBLY			
	tional Assembly own-source revenue			
101	tal for the portfolio			
AF	FAIRES MUNICIPALES, RÉGIONS ET OCCUPATION DU TERRITOIRE			
2 Infr	astructure Stimulation Fund			
	astructures 2005			
4 Infr	astructures 2008			
Tot	tal for the portfolio			
AG	RICULTURE, PÊCHERIES ET ALIMENTATION			
5 Fin	ancing of agricultural risk management programs			
	ancing of certain activities in agriculture and fisheries sectors			
	ancing of periodic assistance to Standardbred breeders program			
8 Tra	ining, partnership and special events organization			
Tot	tal for the portfolio			
со	NSEIL DU TRÉSOR ET ADMINISTRATION GOUVERNEMENTALE			
9 Tra	ining, partnership and special events organization			
Tot	tal for the portfolio			
со	NSEIL EXÉCUTIF			
10 Tra	ining, partnership and special events organization			
Tot	tal for the portfolio			
CU	LTURE ET COMMUNICATIONS			
	plication of the policy to integrate arts into the architecture and environment of rernment buildings and sites and public buildings and sites			1 800
12 Fin	ancing of independent service units			1 025
	astructure Stimulation Fund			129
	astructures 2008 pport for the Orchestre symphonique de Montréal			9 986
				<u> </u>
	tal for the portfolio			
	VELOPPEMENT DURABLE, ENVIRONNEMENT, FAUNE ET PARCS			
	ancing of independent service units			
	ining, partnership and special events organization			
Tot	tal for the portfolio			
ÉD	UCATION, LOISIR ET SPORT			
18 Fin	ancing of Cree and Kativik school board immoveables and the Naskapi school			9 983
	truction in the language of the minority and second language instruction			28 776
	ining in federal penitentiaries			4 063
21 Tra	ining, partnership and special events organization			1 393
Tot	tal for the portfolio			44 216

ECONOMY AND ENVIRONMENT +	SUPPORT FOR INDIVIDUALS AND FAMILIES	ADMINISTRATION + AND JUSTICE	= TOTAL	TOTAL 2013
		845	845	157
	_	845	845	157
				986 2
7 947			7 947	19 030 3 83 288 2
85 802 93 748	-		85 802 93 748	<u>83 288</u> 103 304
118 440			118 440	135 887 5
6 421 121			6 421 121	5 690 6
2 730			2 730	2 673 8
127 712	-		127 712	144 250
		85	85	369 5
	-	85	85	369
		66	66	131 10
	-	66	66	131
			1 800	1 864 1 ⁻
			1.025	1 100 11
			1 025 129	1 109 12 3 571 13
			9 986	650 14
·			8 500	8 500 15
<u> </u>			21 439	15 694
2 274			2 274	2 445 16
3 487			3 487	<u> </u>
5 761	-		5 761	4 356
			9 983	29 529 18
			28 776	20 948 19
			4 063 1 393	5 614 20 1 060 21
	-	-	44 216	57 151

EXPENDITURES BY MISSION FOR SPECIFIED PURPOSE ACCOUNTS (cont'd)

`				
		HEALTH AND SOCIAL SERVICES	+	EDUCATION AND CULTURE +
	EMPLOI ET SOLIDARITÉ SOCIALE			
22	Financing of pilot projects for older workers			
23	Training, partnership and special events organization			
	Total for the portfolio			
	ENSEIGNEMENT SUPÉRIEUR, RECHERCHE, SCIENCE ET TECHNOLOGIE			
24	Knowledge infrastructure program			
25	Training, partnership and special events organization			6 640
	Total for the portfolio			6 640
	FINANCES ET ÉCONOMIE			
26	Application of the agreement governing the transfer of revenue of a portion of the federal gasoline excise tax and additional amount provided for under Bill C-66			
27	Training, partnership and special events organization			
	Total for the portfolio			
	IMMIGRATION ET COMMUNAUTÉS CULTURELLES			
28	Training, partnership and special events organization			3 396
	Total for the portfolio			3 396
	JUSTICE			
29	Application of the Accord governing the Contraventions Act			
30	Training, partnership and special events organization			
	Total for the portfolio			
	RELATIONS INTERNATIONALES, FRANCOPHONIE ET COMMERCE EXTÉRIEUR			
31	Training, partnership and special events organization			
	Total for the portfolio			
	RESSOURCES NATURELLES			
	Accessibility to public-domain lands with recognized wildlife and multi-resource potential			
55	Maintaining accessibility to public-domain lands with a wildlife or multi-resource vocation			
	Mining site protection, safety, redevelopment and restoration financing measures Training, partnership and special events organization			
	Total for the portfolio			
	SANTÉ ET SERVICES SOCIAUX			
36	Car-accident-related health services costs	86 524		
37	Financing of services to less autonomous seniors	29 633		
38		22 165		
39		16 599		
40	Training, partnership and special events organization	7 089		
	Total for the portfolio	162 011		

141	7 997			
	7 997			
			7 997	9 595
			141	189
141	7 997		8 138	9 784
2 806			2 806	25 193
			6 640	
2 806			9 446	25 193
463 550			463 550	463 550
84		346	430	671
463 634	_	346	463 980	464 221
			3 396	4 594
	-		3 396	4 594
		544	544	543
				10
		544	544	553
1 034			1 034	225
1 034	-		1 034	225
224			224	
				7 393
507			507	193 2 756
731			731	10 342
				10 042
			86 524	111 541
			29 633	29 876
			22 165	22 146
			16 599 7 089	16 578 9 929
			162 011	190 070

EXPENDITURES BY MISSION FOR SPECIFIED PURPOSE ACCOUNTS (cont'd)

		HEALTH AND SOCIAL SERVICES	+	EDUCATION AND CULTURE +
	SÉCURITÉ PUBLIQUE			
41	Administration of the Firearms Act			
42	Financing of independent service units			
43	Financing of the assistance program for pathological gamblers			
44	Financing of the Joint Emergency Preparedness Program			
45	Training, partnership and special events organization			
	Total for the portfolio			
	TRANSPORTS			
46	Rail infrastructure financing			
47	Training, partnership and special events organization			
	Total for the portfolio			
	TRAVAIL			
48	Bureau d'évaluation médicale financing			
49	Training, partnership and special events organization			
	Total for the portfolio			
	TOTAL	162 011		75 691

ECONOMY AND ENVIRONMENT +	SUPPORT FOR INDIVIDUALS AND FAMILIES +	ADMINISTRATION AND JUSTICE =	TOTAL 2014	TOTAL 2013
		5 354	5 354	5 510 41
		3 124	3 124	3 701 42
		3 000	3 000	2 984 43
		358	358	598 44
		52 656	52 656	43 561 45
_	-	64 492	64 492	56 353
				7 466 46
206			206	631 47
206			206	8 097
		2 532	2 532	2 413 48
		361	361	242 49
<u> </u>	<u> </u>	2 893	2 893	2 654
695 773	7 997	69 271	1 010 743	1 097 498

EXPENDITURES BY SUPERCATEGORY FOR SPECIFIED PURPOSE ACCOUNTS

		TRANSFER
NATION	IAL ASSEMBLY	
Nationa	Assembly own-source revenue	
Total fo	r the portfolio	
AFFAIR	ES MUNICIPALES, RÉGIONS ET OCCUPATION DU TERRITOIRE	
Infrastru	cture Stimulation Fund	
	ictures 2005	7 947
Infrastru	ctures 2008	84 076
Total fo	r the portfolio	92 023
AGRICI	JLTURE, PÊCHERIES ET ALIMENTATION	
Financir	ng of agricultural risk management programs	117 668
	ng of certain activities in agriculture and fisheries sectors	6 421
	ng of periodic assistance to Standardbred breeders program	121
Iraining	, partnership and special events organization	814
Total fo	r the portfolio	125 024
CONSE	IL DU TRÉSOR ET ADMINISTRATION GOUVERNEMENTALE	
Training	, partnership and special events organization	
Total fo	r the portfolio	
CONSE	IL EXÉCUTIF	
0 Training	, partnership and special events organization	
Total fo	r the portfolio	
CULTU	RE ET COMMUNICATIONS	
	ion of the policy to integrate arts into the architecture and environment of government buildings and sites lic buildings and sites	
2 Financir	ng of independent service units	
	cture Stimulation Fund	129
	ictures 2008	9 986
5 Support	for the Orchestre symphonique de Montréal	8 500
Total fo	r the portfolio	18 614
DÉVEL	OPPEMENT DURABLE, ENVIRONNEMENT, FAUNE ET PARCS	
6 Financir	ng of independent service units	
7 Training	, partnership and special events organization	203
Total fo	r the portfolio	203
ÉDUCA	TION, LOISIR ET SPORT	
B Financir	ng of Cree and Kativik school board immoveables and the Naskapi school	9 983
	on in the language of the minority and second language instruction	28 417
-	in federal penitentiaries	4 063
i I raining	, partnership and special events organization	1 365
Total fo	r the portfolio	43 829

TOTAL	TOTAL	005047010	
2013	2014	OPERATING =	REMUNERATION +
157	845	726	119
157	845	726	119
986			
19 030	7 947		
83 288	85 802	1 182	543
103 304	93 748	1 182	543
135 887	118 440	308	464
5 690	6 421		
	121		
2 673	2 730	1 862	53
144 250	127 712	2 170	518
369	85	85	
369	85	85	
	66	66	
131			
131 131	66	66	<u> </u>
		<u>66</u> 869	930
131 1 864	66 1 800	869	930
131	66		
131 1 864 1 109	66 1 800 1 025	869	930
131 1 864 1 109 3 571	66 1 800 1 025 129	869	930
131 1 864 1 109 3 571 650	66 1 800 1 025 129 9 986	869	930
131 1 864 1 109 3 571 650 8 500 15 694	66 1 800 1 025 129 9 986 8 500 21 439	869 359 1 228	930 666 1 596
131 1 864 1 109 3 571 650 8 500 15 694 2 445	66 1 800 1 025 129 9 986 8 500 21 439 2 274	869 359 <u>1 228</u> 2 003	930 666 <u>1 596</u> 272
131 1 864 1 109 3 571 650 8 500 15 694	66 1 800 1 025 129 9 986 8 500 21 439	869 359 1 228	930 666 1 596
131 1 864 1 109 3 571 650 8 500 15 694 2 445 1 911 4 356	66 1 800 1 025 129 9 986 8 500 21 439 2 274 3 487 5 761	869 359 1 228 2 003 1 920	930 666 1 596 272 1 364
131 1 864 1 109 3 571 650 8 500 15 694 2 445 1 911 4 356 29 529	66 1 800 1 025 129 9 986 8 500 21 439 2 274 3 487 5 761 9 983	869 359 1 228 2 003 1 920 3 923	930 666 1 596 272 1 364 1 635
131 1 864 1 109 3 571 650 8 500 15 694 2 445 1 911 4 356 29 529 20 948	66 1 800 1 025 129 9 986 8 500 21 439 2 274 3 487 5 761 9 983 28 776	869 359 1 228 2 003 1 920	930 666 1 596 272 1 364
131 1 864 1 109 3 571 650 8 500 15 694 2 445 1 911 4 356 29 529	66 1 800 1 025 129 9 986 8 500 21 439 2 274 3 487 5 761 9 983	869 359 1 228 2 003 1 920 3 923	930 666 1 596 272 1 364 1 635

EXPENDITURES BY SUPERCATEGORY FOR SPECIFIED PURPOSE ACCOUNTS (cont'd)

		TRANSFER
	EMPLOI ET SOLIDARITÉ SOCIALE	
	Financing of pilot projects for older workers	7 997
23	Training, partnership and special events organization	
	Total for the portfolio	7 997
	ENSEIGNEMENT SUPÉRIEUR, RECHERCHE, SCIENCE ET TECHNOLOGIE	
4	Knowledge infrastructure program	2 806
5	Training, partnership and special events organization	6 453
	Total for the portfolio	9 258
6	FINANCES ET ÉCONOMIE Application of the agreement governing the transfer of revenue of a portion of the federal gasoline excise tax and	463 550
0	additional amount provided for under Bill C-66	400 000
7	Training, partnership and special events organization	
	Total for the portfolio	463 550
	IMMIGRATION ET COMMUNAUTÉS CULTURELLES	
В	Training, partnership and special events organization	
	Total for the portfolio	
	JUSTICE	
9	Application of the Accord governing the Contraventions Act	
	Training, partnership and special events organization	
	Total for the portfolio	_
	RELATIONS INTERNATIONALES, FRANCOPHONIE ET COMMERCE EXTÉRIEUR	
1	Training, partnership and special events organization	
	Total for the portfolio	
	RESSOURCES NATURELLES	
2	Accessibility to public-domain lands with recognized wildlife and multi-resource potential	
	Maintaining accessibility to public-domain lands with a wildlife or multi-resource vocation	
	Mining site protection, safety, redevelopment and restoration financing measures	
5	Training, partnership and special events organization	
	Total for the portfolio	
	SANTÉ ET SERVICES SOCIAUX	
6	Car-accident-related health services costs	86 524
7	Financing of services to less autonomous seniors	29 633
8	Financing of the assistance program for pathological gamblers	19 932
9	Implementation of the health and social services network automation plan	9 534
0	Training, partnership and special events organization	6 291
	Total for the portfolio	151 914

AL	TOTAL	TOTAL		DEMUNERATION
3	2013	2014	OPERATING =	REMUNERATION +
	0.505	7.007		
	9 595 189	7 997 141	59	82
	9 784	8 138	59	82
—				
	25 193	2 806		
25		6 640	188	
13	25 193	9 446	188	<u> </u>
50 26	463 550	463 550		
71 27	671	430	430	
	464 221	463 980	430	
-				
94 28	4 594	3 396	1 676	1 720
)4	4 594	3 396	1 676	1 720
43 29	543	544	544	
	10			
<u>i3</u>	553	544	544	<u> </u>
	225	1 034	1 034	<u> </u>
<u>25</u>	225	1 034	1 034	<u> </u>
32		224	224	
	7 393			
	193			
	2 756	507	509	(2)
12	10 342	731	733	(2)
41 36	111 541	86 524		
76 37	29 876	29 633		
	22 146	22 165	2 022	211
	16 578	16 599	7 020	44
	9 929	7 089	578	221
<u>′0</u>	190 070	162 011	9 620	477

EXPENDITURES BY SUPERCATEGORY FOR SPECIFIED PURPOSE ACCOUNTS (cont'd)

		TRANSFER	+
	SÉCURITÉ PUBLIQUE		
41	Administration of the Firearms Act		
42	Financing of independent service units		
43	Financing of the assistance program for pathological gamblers		
44	Financing of the Joint Emergency Preparedness Program	358	
45	Training, partnership and special events organization	36 037	
	Total for the portfolio	36 394	
	TRANSPORTS		
46	Rail infrastructure financing		
47	Training, partnership and special events organization		
	Total for the portfolio		
	TRAVAIL		
48	Bureau d'évaluation médicale financing		
49	Training, partnership and special events organization		
	Total for the portfolio		
		948 807	
	TOTAL	340 007	

		TOTAL	TOTAL
REMUNERATION +	OPERATING =	TOTAL 2014	TOTAL 2013
4 484	870	5 354	5 510
2 590	534	3 124	3 701
2 592	408	3 000	2 984
		358	598
6 044	10 576	52 656	43 561
15 710	12 387	64 492	56 353
	206	206	7 466 631
	206	206	8 097
1 151	1 381	2 532	2 413
198	163	361	242
1 350	1 543	2 893	2 654



SPECIAL FUNDS

1. REPORT OF SPECIAL FUNDS' EXCESS EXPENDITURE AND INVESTMENTS OVER AMOUNTS APPROVED

REPORT OF SPECIAL FUNDS' EXCESS EXPENDITURE AND INVESTMENTS OVER AMOUNTS APPROVED

Fiscal year ended March 31, 2014

By approving annual expenditure and investment estimates in the special funds budget in keeping with section 48 of the *Financial Administration Act* (CQLR, chapter A-6.001), Parliament authorizes the minister or agency responsible for a special fund to effect expenditures and investments using the amounts credited to the special fund budget. This approval is given when adopting legislation respecting appropriations or specific legislation, notably when a special fund is created. The approval is valid only for the fiscal year to which the estimates apply.

At fiscal year end, the difference between actual expenditure and investments and the amounts approved by Parliament is recognized for each special fund. Unexpended amounts of approved expenditures and investments lapse. Excess expenditure and investments of a special fund over approved estimates is subject to Parliament's approval when this fund's estimates for the following fiscal year in which this excess is recognized are adopted. A report on each excess must be included in the Public Accounts pursuant to section 86 of the *Financial Administration Act* (CQLR, chapter A-6.001).

For the fiscal year ended March 31, 2014, excess expenditure and investments of special funds over the amounts approved were noted for the following funds:

Expenditure	Investments
4 055	_
_	3 344
12 811	_
4 960 15 670 23 758	836
	4 055 — 12 811 4 960

Departmental portfolios and special funds (in thousands of dollars)	Expenditure	Investments
Justice Fund of the Administrative Tribunal of Québec	820	_
Ressources naturelles Territorial Information Fund	_	4 207
Santé et Services sociaux Fund to Finance Health and Social Services Institutions	64 373	_
Sécurité publique Police Services Fund	6 700	_
Transports Rolling Stock Management Fund	559	4 724
Travail Fund of the Commission des lésions professionnelles	1 128	365

we don't . <....

Luc Monty Deputy Minister, Finance

Québec, October 16, 2014

Schon The Elaclora

Simon-Pierre Falardeau, CPA, CA Comptroller of Finance

2. INFORMATION ON REVENUE, EXPENDITURE AND INVESTMENTS BY SPECIAL FUND

AFFAIRES MUNICIPALES, RÉGIONS ET OCCUPATION DU TERRITOIRE

REPORT OF EACH SPECIAL FUND'S EXCESS EXPENDITURE AND INVESTMENTS OVER AMOUNTS APPROVED

	FORECAST	ACTUAL 2014	EXCESS
Expenditure			
Regional Development Fund	40 000	44 055	(4 055)
	40 000	44 055	(4 055)
Investments			
Regional Development Fund			
	-	-	-

AFFAIRES MUNICIPALES, RÉGIONS ET OCCUPATION DU TERRITOIRE

REGIONAL DEVELOPMENT FUND INFORMATION ON REVENUE, EXPENDITURE AND INVESTMENTS

Fiscal year ended March 31, 2014 (in thousands of dollars)

	FORECAST	ACTUAL 2014	ACTUAL 2013
Revenue			
Revenue - Portion financed by Departmental portfolio	37 041	41 074	55 207
Other revenues	2 959	2 980	2 959
Total revenue	40 000	44 055	58 166
Expenditure			
Expenditure	40 000	44 055	58 166
Total expenditures	40 000	44 055	58 166
Surplus (deficit) for fiscal year	-	-	-
Opening cumulated surplus (deficit)			
Closing cumulated surplus (deficit)	-		

-

-

-

Investments

CONSEIL DU TRÉSOR ET ADMINISTRATION GOUVERNEMENTALE

REPORT OF EACH SPECIAL FUND'S EXCESS EXPENDITURE AND INVESTMENTS OVER AMOUNTS APPROVED

Fiscal year ended March 31, 2014

(in thousands	of	dollars)	
---------------	----	----------	--

	FORECAST	ACTUAL 2014	EXCESS
Expenditure			
Natural Disaster Assistance Fund	12 675	580	
	12 675	580	
Investments			
Natural Disaster Assistance Fund		3 344	(3 344)
	_	3 344	(3 344)

CONSEIL DU TRÉSOR ET ADMINISTRATION GOUVERNEMENTALE

NATURAL DISASTER ASSISTANCE FUND INFORMATION ON REVENUE, EXPENDITURE AND INVESTMENTS

	FORECAST	ACTUAL 2014	ACTUAL 2013
Revenue			
Revenue - Portion financed by Departmental portfolio	475	580	581
Other revenues	12 200		12 200
Total revenue	12 675	580	12 781
Expenditure			
Expenditure	12 675	580	12 781
Total expenditures	12 675	580	12 781
Surplus (deficit) for fiscal year	-	-	-
Opening cumulated surplus (deficit)			
Closing cumulated surplus (deficit)			

Investments	-	3 344	5 102

CULTURE ET COMMUNICATIONS

REPORT OF EACH SPECIAL FUND'S EXCESS EXPENDITURE AND INVESTMENTS OVER AMOUNTS APPROVED

	FORECAST	ACTUAL 2014	EXCESS
Expenditure			
Québec Cultural Heritage Fund	20 992	12 657	
	20 992	12 657	
Investments			
Québec Cultural Heritage Fund			
	-	-	-

CULTURE ET COMMUNICATIONS

QUÉBEC CULTURAL HERITAGE FUND INFORMATION ON REVENUE, EXPENDITURE AND INVESTMENTS

Fiscal year ended March 31, 2014 (in thousands of dollars)

	FORECAST	ACTUAL 2014	ACTUAL 2013
Revenue			
Revenue - Portion financed by Departmental portfolio	-	-	-
Other revenues	15 634	15 713 (1)	10 224
Total revenue	15 634	15 713	10 224
Expenditure			
Expenditure	20 992	12 657	13 778
Total expenditures	20 992	12 657	13 778
Surplus (deficit) for fiscal year	(5 358)	3 056	(3 555)
Opening cumulated surplus (deficit)	16 156	21 280	24 835
Closing cumulated surplus (deficit)	10 799	24 336	21 280

_

-

-

Investments

(1) This amount includes \$15 500K from the tobacco tax (\$10 000K in 2013).

DÉVELOPPEMENT DURABLE, ENVIRONNEMENT, FAUNE ET PARCS

REPORT OF EACH SPECIAL FUND'S EXCESS EXPENDITURE AND INVESTMENTS OVER AMOUNTS APPROVED

Fiscal year ended March 31, 2014

(in thousands of dollars)

	FORECAST	ACTUAL 2014	EXCESS
Expenditure			
Green Fund	448 218	344 283	
	448 218	344 283	
Investments			
Green Fund	6 582	6 108	
	6 582	6 108	-

DÉVELOPPEMENT DURABLE, ENVIRONNEMENT FAUNE ET PARCS

GREEN FUND INFORMATION ON REVENUE, EXPENDITURE AND INVESTMENTS

Fiscal year ended March 31, 2014 (in thousands of dollars)

Investments

	FORECAST	ACTUAL 2014	ACTUAL 2013
Revenue			
Revenue - Portion financed by Departmental portfolio	-	-	-
Other revenues	360 808	356 973 ⁽¹⁾	338 946
Total revenue	360 808	356 973	338 946
Expenditure			
Expenditure	448 218	344 283	392 874
Total expenditures	448 218	344 283	392 874
Surplus (deficit) for fiscal year	(87 410)	12 689	(53 928)
Opening cumulated surplus (deficit)	383 407	498 603	552 531
Closing cumulated surplus (deficit)	295 997	511 293	498 603

6 582

6 108

4 198

 This amount includes \$217 271K from greenhouse gas emission rights (\$200 035K in 2013) and \$123 476K from other rights and permits (\$117 662K in 2013).

REPORT OF EACH SPECIAL FUND'S EXCESS EXPENDITURE AND INVESTMENTS OVER AMOUNTS APPROVED

	FORECAST	ACTUAL 2014	EXCESS
Expenditure			
Sports and Physical Activity Development Fund	72 380	52 608	
	72 380	52 608	
Investments			
Sports and Physical Activity Development Fund			
		-	

SPORTS AND PHYSICAL ACTIVITY DEVELOPMENT FUND INFORMATION ON REVENUE, EXPENDITURE AND INVESTMENTS

Fiscal year ended March 31, 2014 (in thousands of dollars)

FORECASTACTUAL 2014ACTUAL 2013RevenuePortion financed by Departmental portfolioOther revenues60 07056 79065 336Total revenue60 07056 79065 336ExpenditureExpenditure72 38052 60853 011Total expenditures72 38052 60853 011Surplus (deficit) for fiscal year(12 310)4 18312 325Opening cumulated surplus (deficit)134 448171 460159 135Closing cumulated surplus (deficit)122 139175 643171 460				
Revenue - Portion financed by Departmental portfolio - - - Other revenues 60 070 56 790 65 336 Total revenue 60 070 56 790 65 336 Expenditure 72 380 52 608 53 011 Total expenditures 72 380 52 608 53 011 Surplus (deficit) for fiscal year (12 310) 4 183 12 325 Opening cumulated surplus (deficit) 134 448 171 460 159 135		FORECAST		ACTUAL 2013
Other revenues 60 070 56 790 65 336 Total revenue 60 070 56 790 65 336 Expenditure 72 380 52 608 53 011 Total expenditures 72 380 52 608 53 011 Surplus (deficit) for fiscal year (12 310) 4 183 12 325 Opening cumulated surplus (deficit) 134 448 171 460 159 135	Revenue			
Total revenue 60 070 56 790 65 336 Expenditure	Revenue - Portion financed by Departmental portfolio	-	-	-
Expenditure Expenditure Total expenditures 72 380 52 608 52 608 53 011 Total expenditures 72 380 52 608 52 608 53 011 Surplus (deficit) for fiscal year (12 310) 4 183 Opening cumulated surplus (deficit) 134 448 171 460 159 135	Other revenues	60 070	56 790 (1)	65 336
Expenditure 72 380 52 608 53 011 Total expenditures 72 380 52 608 53 011 Surplus (deficit) for fiscal year (12 310) 4 183 12 325 Opening cumulated surplus (deficit) 134 448 171 460 159 135	Total revenue	60 070	56 790	65 336
Expenditure 72 380 52 608 53 011 Total expenditures 72 380 52 608 53 011 Surplus (deficit) for fiscal year (12 310) 4 183 12 325 Opening cumulated surplus (deficit) 134 448 171 460 159 135				
Total expenditures 72 380 52 608 53 011 Surplus (deficit) for fiscal year (12 310) 4 183 12 325 Opening cumulated surplus (deficit) 134 448 171 460 159 135	Expenditure			
Surplus (deficit) for fiscal year (12 310) 4 183 12 325 Opening cumulated surplus (deficit) 134 448 171 460 159 135	Expenditure	72 380	52 608	53 011
Opening cumulated surplus (deficit) 134 448 171 460 159 135	Total expenditures	72 380	52 608	53 011
Opening cumulated surplus (deficit) 134 448 171 460 159 135				
	Surplus (deficit) for fiscal year	(12 310)	4 183	12 325
Closing cumulated surplus (deficit) 122 139 175 643 171 460	Opening cumulated surplus (deficit)	134 448	171 460	159 135
	Closing cumulated surplus (deficit)	122 139	175 643	171 460

-

-

-

Investments

(1) This amount includes \$55 000K from the tobacco tax (\$52 000K in 2013).

EMPLOI ET SOLIDARITÉ SOCIALE

REPORT OF EACH SPECIAL FUND'S EXCESS EXPENDITURE AND INVESTMENTS OVER AMOUNTS APPROVED

	FORECAST	ACTUAL 2014	EXCESS
Expenditure			
Assistance Fund for Independent Community Action	23 256	23 019	-
Labour Market Development Fund	1 078 615	1 049 098	-
Goods and Services Fund	96 834	85 908	-
Information Technology Fund of the Ministère de l'Emploi et de la Solidarité sociale	17 993	15 787	-
Fonds québécois d'initiatives sociales	30 315	26 691	
	1 247 013	1 200 504	
Investments			
Assistance Fund for Independent Community Action	-	-	-
Labour Market Development Fund	-	-	-
Goods and Services Fund	7 318	2 805	-
Information Technology Fund of the Ministère de l'Emploi et de la Solidarité sociale	14 268	9 865	-
Fonds québécois d'initiatives sociales			
	21 586	12 670	

EMPLOI ET SOLIDARITÉ SOCIALE

ASSISTANCE FUND FOR INDEPENDENT COMMUNITY ACTION INFORMATION ON REVENUE, EXPENDITURE AND INVESTMENTS

Fiscal year ended March 31, 2014 (in thousands of dollars)

	FORECAST	ACTUAL 2014	ACTUAL 2013
Revenue			
Revenue - Portion financed by Departmental portfolio	3 690	3 722	5 772
Other revenues	19 000	19 215	18 782
Total revenue	22 690	22 937	24 554
Expenditure			
Expenditure	23 256	23 019	24 183
Total expenditures	23 256	23 019	24 183
Surplus (deficit) for fiscal year	(566)	(83)	371
Opening cumulated surplus (deficit)	1 680	2 278	1 907
	1 115	2 195	2 278

-

-

-

Investments

LABOUR MARKET DEVELOPMENT FUND INFORMATION ON REVENUE, EXPENDITURE AND INVESTMENTS

Fiscal year ended March 31, 2014 (in thousands of dollars)

(In thousands of dollars)			
	FORECAST	ACTUAL 2014	ACTUAL 2013
Revenue			
Revenue - Portion financed by Departmental portfolio	945 695	1 012 308	1 048 894
Other revenues	97 343	18 138 ⁽¹) 19 070
Total revenue	1 043 038	1 030 446	1 067 964
Expenditure			
Expenditure	1 078 615	1 049 098	1 059 950
Total expenditures	1 078 615	1 049 098	1 059 950
Surplus (deficit) for fiscal year	(35 577)	(18 652)	8 014
Opening cumulated surplus (deficit)	35 594	48 804	40 790
Closing cumulated surplus (deficit)	16	30 151	48 804

_

-

-

Investments

(1) This amount includes 1 173K from qualification permits (1 058K in 2013).

GOODS AND SERVICES FUND INFORMATION ON REVENUE, EXPENDITURE AND INVESTMENTS

Fiscal year ended March 31, 2014 (in thousands of dollars)

Investments

DRECAST 59 406 37 599 97 005	ACTUAL 2014 32 670 40 272	ACTUAL 2013 59 910 37 801
37 599	40 272	
37 599	40 272	
		37 801
97 005		
	72 943	97 711
96 834	85 908	93 103
96 834	85 908	93 103
171	(12 966)	4 608
30 236	30 236	25 628
30 407	17 270	30 236
_	96 834 171 30 236	96 834 85 908 171 (12 966) 30 236 30 236

Note : Created under the Act to optimize government action in delivering public services to citizens and businesses (Q.S., 2013, chapter 4), the Fund results from the merger of Services Québec and the Goods and Services Fund of the Ministère de l'Emploi et de la Solidarité sociale. The provisions of this Act have been in effect since April 1, 2013.

7 318

2 805

30 044

INFORMATION TECHNOLOGY FUND OF THE MINISTÈRE DE L'EMPLOI ET DE LA SOLIDARITÉ SOCIALE INFORMATION ON REVENUE, EXPENDITURE AND INVESTMENTS

	FORECAST	ACTUAL 2014	ACTUAL 2013
Revenue			
Revenue - Portion financed by Departmental portfolio	17 626	12 252	17 107
Other revenues	367	3 535	878
Total revenue	17 993	15 787	17 985
Expenditure			
Expenditure	17 993	15 787	17 985
Total expenditures	17 993	15 787	17 985_
Surplus (deficit) for fiscal year	-	-	-
Opening cumulated surplus (deficit)			
Closing cumulated surplus (deficit)			

Investments	14 268	9 865	9 989

EMPLOI ET SOLIDARITÉ SOCIALE

FONDS QUÉBÉCOIS D'INITIATIVES SOCIALES INFORMATION ON REVENUE, EXPENDITURE AND INVESTMENTS

Fiscal year ended March 31, 2014 (in thousands of dollars)

	FORECAST	ACTUAL 2014	ACTUAL 2013
Revenue			
Revenue - Portion financed by Departmental portfolio	25 893	18 893	25 907
Other revenues		745	148
Total revenue	25 893	19 637	26 055
Expenditure			
Expenditure	30 315	26 691	26 484
Total expenditures	30 315	26 691	26 484
Surplus (deficit) for fiscal year	(4 422)	(7 054)	(429)
Opening cumulated surplus (deficit)	7 089	8 090	8 519
Closing cumulated surplus (deficit)	2 667	1 037	8 090

-

-

-

Investments

ENSEIGNEMENT SUPÉRIEUR, RECHERCHE, SCIENCE ET TECHNOLOGIE

REPORT OF EACH SPECIAL FUND'S EXCESS EXPENDITURE AND INVESTMENTS OVER AMOUNTS APPROVED

	FORECAST	ACTUAL 2014	EXCESS
Expenditure			
University Excellence and Performance Fund	22 596	35 407	(12 811)
	22 596	35 407	(12 811)
Investments			
University Excellence and Performance Fund			
	-	-	-

ENSEIGNEMENT SUPÉRIEUR, RECHERCHE, SCIENCE ET TECHNOLOGIE

UNIVERSITY EXCELLENCE AND PERFORMANCE FUND INFORMATION ON REVENUE, EXPENDITURE AND INVESTMENTS

Fiscal year ended March 31, 2014 (in thousands of dollars)

25 000		
25 000		
	25 000	20 000
25 000	25 000	20 000
22 596	35 407	11 833
22 596	35 407	11 833
2 404	(10 407)	8 167
3 841	21 167	13 000
6 245	10 760	21 167
	22 596 22 596 2 404 3 841	22 596 35 407 22 596 35 407 2 404 (10 407) 3 841 21 167

-

-

-

Investments

FAMILLE

REPORT OF EACH SPECIAL FUND'S EXCESS EXPENDITURE AND INVESTMENTS OVER AMOUNTS APPROVED

	FORECAST	ACTUAL 2014	EXCESS
Expenditure			
Early Childhood Development Fund			
	-	-	-
Investments			
Early Childhood Development Fund			
	-	-	-

FAMILLE

EARLY CHILDHOOD DEVELOPMENT FUND INFORMATION ON REVENUE, EXPENDITURE AND INVESTMENTS

Fiscal year ended March 31, 2014 (in thousands of dollars)

(III thousands of dollars)			
	FORECAST	ACTUAL 2014	ACTUAL 2013
Revenue			
Revenue - Portion financed by Departmental portfolio	-	-	-
Other revenues	15 101	15 101 ⁽¹⁾	15 044
Total revenue	15 101	15 101	15 044
Expenditure			
Expenditure			10 000
Total expenditures			10 000
Surplus (deficit) for fiscal year	15 101	15 101	5 044
Opening cumulated surplus (deficit)	12 610	12 610	7 566
Closing cumulated surplus (deficit)	27 711	27 711	12 610

_

-

-

Investments

(1) This amount includes \$15 000K from the tobacco tax (\$15 000K in 2013).

REPORT OF EACH SPECIAL FUND'S EXCESS EXPENDITURE AND INVESTMENTS OVER AMOUNTS APPROVED

Fiscal year ended March 31, 2014

(in f	housand	s of	dollars)
-------	---------	------	---------	---

	FORECAST	ACTUAL 2014	EXCESS
Expenditure		(1)	
Financing Fund	1 723	1 670	-
Tourism Partnership Fund	132 285	137 245	(4 960)
Generations Fund	-	-	-
Fund of the Bureau de décision et de révision	1 951	1 749	-
Fonds du centre financier de Montréal	1 403	1 350	-
Economic Development Fund	330 049	345 719	(15 670)
Northern Development Fund	64 025	34 440	-
Tax Administration Fund	825 335	849 093	(23 758)
	1 356 770	1 371 267	(44 388)
Investments			
Financing Fund	-	-	-
Tourism Partnership Fund	1 100	1 936	(836)
Generations Fund	-	-	-
Fund of the Bureau de décision et de révision	67	16	-
Fonds du centre financier de Montréal	-	-	-
Economic Development Fund	-	-	-
Northern Development Fund	-	-	-
Tax Administration Fund	-		
	1 167	1 953	(836)

(1) These expenditures exclude those relate to debt service. Debt service estimates are not subject to Parliament's approval.

FINANCING FUND INFORMATION ON REVENUE, EXPENDITURE AND INVESTMENTS

Fiscal year ended March 31, 2014 (in thousands of dollars)

	FORECAST	ACTUAL 2014	ACTUAL 2013
Revenue			
Revenue - Portion financed by Departmental portfolio	-	-	-
Other revenues	1 159 539	1 166 383	1 048 616
Total revenue	1 159 539	1 166 383	1 048 616
Expenditure			
Expenditure	1 723	1 670	1 500
Debt service	1 134 272	1 126 851	1 018 922
Total expenditures	1 135 995	1 128 521	1 020 422
Surplus (deficit) for fiscal year	23 544	37 862	28 194
Opening cumulated surplus (deficit)	334 455	355 486	309 780
Closing cumulated surplus (deficit)	357 999	393 349	337 974

Investments

(1) In the context of restructuring fund activities, the opening cumulated surplus was increased by \$17 512K to reflect the transfer, in 2013-2014, of loans to Financement-Québec.

-

_

-

_

-

TOURISM PARTNERSHIP FUND INFORMATION ON REVENUE, EXPENDITURE AND INVESTMENTS

Fiscal year ended March 31, 2014 (in thousands of dollars)

	FORECAST	ACTUAL 2014	ACTUAL 2013
Revenue			
Revenue - Portion financed by Departmental portfolio	58 309	64 537	63 028
Other revenues	73 976	75 708 ⁽¹⁾	73 090
Total revenue	132 285	140 245	136 118
Expenditure			
Expenditure	132 285	137 245	142 114
Total expenditures	132 285	137 245	142 114
Surplus (deficit) for fiscal year	-	2 999	(5 996)
Opening cumulated surplus (deficit)		9 051	15 048
Closing cumulated surplus (deficit)		12 051	9 051

Investments	1 100	1 936	1 077

(1) This amount includes \$48 816K from the tax on lodging (\$46 355K in 2013) and \$22 500K from the Québec sales tax (\$22 500K in 2013).

GENERATIONS FUND INFORMATION ON REVENUE, EXPENDITURE AND INVESTMENTS

Fiscal year ended March 31, 2014 (in thousands of dollars)

	FORECAST	ACTUAL 2014	ACTUAL 2013
Revenue			
Revenue - Portion financed by Departmental portfolio	-	-	-
Other revenues	1 039 000	1 121 035	961 466
Total revenue	1 039 000	1 121 035	961 466
Expenditure			
Expenditure			_
Total expenditures		<u> </u>	
Surplus (deficit) for fiscal year	1 039 000	1 121 035	961 466
Opening cumulated surplus (deficit)	5 456 000	5 238 353	4 276 887
Repayment of borrowings coming due	(1 000 000)	(1 000 000)	-
Allocation of a portion of the cumulated surplus from the Territorial Information Fund		300 000	-
Closing cumulated surplus (deficit)	5 495 000	5 659 388	5 238 353

-

-

-

-

-

Investments

Investments

FUND OF THE BUREAU DE DÉCISION ET DE RÉVISION INFORMATION ON REVENUE, EXPENDITURE AND INVESTMENTS

Fiscal year ended March 31, 2014 (in thousands of dollars)

	FORECAST	ACTUAL 2014	ACTUAL 2013
Revenue			
Revenue - Portion financed by Departmental portfolio	-	-	-
Other revenues	1 568	1 555 ⁽¹⁾	1 497
Total revenue	1 568	1 555	1 497
Expenditure			
Expenditure	1 951	1 749	1 643
Total expenditures	1 951	1 749	1 643_
Surplus (deficit) for fiscal year	(383)	(194)	(146)
Opening cumulated surplus (deficit)	3 243	3 342	3 487
Closing cumulated surplus (deficit)	2 859	3 147	3 342

67

16

18

(1) This amount includes \$6K from rate setting of professional and other fees related to applications heard by the Bureau (\$8K in 2013).

FONDS DU CENTRE FINANCIER DE MONTRÉAL INFORMATION ON REVENUE, EXPENDITURE AND INVESTMENTS

Fiscal year ended March 31, 2014 (in thousands of dollars)

	FORECAST	ACTUAL 2014	ACTUAL 2013
Revenue			
Revenue - Portion financed by Departmental portfolio	338	310	338
Other revenues	832	817 (1)	1 070 ⁽¹⁾
Total revenue	1 169	1 126	1 408
Expenditure			
Expenditure	1 403	1 350	1 500
Total expenditures	1 403	1 350	1 500
Surplus (deficit) for fiscal year	(233)	(224)	(92)
Opening cumulated surplus (deficit)	3 663	3 675	3 767
Closing cumulated surplus (deficit)	3 430	3 451	3 675

_

_

-

Investments

(1) This amount comes from rate setting of examination fees for applications for certificates or attestations.

ECONOMIC DEVELOPMENT FUND INFORMATION ON REVENUE, EXPENDITURE AND INVESTMENTS

Fiscal year ended March 31, 2014 (in thousands of dollars)

(In thousands of dollars)			
	FORECAST	ACTUAL 2014	ACTUAL 2013
Revenue			
Revenue - Portion financed by Departmental portfolio	229 680	224 444	65 978
Other revenues	100 369	121 275	137 901
Total revenue	330 049	345 719	203 880
Expenditure			
Expenditure	330 049	345 719	203 880
Total expenditures	330 049	345 719	203 880
Surplus (deficit) for fiscal year	-	-	-
Opening cumulated surplus (deficit) linked to activities	82 984	82 984	82 984
Closing cumulated surplus (deficit) linked to activities	82 984	82 984	82 984
Cumulated revaluation gains (losses)		(46 952)	(30 395)
Closing cumulated surplus (deficit)	82 984	36 032	52 589

-

-

-

Investments

NORTHERN DEVELOPMENT FUND INFORMATION ON REVENUE, EXPENDITURE AND INVESTMENTS

Fiscal year ended March 31, 2014 (in thousands of dollars)

	FORECAST	ACTUAL 2014	ACTUAL 2013
Revenue			
Revenue - Portion financed by Departmental portfolio	-	-	-
Other revenues	69 000	57 053 (2)	55 555
Total revenue	69 000	57 053	55 555
Expenditure			
Expenditure	64 025	34 440	21 629
Total expenditures	64 025	34 440	21 629
Surplus (deficit) for fiscal year	4 975	22 613	33 926
Opening cumulated surplus (deficit)	32 451	62 926	29 000
Closing cumulated surplus (deficit)	37 426	85 539	62 926

Investments

(1) The preliminary information published in 2012-2013 has been modified to reflect the Fund's final information for fiscal 2012-2013.

(2) This amount includes \$29 742K from personal income taxes (\$27 298K in 2013) and \$16 293K from corporate income taxes (\$17 702K in 2013).

_

_

_

Investments

TAX ADMINISTRATION FUND INFORMATION ON REVENUE, EXPENDITURE AND INVESTMENTS

Fiscal year ended March 31, 2014 (in thousands of dollars)

(In thousands of dollars)			
	FORECAST	ACTUAL 2014	ACTUAL 2013
Revenue			
Revenue - Portion financed by Departmental portfolio	-	-	-
Other revenues	825 335	849 093 (1)	765 857
Total revenue	825 335	849 093	765 857
Expenditure			
Expenditure	825 335	849 093	765 857
Total expenditures	825 335	849 093	765 857
Surplus (deficit) for fiscal year	-	-	-
Opening cumulated surplus (deficit)			
Closing cumulated surplus (deficit)			

(1) This amount includes \$679 274K from personal income taxes (\$612 686K in 2013) and \$169 819K from corporate income taxes (\$153 171K in 2013).

_

_

_

REPORT OF EACH SPECIAL FUND'S EXCESS EXPENDITURE AND INVESTMENTS OVER AMOUNTS APPROVED

	FORECAST	ACTUAL 2014	EXCESS
Expenditure			
Access to Justice Fund	10 154	9 103	-
Fonds d'aide aux victimes d'actes criminels	22 218	20 024	-
Register Fund of the Ministère de la Justice	21 861	17 799	-
Fund of the Administrative Tribunal of Québec	33 239	34 060	(820)
	87 472	80 985	(820)
Investments			
Access to Justice Fund	-	-	-
Fonds d'aide aux victimes d'actes criminels	75	6	-
Register Fund of the Ministère de la Justice	4 643	1 266	-
Fund of the Administrative Tribunal of Québec	1 166	1 084	
	5 884	2 356	-

ACCESS TO JUSTICE FUND INFORMATION ON REVENUE, EXPENDITURE AND INVESTMENTS

	FORECAST	ACTUAL 2014	ACTUAL 2013
Revenue			
Revenue - Portion financed by Departmental portfolio	2 728	2 580	2 928
Other revenues	9 440	9 826	2 845
Total revenue	12 168	12 407	5 773
Expenditure			
Expenditure	10 154	9 103	5 987
Total expenditures	10 154	9 103	5 987
Surplus (deficit) for fiscal year	2 015	3 304	(214)
Opening cumulated surplus (deficit)	(679)	(214)	
Closing cumulated surplus (deficit)	1 335	3 090	(214)

Investments	-	-	3

FONDS D'AIDE AUX VICTIMES D'ACTES CRIMINELS INFORMATION ON REVENUE, EXPENDITURE AND INVESTMENTS

	FORECAST	ACTUAL 2014	ACTUAL 2013
Revenue			
Revenue - Portion financed by Departmental portfolio	10	10 290	9 046
Other revenues	12 585	4 249	3 815
Total revenue	12 595	14 538	12 861
Expenditure			
Expenditure	22 218	20 024	19 927
Total expenditures	22 218	20 024	19 927
Surplus (deficit) for fiscal year	(9 623)	(5 485)	(7 066)
Opening cumulated surplus (deficit)	27 710	27 812	34 878
Closing cumulated surplus (deficit)	18 087	22 326	27 812

Investments	75	6	44

REGISTER FUND OF THE MINISTÈRE DE LA JUSTICE INFORMATION ON REVENUE, EXPENDITURE AND INVESTMENTS

		ACTUAL	ACTUAL
	FORECAST	2014	2013
Revenue			
Revenue - Portion financed by Departmental portfolio	-	-	-
Other revenues	28 600	32 481	30 254
Total revenue	28 600	32 481	30 254
Expenditure			
Expenditure	21 861	17 799	18 657
Total expenditures	21 861	17 799	18 657
Surplus (deficit) for fiscal year	6 739	14 682	11 598
Opening cumulated surplus (deficit)	79 422	82 841	71 244
Closing cumulated surplus (deficit)	86 161	97 524	82 841

Investments	4 643	1 266	515

FUND OF THE ADMINISTRATIVE TRIBUNAL OF QUÉBEC INFORMATION ON REVENUE, EXPENDITURE AND INVESTMENTS

		ACTUAL	
	FORECAST	2014	ACTUAL 2013
Revenue			
Revenue - Portion financed by Departmental portfolio	11 633	12 632	11 930
Other revenues	19 756	22 934	20 152
Total revenue	31 389	35 565	32 082
Expenditure			
Expenditure	33 239	34 060	32 902
Total expenditures	33 239	34 060	32 902
Surplus (deficit) for fiscal year	(1 850)	1 506	(820)
Opening cumulated surplus (deficit)	1 853	8 776	9 596
Closing cumulated surplus (deficit)	3	10 282	8 776

Investments	1 166	1 084	743

RESSOURCES NATURELLES

REPORT OF EACH SPECIAL FUND'S EXCESS EXPENDITURE AND INVESTMENTS OVER AMOUNTS APPROVED

	FORECAST	ACTUAL 2014	EXCESS
Expenditure			
Natural Resources Fund	585 411	540 034	-
Territorial Information Fund	119 161	108 912	
	704 571	648 946	
Investments			
Natural Resources Fund	18 497	6 638	-
Territorial Information Fund	49 336	53 543	(4 207)
	67 833	60 180	(4 207)

RESSOURCES NATURELLES

NATURAL RESOURCES FUND INFORMATION ON REVENUE, EXPENDITURE AND INVESTMENTS

Fiscal year ended March 31, 2014 (in thousands of dollars)

Investments

		ACTUAL	ACTUAL
	FORECAST	2014	2013
Revenue			
Revenue - Portion financed by Departmental portfolio	182 905	211 369	257 077
Other revenues	368 415	329 096 (1)	185 762
Total revenue	551 320	540 465	442 839
Expenditure			
Expenditure	585 411	540 034	427 468
Total expenditures	585 411	540 034	427 468
Surplus (deficit) for fiscal year	(34 091)	432	15 371
Opening cumulated surplus (deficit)	26 400	74 846	59 475
Closing cumulated surplus (deficit)	(7 691)	75 278	74 846

(1) This amount includes \$220 000K from forest resources permits (\$41 000K in 2013), \$20 000K from mining resources duties (\$20 000K in 2013) and \$1 190K from hydrocarbon fees and permits (\$0 in 2013).

18 497

6 638

8 160

TERRITORIAL INFORMATION FUND INFORMATION ON REVENUE, EXPENDITURE AND INVESTMENTS

(In thousands of dollars)			
	FORECAST	ACTUAL 2014	ACTUAL 2013
Revenue			
Revenue - Portion financed by Departmental portfolio	-	-	-
Other revenues	145 283	160 623	144 502
Total revenue	145 283	160 623	144 502
Expenditure			
Expenditure	119 161	108 912	101 019
Total expenditures	119 161	108 912	101 019
Surplus (deficit) for fiscal year	26 122	51 711	43 483
Opening cumulated surplus (deficit)	366 240	672 884	629 401
Allocation of a portion of the cumulated surplus to the Generations Fund		(300 000)	
Closing cumulated surplus (deficit)	392 362	424 595	672 884

Investments	49 336	53 543	37 968

REPORT OF EACH SPECIAL FUND'S EXCESS EXPENDITURE AND INVESTMENTS OVER AMOUNTS APPROVED

Fiscal year ended March 31, 2014

(in thousand	s of do	ollars)	
--------------	---------	---------	--

	FORECAST	ACTUAL 2014	EXCESS
Expenditure			
Fund to Finance Health and Social Services Institutions	1 449 000	1 513 373	(64 373)
Caregiver Support Fund	14 880	-	-
Health and Social Services Information Resources Fund	54 870	48 403	-
Fund for the Promotion of a Healthy Lifestyle	20 000	10 000	
	1 538 750	1 571 775	(64 373)
Investments			
Fund to Finance Health and Social Services Institutions	-	-	-
Caregiver Support Fund	-	-	-
Health and Social Services Information Resources Fund	2 550	409	-
Fund for the Promotion of a Healthy Lifestyle			
	2 550	409	

FUND TO FINANCE HEALTH AND SOCIAL SERVICES INSTITUTIONS INFORMATION ON REVENUE, EXPENDITURE AND INVESTMENTS

Fiscal year ended March 31, 2014 (in thousands of dollars)

(in thousands of dollars)			
	FORECAST	ACTUAL 2014	ACTUAL 2013
Revenue			
Revenue - Portion financed by Departmental portfolio	-	-	-
Other revenues	1 449 000	1 386 944 ⁽¹⁾	1 002 107
Total revenue	1 449 000	1 386 944	1 002 107
Expenditure			
Expenditure	1 449 000	1 513 373	998 044
Total expenditures	1 449 000	1 513 373	998 044
Surplus (deficit) for fiscal year	-	(126 429)	4 063
Opening cumulated surplus (deficit)	293_	4 356	293
Closing cumulated surplus (deficit)	293	(122 073)	4 356

Investments

(1) This amount includes \$305 000K from personal income taxes (\$74 000K in 2013) and \$645 000K from the health contribution (\$928 100K in 2013).

_

_

_

CAREGIVER SUPPORT FUND INFORMATION ON REVENUE, EXPENDITURE AND INVESTMENTS

Fiscal year ended March 31, 2014 (in thousands of dollars)

	FORECAST	ACTUAL 2014	ACTUAL 2013
Revenue			
Revenue - Portion financed by Departmental portfolio	-	-	-
Other revenues	15 044	15 096 (1)	15 045
Total revenue	15 044	15 096	15 045
Expenditure			
Expenditure	14 880		11 160
Total expenditures	14 880		11 160
Surplus (deficit) for fiscal year	164	15 096	3 885
Opening cumulated surplus (deficit)	8 071	11 793	7 908
Closing cumulated surplus (deficit)	8 235	26 889	11 793

_

-

-

Investments

(1) This amount includes \$15 000K from the tobacco tax (\$15 000K in 2013).

HEALTH AND SOCIAL SERVICES INFORMATION RESOURCES FUND INFORMATION ON REVENUE, EXPENDITURE AND INVESTMENTS

Fiscal year ended March 31, 2014 (in thousands of dollars)

(in thousands of dollars)			
	FORECAST	ACTUAL 2014	ACTUAL (1) 2013
Revenue			
Revenue - Portion financed by Departmental portfolio	24 691	15 802	-
Other revenues	30 179	32 629	10 950
Total revenue	54 870	48 431	10 950
Expenditure			
Expenditure	54 870	48 403	11 176
Total expenditures	54 870	48 403	11 176
Surplus (deficit) for fiscal year	-	29	(226)
Opening cumulated surplus (deficit)	6 195	7 033	7 259
Adjustment for previous years			
Revenue	-	1 506	1 506
Expenditure			
Total adjustments for previous years		1 506	1 506
Adjusted opening cumulated surplus (deficit)	6 195	8 539	8 764
Closing cumulated surplus (deficit)	6 195	8 567	8 539

Investments	2 550	409	208

(1) The data for fiscal 2013 have been restated to reflect the adjustment for previous years established in 2014.

FUND FOR THE PROMOTION OF A HEALTHY LIFESTYLE INFORMATION ON REVENUE, EXPENDITURE AND INVESTMENTS

Fiscal year ended March 31, 2014 (in thousands of dollars)

(in thousands of dollars)			
	FORECAST	ACTUAL 2014	ACTUAL 2013
Revenue			
Revenue - Portion financed by Departmental portfolio	-	-	-
Other revenues	20 000	20 013 (1)	20 002
Total revenue	20 000	20 013	20 002
Expenditure			
Expenditure	20 000	10 000	20 000
Total expenditures	20 000	10 000	20 000
Surplus (deficit) for fiscal year	-	10 013	2
Opening cumulated surplus (deficit)	16	16	14
Closing cumulated surplus (deficit)	16	10 029	16

_

-

-

Investments

(1) This amount includes \$20 000K from the tobacco tax (\$20 000K in 2013).

SÉCURITÉ PUBLIQUE

REPORT OF EACH SPECIAL FUND'S EXCESS EXPENDITURE AND INVESTMENTS OVER AMOUNTS APPROVED

	FORECAST	ACTUAL 2014	EXCESS
Expenditure			
Police Services Fund	565 324	572 024	(6 700)
	565 324	572 024	(6 700)
Investments			
Police Services Fund	21 266	15 349	
	21 266	15 349	

SÉCURITÉ PUBLIQUE

POLICE SERVICES FUND INFORMATION ON REVENUE, EXPENDITURE AND INVESTMENTS

(in thousands of dollars)			
	FORECAST	ACTUAL 2014	ACTUAL 2013
Revenue			
Revenue - Portion financed by Departmental portfolio	269 973	275 413	272 936
Other revenues	295 351	296 611	287 268
Total revenue	565 324	572 024	560 204
Expenditure			
Expenditure	565 324	572 024	560 204
Total expenditures	565 324	572 024	560 204
Surplus (deficit) for fiscal year	-	-	-
Opening cumulated surplus (deficit)			
Closing cumulated surplus (deficit)			

Investments	21 266	15 349	16 251

REPORT OF EACH SPECIAL FUND'S EXCESS EXPENDITURE AND INVESTMENTS OVER AMOUNTS APPROVED

	FORECAST	ACTUAL 2014	EXCESS
Expenditure			
Rolling Stock Management Fund	112 156	112 714	(559)
Highway Safety Fund	25 176	7 388	-
Land Transportation Network Fund	3 140 767	2 999 929	
	3 278 099	3 120 031	(559)
Investments			
Rolling Stock Management Fund	36 331	41 055	(4 724)
Highway Safety Fund	5 713	214	-
Land Transportation Network Fund	2 783 082	2 117 635	
	2 825 125	2 158 904	(4 724)

ROLLING STOCK MANAGEMENT FUND INFORMATION ON REVENUE, EXPENDITURE AND INVESTMENTS

	FORECAST	ACTUAL 2014	ACTUAL 2013
Revenue			
Revenue - Portion financed by Departmental portfolio	-	-	312
Other revenues	112 156	113 276	109 179
Total revenue	112 156	113 276	109 491
Expenditure			
Expenditure	112 156	112 714	108 257
Total expenditures	112 156	112 714	108 257
Surplus (deficit) for fiscal year	-	562	1 235
Opening cumulated surplus (deficit)	6 605	7 839	6 605
Closing cumulated surplus (deficit)	6 605	8 401	7 839

Investments	36 331	41 055	43 324

HIGHWAY SAFETY FUND INFORMATION ON REVENUE, EXPENDITURE AND INVESTMENTS

	FORECAST	ACTUAL 2014	ACTUAL 2013
Revenue			
Revenue - Portion financed by Departmental portfolio	-	-	-
Other revenues	22 465	15 405	10 260
Total revenue	22 465	15 405	10 260
Expenditure			
Expenditure	25 176	7 388	6 390
Total expenditures	25 176	7 388	6 390
Surplus (deficit) for fiscal year	(2 711)	8 017	3 870
Opening cumulated surplus (deficit)	5 855	10 891	7 021
Closing cumulated surplus (deficit)	3 144	18 908	10 891

Investments	5 713	214	4

LAND TRANSPORTATION NETWORK FUND INFORMATION ON REVENUE, EXPENDITURE AND INVESTMENTS

Fiscal year ended March 31, 2014 (in thousands of dollars)

	ACTUAL	ACTUAL
FORECAST	2014	2013
6 920	3 147	437
3 453 272	3 312 685 ⁽¹⁾	3 108 782
3 460 191	3 315 832	3 109 219
3 140 767	2 999 929	2 604 694
3 140 767	2 999 929	2 604 694
319 424	315 903	504 525
1 493 521	1 773 323	1 268 798
1 812 945	2 089 226	1 773 323
	6 920 <u>3 453 272</u> 3 460 191 <u>3 140 767</u> 3 140 767 <u>3 140 767</u> <u>3 19 424</u> <u>1 493 521</u>	FORECAST 2014 6 920 3 147 3 453 272 3 312 685 3 460 191 3 315 832 3 140 767 2 999 929 3 140 767 2 999 929 3 140 767 2 999 929 3 19 424 315 903 1 493 521 1 773 323

Investments	2 783 082	2 117 635	3 191 387

(1) This amount includes \$2 192 932K from the fuel tax (\$2 030 600K in 2013) and \$940 103K from duties and permits related to motor vehicles (\$914 459K in 2013).

TRAVAIL

REPORT OF EACH SPECIAL FUND'S EXCESS EXPENDITURE AND INVESTMENTS OVER AMOUNTS APPROVED

	FORECAST	ACTUAL 2014	EXCESS
Expenditure			
Fund of the Commission des lésions professionnelles	62 046	63 174	(1 128)
Fund of the Commission des relations du travail			
Current year	18 982	18 059	
Adjustment for previous years		157	
	18 982	18 216	-
	81 028	81 390	(1 128)
Investments			
Fund of the Commission des lésions professionnelles	1 090	1 455	(365)
Fund of the Commission des relations du travail	700	526	
	1 790	1 981	(365)

TRAVAIL

FUND OF THE COMMISSION DES LÉSIONS PROFESSIONNELLES INFORMATION ON REVENUE, EXPENDITURE AND INVESTMENTS

(III thousands of dollars)			
	FORECAST	ACTUAL 2014	ACTUAL 2013
Revenue			
Revenue - Portion financed by Departmental portfolio	-	-	-
Other revenues	62 035	62 047	60 942
Total revenue	62 035	62 047	60 942
Expenditure			
Expenditure	62 046	63 174	59 157
Total expenditures	62 046	63 174	59 157
Surplus (deficit) for fiscal year	(11)	(1 127)	1 785
Opening cumulated surplus (deficit)	2 870	2 506	721
Closing cumulated surplus (deficit)	2 859	1 379	2 506

Investments	1 090	1 455	1 738

TRAVAIL

FUND OF THE COMMISSION DES RELATIONS DU TRAVAIL INFORMATION ON REVENUE, EXPENDITURE AND INVESTMENTS

Fiscal year ended March 31, 2014 (in thousands of dollars)

(in thousands of dollars)			
	FORECAST	ACTUAL 2014	ACTUAL (1) 2013
Revenue			
Revenue - Portion financed by Departmental portfolio	7 181	6 813	7 253
Other revenues	8 226	9 574	8 303
Total revenue	15 406	16 387	15 556
Expenditure			
Expenditure	18 982	18 059	16 048
Total expenditures	18 982	18 059	16 048
Surplus (deficit) for fiscal year	(3 576)	(1 672)	(492)
Opening cumulated surplus (deficit)	4 380	5 434	5 923
Adjustment for previous years			
Revenue	-	-	-
Expenditure		(157)	(153)
Total adjustments for previous years		(157)	(153)
Adjusted opening cumulated surplus (deficit)	4 380	5 278	5 770
Closing cumulated surplus (deficit)	804	3 605	5 278

Investments	700	526	156

(1) The data for fiscal 2013 have been restated to reflect the adjustment for previous years established in 2014.

3. SPECIAL FUNDS SUMMARY FINANCIAL STATEMENTS

Special funds	Revenue	Expenditure =
AFFAIRES MUNICIPALES, RÉGIONS ET OCCUPATION DU TERRITOIRE		
1 Regional Development Fund	44 055	44 055
CONSEIL DU TRÉSOR ET ADMINISTRATION GOUVERNEMENTALE		
2 Natural Disaster Assistance Fund	580	580
		(a a==
3 Québec Cultural Heritage Fund	15 713	12 657
DÉVELOPPEMENT DURABLE, ENVIRONNEMENT, FAUNE ET PARCS		
4 Green Fund	356 973	344 283
ÉDUCATION, LOISIR ET SPORT	56 790	52 608
5 Sports and Physical Activity Development Fund	56790	52 608
EMPLOI ET SOLIDARITÉ SOCIALE		
6 Assistance Fund for Independent Community Action	22 937	23 019
7 Labour Market Development Fund	1 030 446	1 049 098
8 Goods and Services Fund	72 943	85 908
9 Information Technology Fund of the Ministère de l'Emploi et de la Solidarité sociale	15 787	15 787
10 Fonds québécois d'initiatives sociales	19 637	26 691
ENSEIGNEMENT SUPÉRIEUR, RECHERCHE, SCIENCE ET TECHNOLOGIE		
11 University Excellence and Performance Fund	25 000	35 407
FAMILLE		
12 Early Childhood Development Fund	15 101	
	4 400 000	4 400 504
13 Financing Fund	1 166 383 140 245	1 128 521 137 245
14 Tourism Partnership Fund 15 Generations Fund	140 245	137 245
16 Fund of the Bureau de décision et de révision	1 121 035	1 749
17 Fonds du centre financier de Montréal	1 126	1 350
18 Economic Development Fund	345 719	345 719
19 Northern Development Fund	57 053	34 440
20 Tax Administration Fund	849 093	849 093
	0+0 000	040 000
JUSTICE		
21 Access to Justice Fund	12 407	9 103
22 Fonds d'aide aux victimes d'actes criminels	14 538	20 024
23 Register Fund of the Ministère de la Justice	32 481	17 799
24 Fund of the Administrative Tribunal of Québec	35 565	34 060

	Liabilities			Assets	
		Financing Fund borrowings and			
Fund		general fund		Advances to the	Excess of revenue
balance	Other liabilities =	advances	Other assets	general fund +	over expenditure
	00 770		10.000	00 770	
	36 770		10 000	26 770	
	121	79 006	79 127		
24 336	597		23 927	1 006	3 056
511 293	251 213		744 494	18 011	12 689
175 643	869		61 802	114 709	4 183
2 195	481		33	2 644	(83)
30 151	72 754		69 501	33 405	(18 652)
17 270	29 270	14 210	40 167	20 584	(12 966)
	1 776	52 000	50 831	2 945	
1 037	201		71	1 166	(7 054)
10 760	23 486			34 246	(10 407)
27 711			32	27 679	15 101
393 349	365 590	35 278 878	36 037 817		37 862
12 051	23 620	1 667	22 655	14 683	2 999
5 659 388	20 020	1 001	5 659 388	14 000	1 121 035
3 147	578		3 725		(194)
3 451	578		5725	3 451	
36 032	637 961	2 120 106	2 813 189	5 451	(224)
36 032 85 539	6 405	2 139 196 77 035	57 508	111 472	22 613
00 009	6 405	12 613	12 613	111472	22 013
3 090	2 752	2 400	5 104	3 139	3 304
22 326	863		10 343	12 846	(5 485)
97 524	3 369		2 532	98 361	14 682
10 282	6 601		16 883		1 506

Fiscal year ended March 31, 2014 (in thousands of dollars)

special funds	Revenue	Expenditure =
RESSOURCES NATURELLES		
latural Resources Fund	540 465	540 034
erritorial Information Fund	160 623	108 912
SANTÉ ET SERVICES SOCIAUX		
und to Finance Health and Social Services Institutions	1 386 944	1 513 373
Caregiver Support Fund	15 096	
lealth and Social Services Information Resources Fund	48 431	48 403
und for the Promotion of a Healthy Lifestyle	20 013	10 000
ÉCURITÉ PUBLIQUE		
Police Services Fund	572 024	572 024
RANSPORTS		
Rolling Stock Management Fund	113 276	112 714
	15 405	7 388
and Transportation Network Fund	3 315 832	2 999 929
RAVAIL		
und of the Commission des lésions professionnelles	62 047	63 174
und of the Commission des relations du travail	16 387	18 059
otal special funds	11 719 706	10 263 206
eporting sector, presented in Section 1: Analysis of the Consolidated Financial		
Elimination of operations and intergovernmental balances between special funds	(841 257)	(841 257)
Generations Fund (presented separately in Information by reporting sector)	(1 121 035)	
Harmonization of the accounting policies of certain special funds with those adopted by the Conseil du trésor		19 213
Adjustments related to the differential between the final results as at March 31, 2013 and those available when the Public Accounts 2012-2013 were closed		17 874
Information by reporting sector - special funds	9 757 415	9 459 036
	Generations Fund (presented separately in Information by reporting sector) Harmonization of the accounting policies of certain special funds with those adopted by the Conseil du trésor Adjustments related to the differential between the final results as at March 31, 2013 and those available when the Public Accounts 2012-2013 were closed	Ressources Naturelles Valuation 540 465 Valuation 540 465 Valuation 160 623 SANTÉ ET SERVICES SOCIAUX 15096 Valuation 15096 Valuation 160 623 SANTÉ ET SERVICES SOCIAUX 15096 Valuation 15096 Valuation 160 623 SANTÉ ET SERVICES SOCIAUX 15096 Valuation 160 623 SANTÉ ET SERVICES SOCIAUX 15096 Valuation 160 623 SANTÉ ET SERVICES SOCIAUX 15096 Valuation 160 623 Securité PUBLIQUE 20 013 Valuation 113 276 Valuation 113 276 Valuation 15 405 And Transportation Network Fund 3 315 832 TRAVAIL 117 19706 Reconciliation of the special funds' financial statements with Appendix 2: Information by eporting sector, presented in Section 1: Analysis of the Consolidated Financial statements vith Ap

These amounts include advances from the General Fund linked to transfers of net assets when the special fund was created:

 Advance of \$18 216K to the Natural Resources Fund;
 Advance of \$448K to Territorial Information Fund;
 Advance of \$9 382K to the Police Services Fund.
 These advances are not among the forecasts announced in the 2013-2014 Expenditure Budget.

(2) This amount includes \$444 424K advance to the General Fund. The presentation reflects the Fund's financial statements, which present this advance as a decrease in liabilities.

		Liabilities				Assets	
	= Fund	Other liabilities		Financing Fund borrowings and general fund advances	Other assets	Advances to the general fund +	Excess of revenue over expenditure
}	75 278	83 966	(1)	18 216	122 886	54 574	432
,	424 595	34 315	(1)	448	455 600	3 758	51 711
)	(122 073)	267 888			68 753	77 062	(126 429)
,	26 889				31	26 858	15 096
,	8 567	25 057			18 727	14 898	29
)	10 029				9	10 020	10 013
		35 259	(1)	100 463	135 721		
l	8 401	15 895		196 014	220 508	(198)	562
3	18 908	1 529		3 836	9 601	14 672	8 017
3	2 089 226	4 817 705	(2)	16 558 450	23 465 381		315 903
)	1 379	24 999			22 671	3 706	(1 127)
;	3 605	7 249			2 000	8 855	(1 672)
,	9 671 380	6 779 140		54 534 432	70 243 629	741 323	1 456 500

(1 121 035) (19 213) (17 874)

298 379

THE 2013-2014 PUBLIC ACCOUNTS PRESENT THE FINANCIAL POSITION OF THE GOUVERNEMENT DU QUÉBEC AND ITS OPERATIONS.

VOLUME 2

This volume presents financial information on the Consolidated Revenue Fund, which comprises a general fund and special funds. This volume is divided into two parts. The first part presents the revenues of Government departments and Government budget-funded bodies, their authorized appropriations and the expenditure and other costs charged against each of these appropriations and, finally, the financial operations of the specified purpose accounts they administer. The second part presents the revenues of the special funds, their approved/actual expenditures and their approved/actual investments.

